

INVITATION FOR NEGOTIATED PROCUREMENT – TWO FAILED BIDDINGS

Completion of Three (3) Storey DSWD-CAR RSCC Building

In view of the two (2) failed Public Biddings and in accordance with Section 53.1 of the revised Implementing Rules and Regulations of the Republic Act 9184, otherwise known as the "Government Procurement Reform Act", the **Department of Social Welfare and Development - Cordillera Administrative Region (DSWD-CAR),** through its **Bids and Awards Committee (BAC)** now invites PhilGEPS registered and interested suppliers to participate in the negotiation for the procurement of the project, **Completion of Three (3) Storey DSWD-CAR RSCC Building (NP-DSWD-CAR-2022-08).**

The Approved Budget for the Contract (ABC) is Twenty-Nine Million Two Hundred Fifty-Seven Thousand Seven Hundred Twenty-Two Pesos (Php29,257,722.00).

Completion of the Works is required within **Two Hundred Forty** (240) Calendar Days upon receipt of Notice to Proceed. Bidders should have completed a contract similar to the Project within five (5) years upon submission and receipt of bids. For this purpose, contracts similar to the Project refer to contracts which have the same major categories of work, which shall be:

• Construction or Improvement of at least 3-Storey Buildings

Bidders must inspect the construction site located at **Puguis**, **La Trinidad**, **Benguet**. A **Certificate of Site Inspection** shall be issued to the interested bidders as form part of the technical documents.

The Procuring Entity has prescribed that:

- Subcontracting is allowed. The portions of project and the maximum percentage allowed to be subcontracted as follows, which shall not exceed fifty percent (50%) of the contracted Works:
 - ✓ Installation of all **MEPF** (*Mechanical-Electrical-Plumbing-Fire Protection*) and **FDAS** (*Fire Detection and Alarm System*) **WORKS**, specifically:
 - 1. Design, Installation, Testing and Commissioning of Hydraulic Elevator System
 - 2. Design, Installation, Testing and Commissioning of Fire Detection and Alarm System
 - 3. Design, Installation, Testing and Commissioning of Fire Sprinkler System
 - 4. Design, Installation, Testing and Commissioning of Generator Set/Back-up Power System

A valid **PCAB License** is required, and in case of joint ventures, a valid special PCAB License, and registration for the type and cost of the contract for this Project. **PCAB license should be at least "small b" as to size range and/or at least C or D as to license category.**

The key personnel must meet the required minimum years of experience set below:

Personnel	General Experience	Relevant Experience
Project Manager	at least 5 years in project management practice	at least 5 years experience in architecture practice and in building construction of at least 3-storey in height
Resident Architect	at least 3 years experience in architectural design and site planning practice	at least 3 years in specializing architectural interiors, fit-outs and exterior construction.

Resident Civil Engineer	at least 3 years experience in civil engineering practice	at least 3 years in project supervision of vertical structures of at least 3-storey in height
Electrical Engineer	at least 3 years experience in electrical works in construction supervision	at least 3 years experience in electrical works in building construction of at least 3-storey in height
Electronics Communications Engineer	at least 3 years experience in electronics communications engineering practice	at least 3 years experience in FDAS and intercommunication design and construction
Mechanical Engineer	at least 3 years experience in mechanical engineering practice	at least 3 years experience in conveying systems and fire protection system works.
Sanitary Engineer or Registered Master Plumber	at least 3 years experience	at least 3 years relevant experience
Safety Officer	at least 3 years experience in safety management	at least 3 years experience as Safety Officer III in building construction
Project Foreman	at least 2 years experience in building construction	at least 2 years experience in building construction of at least 3-storey in height
Welder	at least 2 years experience in welding and hot works	at least 2 years experience in welding/hot works & must be TESDA Accredited – NC II

Note: key personnel should be equipped with the appropriate license/s and/or documents.

The minimum major equipment requirements are the following:

Equipment	Capacity	Number of Units
Mini Dump Truck	at least 2 cubic meters	at least one (1)
Speed Cutter	14 inches	at least one (1)
Welding Machine	300 amps	at least three (3)
Heavy Duty Chain Block	5 Tonner	at least two (2)
Acetylene & Oxygen Tank		at least two (2)
Portable Welding Machine		at least one (1)
Power Trowel		at least two (2)

For more details of this project, please refer to the following:

- Bill of Quantities
- General Specifications
- Plans/Drawings
- Material Specifications

1. The schedule of procurement activities:

Activities	Date and Time
Availability of the Invitation for NP-Two Failed Biddings	08 December 2022 to 15 December 2022
Negotiation Conference at DSWD premises and through video conferencing or Google Meet with meeting ID/Link as https://meet.google.com/uub-qmhs-rsr	12 December 2022, 1:00 PM
Issuance of Amendments / Clarifications / Addendum, if any	12 December 2022
Deadline for Submission of Bids	15 December 2022, 12:00NN
Opening of Bids and DSWD premises and through Google Meet with meeting ID/Link https://meet.google.com/vzd-vvvm-dci	15 December 2022, 1:30PM

- Cost of Bidding Documents: No fees will be collected
- 2. The **Department of Social Welfare and Development Cordillera Administrative Region** (**DSWD-CAR**) reserves the right to reject any and all bids, declare a failure of bidding, or not award the contract at any time prior to contract award in accordance with Section 41 of RA 9184 and its IRR, without thereby incurring any liability to the affected bidder or bidders.
- 3. For further information, please refer to the following:

DSWD-CAR Bids and Awards Committee c/o THE BAC SECRETARIAT

DSWD-CAR, 40 North Drive, Baguio City

E-Mail: bacsec.car@dswd.gov.ph Tel. No. (074) 661-0430 local 25025

Mobile Numbers: Globe: 0915-151-9259 and Smart: 0963-610-9340

-SGD-ENGR. ENRIQUE H. GASCON JR. Chairperson, Bids and Awards Committee

OTHER TERMS AND CONDITIONS

CONTRACTOR'S QUALIFICATIONS

Contractor shall be competent and experienced in the field of Construction with a minimum of five (5) years' experience.

Contractor's Working Hours

- a. All normal work for this contract shall be performed during normal daylight hours. Any exceptions will require the written approval of the assigned Officer/BGMS Project Engineer
- b. If work is required overnight, the Contractor will be requires to furnish safe, proper and sufficient lighting arrangement if necessary.

Contractor's Responsibilities

- a. Contractor shall submit own construction schedule within ten(10) working days upon receipt of notice to proceed;
- b. Contractor/Service provider shall assign project foreman from the start until completion stage
- c. Contractor/Service provider shall coordinate with BGMS all the execution of works;
- d. Contractor/Service provider shall provide warning signages, project log book;
- e. Contractor/Service provider shall submit Statement of works accomplished and progress photos as requirement of the billing request;
- f. All assigned key personnel shall be physically present at the site throughout the entire duration of the project or working hours

Other Requirements

- a. All dimensions/level etc. indicated in the drawing plans are to be verified on the site;
- b. All materials is subjected for approval of the End user/ BGMS Project Engineer;
- c. Any discrepancies, either between written dimensions and site dimensions shall be brought to BGMS office before executing the works.
- d. A **site inspection** shall be required to determine the location and extent of works for the project. A Certificate of Site Inspection issued by the procuring entity shall be submitted as part of the bidding documents

The Eligibility and Technical Documents will be composed of the following:

- i. Valid PhilGEPS Registration Certificate (Platinum Membership), **ALL** pages in accordance with Section 8.5.2 of the IRR;
- ii. The statement of all ongoing government and private contracts, including the contracts awarded but not yet started, if any, whether similar or not similar in nature and complexity to the contract to be bid (Annex A);
- iii. Statement of the bidder's Single Largest Completed Contract (SLCC) similar to the contract to be bid, except under conditions provided under the rules (**Annex B**);
- iv. Original copy of Bid Security. If in the form of a Surety Bond, submit also a certification issued by the Insurance Commission or Original copy of Notarized Bid Securing Declaration (Annex C)
- v. Original duly signed Omnibus Sworn Statement (OSS), (**Annex D**) and if applicable, Original Notarized Secretary's Certificate in case of a corporation, partnership, or cooperative; or Original Special Power of Attorney of all members of the joint venture giving full power and authority to its officer to sign the OSS and do acts to represent the Bidder.
- vi. Net Financial Contracting Capacity (NFCC), (Annex E);
- vii. Joint Venture Agreement, if applicable;
- viii. Project Requirements, which shall include the following:
 - a. Organizational chart for the contract to be bid; (Annex F)
 - b. List of contractor's key personnel (e.g., Project Manager, Project Engineers, Materials Engineers, and Foremen), to be assigned to the contract to be bid, with their complete qualification and experience data; (Annex G)
 - c. List of contractor's major equipment units, which are owned, leased, and/or under purchase agreements, supported by proof of ownership or certification of availability of equipment from the equipment lessor/vendor for the duration of the project, as the case may be; (Annex H)

Note: Other eligibility/Legal documents will be validated during the post-qualification stage.

The Financial Proposal:

- i. Original of duly signed and accomplished Financial Bid Form (Annex I)
- ii. Original of duly signed Bid Prices in the Bill of Quantities (Annex J)
- iii. Duly accomplished Detailed Estimates Form, including a summary sheet indicating the unit prices of construction materials, labor rates, and equipment rentals used in coming up with the Bid; and
- iv. Cash Flow by Quarter.

ANNEX A

STATEMENT OF ALL ITS ON-GOING GOVERNMENT AND PRIVATE CONTRACTS, INCLUDING CONTRACTS AWARDED BUT NOT YET STARTED, IF ANY, WHETHER SIMILAR OR NOT SIMILAR IN NATURE AND COMPLEXITY TO THE CONTRACT TO BE BID

Name of the contract or Title of the Project	Owners Name and Address	Nature of Work / Scope of Work	Contractor's Role and percentage of participation	Date of Contract	Total Contract Value at Award	Value of Outstanding Works	Contract Duration		ge (%) of lishment	Estimated Compl	
								Planned	Actual	Start	Completion
A) Government											
Contracts											
i. On-going											
ii. Awarded but											
not yet started											
B) Private											
Contracts											
i. On-going											
ii. Awarded but not yet started			_								

Note: This statement shall be supported with:

1.	Contract	Agreement	and/or	Purchase	Order
----	----------	-----------	--------	----------	-------

2	Notice to	Proceed (f∩r	government	contracts	under F	Public	Bidding'

Name of Firm/Applicant	Authorized Signatory	Date:

ANNEX B

Designation

Date

STATEMENT OF SINGLE LARGEST SIMILAR COMPLETED CONTRACT

Business Name: Business Address:			-								
Name of Contract/Title of the Project	A. Owner's Name B. Address C. Telephone Nos.	Date of the Contract	Contract Duration	Nature / Scope of Work	C	Role (Whether sole ontractor, tor, or partner in a JV)	Total Contract Valueat Award	Date of Completion	Total contract value at completion	and A	e of Planned Actual blishments, plicable
					Description	Percentage of Participation (%)	11 11 11 11			Planned	Actual
Government Contracts											
Private Contracts											
Total Cost											
Note: This statement shall 1.Notice to Proceed and/o	•	ract	•				•	•			
2.Owner's Certificate of Fir Performance Evaluation S	nal Acceptance issued b		owner othe	rthan the co	ntractor or a fin	al rating of at leas	t Satisfacto	ory in the Const	ructors		
3.In case of contracts with	• •	equivalent do	cument sha	ll be submitt	ed						
Submitted by											
Submitted by		•	(Printed Na	ıme & Signature)						

Bid Securing Declaration Form

[shall be submitted with the Bid if bidder opts to provide this form of bid security]

REPUBLIC OF THE PHILIPPINES)		
CITY OF) S.S.	

BID SECURING DECLARATION Project Identification No.: [Insert number]

To: [Insert name and address of the Procuring Entity]

I/We, the undersigned, declare that:

- 1. I/We understand that, according to your conditions, bids must be supported by a Bid Security, which may be in the form of a Bid Securing Declaration.
- 2. I/We accept that: (a) I/we will be automatically disqualified from bidding for any procurement contract with any procuring entity for a period of two (2) years upon receipt of your Blacklisting Order; and, (b) I/we will pay the applicable fine provided under Section 6 of the Guidelines on the Use of Bid Securing Declaration, within fifteen (15) days from receipt of the written demand by the procuring entity for the commission of acts resulting to the enforcement of the bid securing declaration under Sections 23.1(b), 34.2, 40.1 and 69.1, except 69.1(f), of the IRR of RA No. 9184; without prejudice to other legal action the government may undertake.
- 3. I/We understand that this Bid Securing Declaration shall cease to be valid on the following circumstances:
 - a. Upon expiration of the bid validity period, or any extension thereof pursuant to your request;
 - b. I am/we are declared ineligible or post-disqualified upon receipt of your notice to such effect, and
 (i) I/we failed to timely file a request for reconsideration or (ii) I/we filed a waiver to avail of said right; and
 - c. I am/we are declared the bidder with the Lowest Calculated Responsive Bid, and I/we have furnished the performance security and signed the Contract.

IN WITNESS WHEREOF, I/We have hereunto set my/our hand/s this _____ day of [month] [year] at [place of execution].

[Insert NAME OF BIDDER OR ITS AUTHORIZED
REPRESENTATIVE]
[Insert signatory's legal capacity]
Affiant

[Jurat]

[Format shall be based on the latest Rules on Notarial Practice]

Omnibus Sworn Statement (Revised)

[shall be submitted with the Bid]

REPUBLIC OF THE PHILIPPINES)			
CITY/MUNICIPALITY OF) S.S.		

AFFIDAVIT

- I, [Name of Affiant], of legal age, [Civil Status], [Nationality], and residing at [Address of Affiant], after having been duly sworn in accordance with law, do hereby depose and state that:
- 1. [Select one, delete the other:]

[If a sole proprietorship:] I am the sole proprietor or authorized representative of [Name of Bidder] with office address at [address of Bidder];

[If a partnership, corporation, cooperative, or joint venture:] I am the duly authorized and designated representative of [Name of Bidder] with office address at [address of Bidder];

2. [Select one, delete the other:]

[If a sole proprietorship:] As the owner and sole proprietor, or authorized representative of [Name of Bidder], I have full power and authority to do, execute and perform any and all acts necessary to participate, submit the bid, and to sign and execute the ensuing contract for [Name of the Project] of the [Name of the Procuring Entity], as shown in the attached duly notarized Special Power of Attorney;

[If a partnership, corporation, cooperative, or joint venture:] I am granted full power and authority to do, execute and perform any and all acts necessary to participate, submit the bid, and to sign and execute the ensuing contract for [Name of the Project] of the [Name of the Procuring Entity], as shown in the attached [state title of attached document showing proof of authorization (e.g., duly notarized Secretary's Certificate, Board/Partnership Resolution, or Special Power of Attorney, whichever is applicable;)];

- 3. [Name of Bidder] is not "blacklisted" or barred from bidding by the Government of the Philippines or any of its agencies, offices, corporations, or Local Government Units, foreign government/foreign or international financing institution whose blacklisting rules have been recognized by the Government Procurement Policy Board, by itself or by relation, membership, association, affiliation, or controlling interest with another blacklisted person or entity as defined and provided for in the Uniform Guidelines on Blacklisting;
- 4. Each of the documents submitted in satisfaction of the bidding requirements is an authentic copy of the original, complete, and all statements and information provided therein are true and correct;
- 5. [Name of Bidder] is authorizing the Head of the Procuring Entity or its duly authorized representative(s) to verify all the documents submitted;
- 6. [Select one, delete the rest:]

[If a sole proprietorship:] The owner or sole proprietor is not related to the Head of the Procuring Entity, members of the Bids and Awards Committee (BAC), the Technical Working Group, and the BAC

Secretariat, the head of the Project Management Office or the end-user unit, and the project consultants by consanguinity or affinity up to the third civil degree;

[If a partnership or cooperative:] None of the officers and members of [Name of Bidder] is related to the Head of the Procuring Entity, members of the Bids and Awards Committee (BAC), the Technical Working Group, and the BAC Secretariat, the head of the Project Management Office or the end-user unit, and the project consultants by consanguinity or affinity up to the third civil degree;

[If a corporation or joint venture:] None of the officers, directors, and controlling stockholders of [Name of Bidder] is related to the Head of the Procuring Entity, members of the Bids and Awards Committee (BAC), the Technical Working Group, and the BAC Secretariat, the head of the Project Management Office or the end-user unit, and the project consultants by consanguinity or affinity up to the third civil degree;

- 7. [Name of Bidder] complies with existing labor laws and standards; and
- 8. [Name of Bidder] is aware of and has undertaken the responsibilities as a Bidder in compliance with the Philippine Bidding Documents, which includes:
 - a. Carefully examining all of the Bidding Documents;
 - b. Acknowledging all conditions, local or otherwise, affecting the implementation of the Contract;
 - c. Making an estimate of the facilities available and needed for the contract to be bid, if any; and
 - d. Inquiring or securing Supplemental/Bid Bulletin(s) issued for the [Name of the Project].
- 9. [Name of Bidder] did not give or pay directly or indirectly, any commission, amount, fee, or any form of consideration, pecuniary or otherwise, to any person or official, personnel or representative of the government in relation to any procurement project or activity.
- 10. In case advance payment was made or given, failure to perform or deliver any of the obligations and undertakings in the contract shall be sufficient grounds to constitute criminal liability for Swindling (Estafa) or the commission of fraud with unfaithfulness or abuse of confidence through misappropriating or converting any payment received by a person or entity under an obligation involving the duty to deliver certain goods or services, to the prejudice of the public and the government of the Philippines pursuant to Article 315 of Act No. 3815 s. 1930, as amended, or the Revised Penal Code.

IN WITNESS	WHEREOF, I	have	hereunto	set	my	hand	this	 day d	of	_, :	20	at	 ,
Philippines.													

[Insert NAME OF BIDDER OR ITS AUTHORIZED
REPRESENTATIVE]
[Insert signatory's legal capacity]
Affiant

[Jurat]

[Format shall be based on the latest Rules on Notarial Practice]

FINANCIAL DOCUMENTS FOR ELIGIBILITY CHECK

A.	Sumr	nary	of th	he Applio	cant (Supplie	r's/D	istributor	's/Manufa	cturer's ass	sets a	ınd liabiliti	ies on the
	basis	of	the	income	tax	return	and	audited	financial	statement	for	FY2021,	stamped
	"REC	CEIV	/ED'	by the l	Bure	au of In	terna	l Revenu	e or BIR a	authorized o	colle	cting agen	t.

		Year 20
1.	Total Assets	
2.	Current Assets	
3.	Total Liabilities	
4.	Current Liabilities	
5.	Total Net Worth (1-3)	
6.	Current Net Worth or Net Working Capital (2-4)	

B.	The Net Financial Contracting Capacity (NFCC) based on the above data is computed as
	follows:

NFCC = [(Current assets minus current liabilities) (15)] minus the value of all outstanding or uncompleted portions of the projects under ongoing contracts, including awarded contracts yet to be started coinciding with the contract for this Project.

NFCC =	P

I hereby certify that the computation of the above is based on the income tax return and audited financial statement for FY2021 stamped "RECEIVED" by the BIR or BIR authorized collecting agent.

Submitted by:	
Name of Firm / Contractor	
Signature of Authorized Representative Date:	

NOTE:

1. If Partnership or Joint Venture, each Partner or Member Firm of Joint Venture shall submit the above requirements.

Standard Form Number: SF-INFR-44 Revised on: August 11, 2004

Contractor's Organizational Chart for the Firm

Manager,	opy of the Organizational Chart of the firm. Indicate in the chart the names of the Project Project Engineer, Bridge Engineer, Structural Engineer, Materials and Quality Control Foreman and other Key Engineering Personnel.
	Attach the required Proposed Organizational Chart for the Contract as stated
	above

(Name of Representative) (Position)

(Name of Bidder)

Standard Form Numb SF-INFR-48 Revised August 11, 2004					ANNEX
		Qualificati	ion of Key Pers	sonnel	
Business Name	:				
Business Address	:				
	(For Ex.) Project Manager / Engineer				
1 Name					
2 Address					
3 Date of Birth					
4 Employed Since					
5 Experience					
6 Previous Employment					
7 Education					
8 PRC License					
Minimum Requiremen	ts:				
	•				
	•				
	:				
	:				
Submitted by	:	(Printed Name & S	Signature)		
Designation	:				
Date					
Dale	•				

Standard Form Number: SF-INFR-47 Revised on: August 11,

2004

KEY PERSONNEL (FORMAT OF BIO-DATA)

Give the detailed information of the following personnel who are scheduled to be assigned as full- time field staff for the project. Fill up a form for each person.

-	Authorized Managing Officer	/ Represe	ntative	
-	Sustained Technical Employee			
1.	Name	:		
2.	Date of Birth	:		
3.	Nationality	:		
4.	Education and Degrees	:		
5.	Specialty	:		
6.	Registration	:		
7.	Length of Service with the Firm	:	Year from To	(months)(year) (months)(year)
8.	Years of Experience	:		
9.	If Item 7 is less than ten (10) years, give period (attached additional sheet/s), if n		ngth of service with previo	us employers for a ten (10)-year
	Name and Address of Employe	<u>er</u>	Length of Se	<u>ervice</u>
			year(s) from year(s) from year(s) from	
10.	Experience: This should cover the past to		-	
	necessary to show involvemen	ı or persc	nnei in projects usin	g the format below).

1.	Name	:			
2.	Name and Address of Owner	:			
3.	Name and Address of the Owner's Engineer (Consultant)	:			
4.	Indicate the Features of Project (particula the project components and any other particular interest connected with the proj				
5.	Contract Amount Expressed in Philippine Currency	; :			
6.	Position	:			
7.	Structures for which the employee was responsible	:			
8.	Assignment Period	:	fromto	(months) (months)	(years) (years)
It is	me and Signature of Employee shereby certified that the above parded to our company.	personn	el can be as	signed to this projec	t, if the contract is
	(Place and Date)		_	(The Authorize	d Representative)

Annex H

Standard Form Number: SF-INFR-18

Revised on: July 29, 2004

Statement of Availability of Key Personnel and Equipment

(Date)

Mr. LEO L. QUINTILLA, CESE

Regional Director DSWD-CAR 40 North Drive, Baguio City

Attention : The Chairperson

Bids and Awards Committee

Dear Sir:

In compliance with the requirements of the DSWD-CAR BAC for the bidding of the <u>(Name of the Contract)</u>, we certify that <u>(Name of the Bidder)</u> has in its employ key personnel, such as project managers, project engineers, materials engineers and foremen, who may be engaged for the construction of the said contract.

Further, we likewise certify the availability of equipment that (*Name of the Bidder*) owns, has under lease, and/or has under purchase agreements, that may be used for the construction contracts.

Very truly yours,

(Name of Representative) (Position)
(Name of Bidder)

Bid Form for the Procurement of Infrastructure Projects

[shall be submitted with the Bid]

BID FORM

Date :	
Project Identification No. :	

To: [name and address of Procuring Entity]

Having examined the Philippine Bidding Documents (PBDs) including the Supplemental or Bid Bulletin Numbers [insert numbers], the receipt of which is hereby duly acknowledged, we, the undersigned, declare that:

- a. We have no reservation to the PBDs, including the Supplemental or Bid Bulletins, for the Procurement Project: [insert name of contract];
- b. We offer to execute the Works for this Contract in accordance with the PBDs;
- c. The total price of our Bid in words and figures, excluding any discounts offered below is: [insert information];
- d. The discounts offered and the methodology for their application are: [insert information];
- e. The total bid price includes the cost of all taxes, such as, but not limited to: [specify the applicable taxes, e.g. (i) value added tax (VAT), (ii) income tax, (iii) local taxes, and (iv) other fiscal levies and duties], which are itemized herein and reflected in the detailed estimates,
- f. Our Bid shall be valid within the a period stated in the PBDs, and it shall remain binding upon us at any time before the expiration of that period;
- g. If our Bid is accepted, we commit to obtain a Performance Security in the amount of [insert percentage amount] percent of the Contract Price for the due performance of the Contract, or a Performance Securing Declaration in lieu of the the allowable forms of Performance Security, subject to the terms and conditions of issued GPPB guidelines¹ for this purpose;
- h. We are not participating, as Bidders, in more than one Bid in this bidding process, other than alternative offers in accordance with the Bidding Documents;

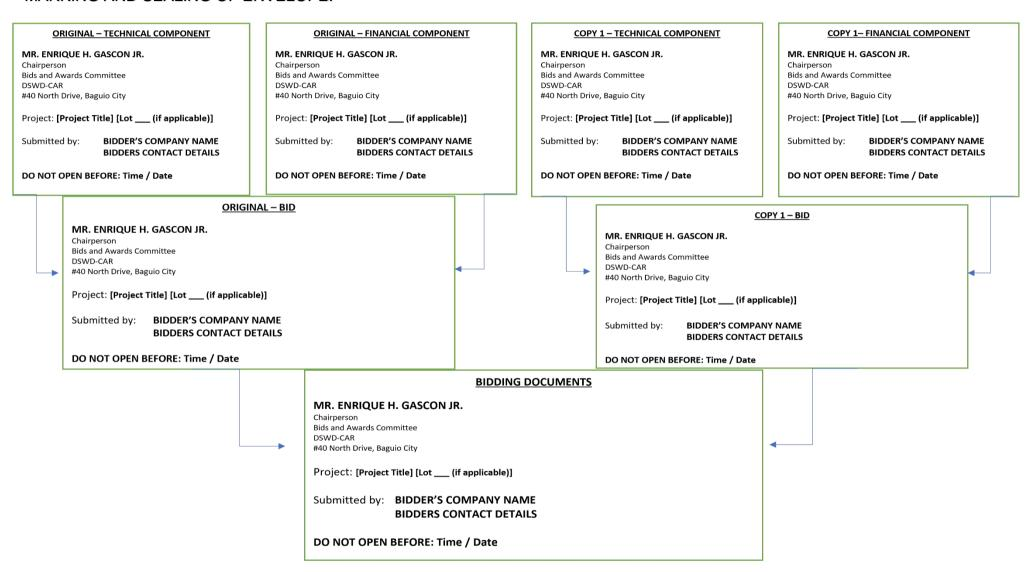
_

¹ currently based on GPPB Resolution No. 09-2020


- We understand that this Bid, together with your written acceptance thereof included in your notification of award, shall constitute a binding contract between us, until a formal Contract is prepared and executed; and
- j. We understand that you are not bound to accept the Lowest Calculated Bid or any other Bid that you may receive.
- k. We likewise certify/confirm that the undersigned, is the duly authorized representative of the bidder, and granted full power and authority to do, execute and perform any and all acts necessary to participate, submit the bid, and to sign and execute the ensuing contract for the [Name of Project] of the [Name of the Procuring Entity].
- I. We acknowledge that failure to sign each and every page of this Bid Form, including the Bill of Quantities, shall be a ground for the rejection of our bid.

Name:	
Legal Capacity:	
Signature:	
Duly authorized to sign the Bid for and behalf of:	
Date:	

MARKING AND SEALING OF ENVELOPE:



Note: The technical and financial documents must be submitted in two (2) copies (Original Copy and Copy 1). The Original Technical Component envelope and Original Financial Component envelope must be sealed in one envelope marked "ORIGINAL BID". The Copy 1 Technical Component envelope and Copy 1 Financial Component Envelope must also be sealed in another envelope marked "Copy 1 Bid". These envelopes containing the Original Copy and Copy 1 must be enclosed in one single envelope marked "BIDDING DOCUMENTS". The technical and financial documents must be properly tabbed and signed.



ARCHITECTURAL NOTES

GENERAL NOTES

- THESE DRAWINGS INDICATE IN GENERAL THE PROJECT IN TERMS OF ARCHITECTURAL DESIGN INTENT, THE DIMENSIONS OF THE BUILDING, THE MAJOR ARCHITECTURAL ELEMENTS AND TYPE OF STRUCTURAL, MECHANICAL AND ELECTRICAL SYSTEMS. THE DRAWINGS DO NOT NECESSARILY INDICATE OR DESCRIBE ALL WORK REQUIRED FOR FULL PERFORMANCE AND COMPLETION OF THE REQUIREMENTS OF THE CONTRACT DOCUMENTS AS INDICATED OR DESCRIBED. THE CONTRACTOR SHALL FURNISH ALL ITEMS REQUIRED FOR THE PROPER EXECUTION AND COMPLETION
- 2. THE CONTRACTOR SHALL COORDINATE ALL MECHANICAL FLOOR/WALL SLEEVES AND SHAFTS IN CONCRETE SLABS/WALLS WITH MECHANICAL, PLUMBING, FIRE PROTECTION, ELECTRICAL AND ARCHITECTURAL STRUCTURAL DRAWINGS AND DISCREPANCIES. IF ANY, TO BE BROUGHT TO NOTICE OF THE ARCHITECT/ENGINEER PRIOR TO EXECUTION OF WORK.
- THE CONTRACTOR SHALL CONDUCT HIS OWN SITE SURVEY OF THE EXISTING GROUND AND CURB ELEVATIONS (LEVELS) AND REPORT ACTUAL ELEVATIONS (LEVELS) TO THE ARCHITECT/ENGINEER.
- CONTRACTOR'S SHOP DRAWINGS SHOULD INDICATE ACTUAL ELEVATIONS (LEVELS).
- ALL ELEVATIONS (LEVELS) ARE IN METERS.
- ALL DIMENSIONS ARE IN MM AND ANGLES IN DEGREES UNLESS
- ONLY WRITTEN DIMENSIONS IN ALL CASES SHALL BE FOLLOWED.
- ALL EXISTING OR PROPOSED ELEVATIONS (LEVELS) AND DIMENSIONS, ON SITE AND ON DRAWINGS MUST BE CHECKED AND VERIFIED BY THE CONTRACTOR BEFORE THE PREPARATION OF SHOP DRAWINGS OR COMMENCEMENT OF ANY ITEM OF WORK ON
- ARCHITECTURAL DRAWINGS MUST ALWAYS BE READ IN CONJUNCTION WITH ALL OTHER RELEVANT SERVICES DRAWINGS AND CONTRACT DOCUMENTS ANY DISCREPANCY BETWEEN THESE DRAWINGS AND DOCUMENTS SHOULD BE REPORTED TO THE ENGINEER FOR CLARIFICATION AND VERIFICATION
- 10. ALL ALUMINUM TRIMS SHALL BE POWDER-COATED FINISH
- ALL PLASTERED SURFACES SHALL BE PAINTED OR NOT PAINTED DEPENDING ON THE ARCHITECT'S DIRECTIVE.
- 12 ALL WALL FINISHES OR CEMENT PLASTERING WORKS ARE TO BE EXTENDED 10 CM. ABOVE SUSPENDED CEILING LEVEL (ELEVATION) OR AS INDICATED.
- 13. ALL UNDIMENSIONED WALL SHOULDERS SHALL BE 100MM WIDE
- 14. REFER SCHEDULE OF WALL TYPES FOR DIFFERENT WALL SITUATIONS.
- 15. ALL BLOCKWALLS ENCLOSING THE FIRE ZONES SHALL BE LIGHT WEIGHT CONCRETE BLOCKWALL AND EXTENDED UP TO THE SOFFIT OF THE SLAB TO PROVIDE 2 HRS FIRE RATING.
- ALL SHAFT WALLS TO PROVIDE FOR 2 HRS. FIRE RATING.
- 17. ALL SHAFTS SHALL BE SEALED AT BOTTOM & TOP TO PROVIDE 2 HRS. FIRE RATING.
- 18. ALL FIRE DOORS SHALL HAVE SMOKE SEAL INTEGRAL WITH IT.
- 19. ALL PLUMBING H.V.A.C. OPENINGS IN FIRE RATED WALLS & SLABS SHALL BE PROVIDED WITH FIRE SMOKE SEALS OF THE SAME FIRE RATING AS OF THE WALLS & SLABS THEY PENETRATE THROUGH.
- 20. CONTRACTOR TO LOCATE ALL ACCESS PANEL IN THE GYPSUM BOARD CEILING FOR SERVICES ACCESS
- 21. FOR AREAS WITHOUT SUSPENDED CEILING HAVING EXPOSED SLAB AND BEAMS, WALL FINISH MATERIAL SHALL BE FROM FLOOR LEVEL TO BOTTOM OF SLAB LEVEL. (UNLESS NOTED OTHERWISE)
- 22. THE CONTRACTOR SHALL SUBMIT SAMPLES AND SHOP DRAWINGS FOR ALL WORKS WITH ALL NECESSARY DETAILS AND DESIGN INFORMATION FOR APPROVAL
- 23 NOTES APPEARING ON VARIOUS DRAWINGS FOR DIFFERENT SYSTEMS AND MATERIALS ARE TO BE REVIEWED, COORDINATED AND ARE TO BE APPLIED TO ALL RELATED DRAWINGS AND DETAILS.

CONCRETE MASONRY WALL (BLOCK WALL)

PROVIDE CONTROL JOINT AT:

9000 MM SPACING AT LONG STRAIGHT WALLS, AT MAJOR CHANGES IN WALL HEIGHTS, AT CHANGES IN WALL THICKNESS, ABOVE JOINTS IN FOUNDATIONS. AT COLUMNS AND PILASTERS. AT ONE OR BOTH SIDES OF WALL OPENINGS AND AT

WALL INTERSECTIONS. ALL CONTROL JOINTS SHOULD CONTINUE ALL

THROUGH VERTICALLY. ALL CONTROL JOINTS ARE TO BE FILLED WITH

APPROVED COMPRESSIBLE FILLER AND ALL EXPOSED SURFACES TO BE SEALED WITH

- APPROVED SEALANT AND BACK-UP ROD. REFER SCHEDULE OF WALL TYPES FOR DIFFERENT
- ALL BLOCKWALLS ENCLOSING THE FIRE ZONES SHALL BE LIGHT WEIGHT CONCRETE BLOCKWALL AND EXTENDED UP TO THE SOFFIT OF THE SLAB TO PROVIDE SPECIFIED FIRE RATING
- ALL BLOCKWALLS INDICATED ON PLAN ARE TO EXTEND TO THE SOFFIT OF THE SLAB, EXCEPT INTERNAL TOILET PARTITION INTERNAL KITCHEN PARTITION INTERNAL OFFICE PARTITIONS AND SMALL SPACES SUCH AS STORES.
- EXTERIOR ENVELOPE

WALL SITUATIONS.

- THE EXTERIOR WALL AS SHOWN SHALL BE COMPLETE SYSTEM INCLUDING ALL HOT DIPPED GALVANIZED STEEL SUPPORTS, STIFFENERS, FASTENERS, SEALANT, JOINERY, MISCELLANEOUS, PIECES, AND MATERIAL THICKNESS AS REQUIRED TO FORM HIGH QUALITY SYSTEM IN ACCORDANCE WITH THE SPECIFICATIONS AND THE PROFILES SHOWN.
- DETAILS NOT SHOWN ARE SIMILAR IN CHARACTER TO THOSE DETAILED. WHERE SPECIFIC DIMENSIONS, DETAILS OR DESIGN INTENT CANNOT BE DETERMINED CONSULT THE ARCHITECT/ENGINEER BEFORE PROCEEDING WITH WORK
- ALL DETAILS ARE TO BE COORDINATED WITH THE STRUCTURAL FRAMING INTERIOR FINISHES AND OTHER RELATED BUILDING COMPONENTS IN ORDER TO PROVIDE A COMPLETE ENCLOSURE OF FINISH MATERIALS
- THE ANCHORAGE ANGLES, SHAPES AND DETAILS ARE SUGGESTIVE AND ARE TO BE ENGINEERED AND DETAILED AS REQUIRED. THE CONTRACTOR IS TO COORDINATE ALL ANCHORAGE DETAILS WITH APPROPRIATE TRADES
- ALL FASTENERS ARE TO BE CONCEALED, EXCEPT AS SPECIFICALLY SHOWN. ALL BUTT JOINTS ARE TO HAVE CONCEALED BACK-UP ROD WITH CAPTIVE SEALANT.
- ATTACHMENT AND DETAILS FOR THE EXTERIOR WALL AND EXTERIOR GLASS SYSTEMS ARE SHOWN SCHEMATICALLY TOGETHER WITH AND THE SPECIFICATIONS AND THE PROFILES SHOWN ARE INTENDED TO ESTABLISH PERFORMANCE AND MATERIAL QUALITIES DESIRED. THE CONTRACTOR SHALL BE RESPONSIBLE FOR THE DEVELOPMENT OF FINAL EXTERIOR WALL DETAILS TO ACCOMMODATE THE FABRICATION, ERECTION AND INSTALLATION OF THE WORK IN ACCORDANCE WITH THE DESIGN INTENT SHOWN.
- SEALANT DRAINAGE SYSTEM GASKETS AND WATERPROOFING MEMBRANE SHALL BE ASSEMBLED IN SUCH A MANNER TO PROVIDE A HIGH QUALITY WEATHERPROOF BUILDING ENCLOSURE.
- ALL PROPOSED DETAILS FOR EACH TYPE OF GLAZING ARE TO BE SUBMITTED TO THE ARCHITECT/ENGINEER FOR RFVIFW

- COLOR OF SEALANT SHALL MATCH ADJACENT MATERIALS OR AS SPECIFIED BY THE ARCHITECT/ENGINEER.
- 10. COORDINATE LOCATION OF EXTERIOR WALL ANCHORS. SEALANT POSITIONS WITH ADJACENT WORK INCLUDING MATERIALS AND OTHER CONTIGUOUS SEALANTS.
- THE DESIGN OF THE EXTERIOR WALL IS TO TAKE INTO CONSIDERATION BUILDING MOVEMENTS DUE TO WIND LOADS, THERMAL EXPANSION AND CONTRACTION, FLOOR DEFLECTIONS, SHRINKAGE, CREEP AND SIMILAR MOVEMENTS.
- 12. DESIGN, FABRICATE AND INSTALL COMPONENT PARTS SO THAT THE COMPLETED EXTERIOR WALL ASSEMBLY INCLUDING GLASS AND STONE CLADDING WILL WITHSTAND THE INWARD AND OUTWARD WIND SPEED OF 140 KM/HOUR
- 13. PROVIDE ALLOWANCE FOR EXPANSION AND CONTROL JOINTS WHERE SHOWN AND AS REQUIRED. LOCATION OF ALL JOINTS SHALL BE REVIEWED WITH THE ENGINEER
- 14. ALL DISSIMILAR METALS SHALL BE EFFECTIVELY ISOLATED FROM EACH OTHER AS REQUIRED TO PREVENT MOLECULAR
- 15. ALL ALUMINUM DOOR/WINDOW FRAMES, LOUVERS, SHALL BE FINISHED AS PER DOOR, WINDOW, LOUVER SCHEDULE. REFER TO RELEVANT DRAWINGS

FIRE PROTECTION

- ALL OPENINGS IN SLABS AT MECHANICAL ROOMS (INCLUDING SPACES LEFTOVER IN THE SHAFTS AFTER INSTALLATION OF DUCTS) MUST BE SEALED OFF WITH NON-COMBUSTIBLE MATERIALS TO MAINTAIN THE REQUIRED FIRE-RATING CONTINUITY OF THE FLOOR CONSTRUCTION. CONTRACTOR SHALL SUBMIT SHOP-DRAWINGS FOR APPROVAL FOR ALL SUCH CASES
- ALL OPENINGS AT SLABS WALLS SHALL BE SEALED OF (FILLED) WITH NON-COMBUSTIBLE MATERIALS TO MAINTAIN THE REQUIRED FIRE RATING CONTINUITY OF THE FLOOR, WALL CONSTRUCTION, ALL HOLES, INCLUDING THOSE FOR MECHANICAL AND ELECTRICAL FACILITIES WHICH ARE LOCATED ON FLOOR SLAB, PARTITIONS AND WALLS MUST BE FILLED WITH NON-COMBUSTIBLE MATERIALS TO PROVIDE REQUIRED FIRE RATING AND SHALL BE SEALED AGAINST PASSAGE OF SMOKE AND
- 13. A FINISH OR FIRE RATING INDICATION ON A WALL SHALL MEAN THE ENTIRE LENGTH OF WALL IS TO BE FINISHED OR FIRE
- 14. CONTRACTOR MUST PROVIDE THE FOLLOWING (WHEN APPLICABLE):

SMOKE DETECTOR IN EVERY HALL FOLLOWING ARE THE REQUIREMENTS FOR KITCHENS: HEAT DETECTORS

FIRE EXTINGUISHER CONTAINING POWDER FIRE BLANKET

EXHAUST FANS MADE OF STEEL OR PLASTIC (OF ACCEPTABLE STANDARD) IN KITCHEN & BATHROOMS

FIRE RESISTANT DOORS WITH PROPER HANDLES **EXIT SIGNS**

GUARDRAIL & HANDRAILS

ALL GUARDRAIL AND HANDRAIL ASSEMBLIES SHALL RESIST A HORIZONTAL THRUST OF 75 KG./M. APPLIED AT THE TOP OF THE RAILING OR A 110 KG/M. LOAD APPLIED IN ANY DIRECTION AT TOP OF RAIL, WHICHEVER IS THE MOST RESTRICTIVE FOR EACH AND EVERY APPLICATION

ALL MILD STEEL HANDRAILS SHALL BE PAINTED.

TILING, STONEWORK, PAVING ETC.

CONTRACTOR TO SUBMIT SHOP DRAWINGS FOR ARCHITECT'S REVIEW AND APPROVAL. SHOWING ALL DETAILS LAYOUTS ELEVATIONS SECTION ETC. SHOP DRAWINGS TO ALSO INDICATE ALL JOINT THICKNESS. ALIGNMENT AND RELEVANT

NOTE: ALL DIMESNSIONS MUST BE PRIFIED ON SITE BY THE CONTRACTOR DO NOT SCALE THIS DRAWING.

WATERPROOFING

- PROVIDE FLUID APPLIED CEMENTITIOUS WATER PROOFING IN ALL WET AREAS LAID ON CONCRETE SLAB (TOILETS, KITCHENS, MECH ROOMS, SHAFTS ETC.) & EXTEND IT UP TO 100 MM ABOVE FLOOR FINISH. PROVIDE WATERPROOFING MEMBRANE AT ALL EXTERIOR
- ALL MECHANICAL EQUIPMENT BASES SHALL BE WATERPROOFED AS/SPECS.

EXTERIOR SOFFIT

ALL EXTERIOR SOFFITS SHALL HAVE A MINIMUM 75 MM THICK INSULATION (SEMI-RIGID INSULATION ATTACHED DIRECTLY TO STRUCTURAL SOFFIT & LINED WITH GYPSUM BOARD) TO PROVIDE REQUIRED "U" VALUE.

STONE CLADDING

- ALL STONE FIXING ANCHORS SHALL BE STAINLESS STEEL (#316)
- MECHANICAL FIXING DEVICES ARE TO BE PROVIDED FOR ALL STONE CLADDING BOTH FOR EXTERIOR AND INTERIOR APPLICATIONS UNI ESS NOTED OTHERWISE
- FOR STONE FINISHES AND TYPES REFER TO RELEVANT DRAWINGS.
- PROFILES OF STONE CLADDING INIDICATED IN THESE DOCUMENTS ARE TO CONVEY DESIGN INTENT ONLY. THE CONTRACTOR IS TO DETAIL STONE SIZES, THICKNESSES (30MM MIN.) AND FIXING ARRANGEMENTS TO ACHIEVE THE DESIGN INTENT.

METAL WORKS

- ALL MILD STEEL WORKS (I.E. RAILS.ANGLES ETC.) SHOWN ON THE CONTRACT DRAWINGS/DETAILS SHALL BE PRIMED AND SHALL BE PAINTED WITH TWO COATS OF EPOXY PAINT.
- STEEL ELEMENTS NOT SHOWN IN THE CONTRACT DRAWINGS. BUT ARE DEEMED NECCESSARY FOR THE SATISFACTORY COMPLETION OF THE WORKS SHALL BE GALVANISED STEEL PRIMED & PAINTED WITH TWO COATS OF EPOXY PAINT FOR ALL INTERIOR SITUATIONS AND STAINLESS STEEL (#316) FOR ALL EXTERIOR SITUATIONS.
- ALL WELDED STEEL JOINT SHALL BE GRINDED SMOOTH, PRIMED & PAINTED.
- ALL WELDING SHALL BE OF SUITABLE TYPE TO STEEL WORKS.

MOCK-UP'S

- CONTRACTOR TO COMPLETE FINISHES MOCK-UP LIMITS OF WHICH ARE SHOWN ON ARCH. DRAWINGS. THE MOCK-UP SHALL INCLUDE ALL REQUIRED WALL, FLOOR & CEILING FINISHES.
- PROVIDE EXTERNAL ELEVATIONS MOCK-UP'S AS / SPECS

OTHERS

- UNLESS OTHERWISE NOTED, ALL DIMENSIONS ARE IN MILLIMETERS AND ELEVATION LEVELS ARE IN METERS.
- DO NOT SCALE DRAWINGS. DIMENSIONS GIVEN SHALL GOVERN
- PRIOR TO COMMENCE WORK, CONTRACTOR SHALL VERIFY ALL EXISTING CONDITIONS ON SITE & SECURE NECESSARY PERMITS FOR
- CONTRACTOR SHALL SUBMIT SHOP DRAWINGS AND SAMPLES OF ALL MATERIALS & COLORS FOR SITE ARCHITECT'S APPROVAL
- UNI ESS OTHERWISE NOTED 200 mm & 100 mm THK CMU WALL TO BE USED FOR INTERNAL WALLS AS SHOWN ON DRAWINGS.
- COORDINATION BETWEEN ARCHITECTURAL DRAWINGS AND ALL OTHER ENGINEERING DRAWINGS SHALL BE THE MAIN CONTRACTOR'S RESPONSIBILITY PRIOR TO ANY WORK.
- ALL SIZES SHOWN FOR WINDOWS ARE MASONRY OPENINGS CONTRACTOR SHALL VERIFY ALL DIMENSIONS ON SITE.
- ALL MATERIALS SHALL BE NEW AND APPROVED SPECIFICATION OR EQUAL TO THE ARCHITECT'S STANDARD
- CONTRACTOR ARE REQUIRED TO SUBMIT SAMPLE OF ALL FINISHES. PREPARE SHOP DRAWINGS AND SECURE A WRITTEN APPROVAL BY "ARCHITECT" APPROVING AUTHORITY PRIOR TO FABRICATION

SWD 🙇 FIELD OFFICE CAR

PROJECT NAME .

COMPLETION OF THREE (3) STOREY DSWD-CAR RECEPTION AND STUDY CENTER FOR CHILDREN (RSCC) BUILDING

DSWD-AS-GF-058 | REV 01 | 22 DEC 2021

LOCATION :

DSWD - RECEPTION AND STUDY CENTER FOR CHILDREN, PUGUIS, LA TRINIDAD, BENGUET

SHEET CONTENT

ARCHITECTURAL NOTES

APPROVED BY

LEO L. QUINTILLA Regional Director

CONFORMED BY

AMELYN P. CABRERA OIC-ARD for Operations

CHECKED BY

RICHARD A. REAMICO

Administrative Officer I. BGMS Head PREPARED/DESIGNED BY

JIMMY M. MAYORES Architect I, BGMS

PROJECT/TA No:

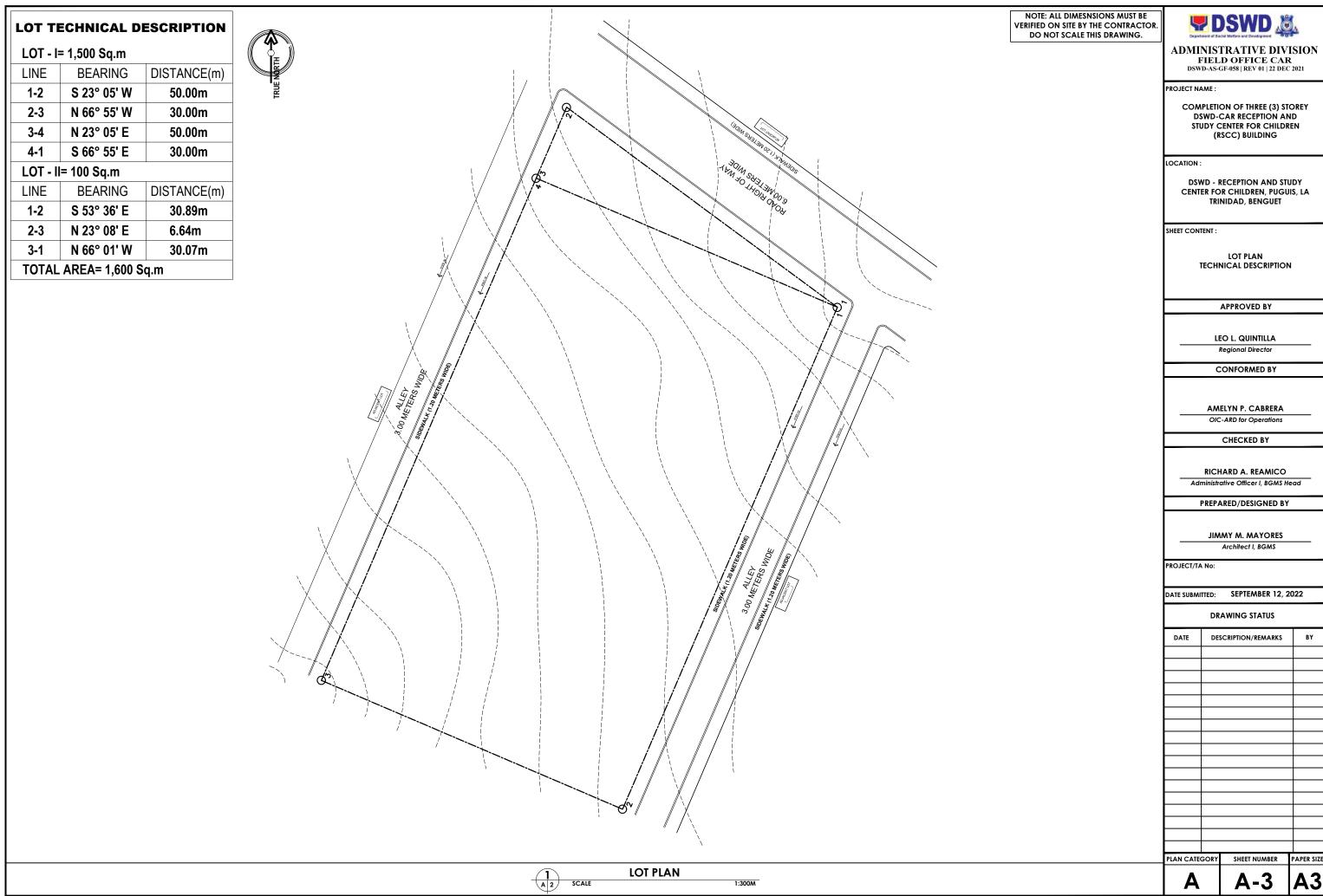
SEPTEMBER 12, 2022 DATE SUBMITTED:

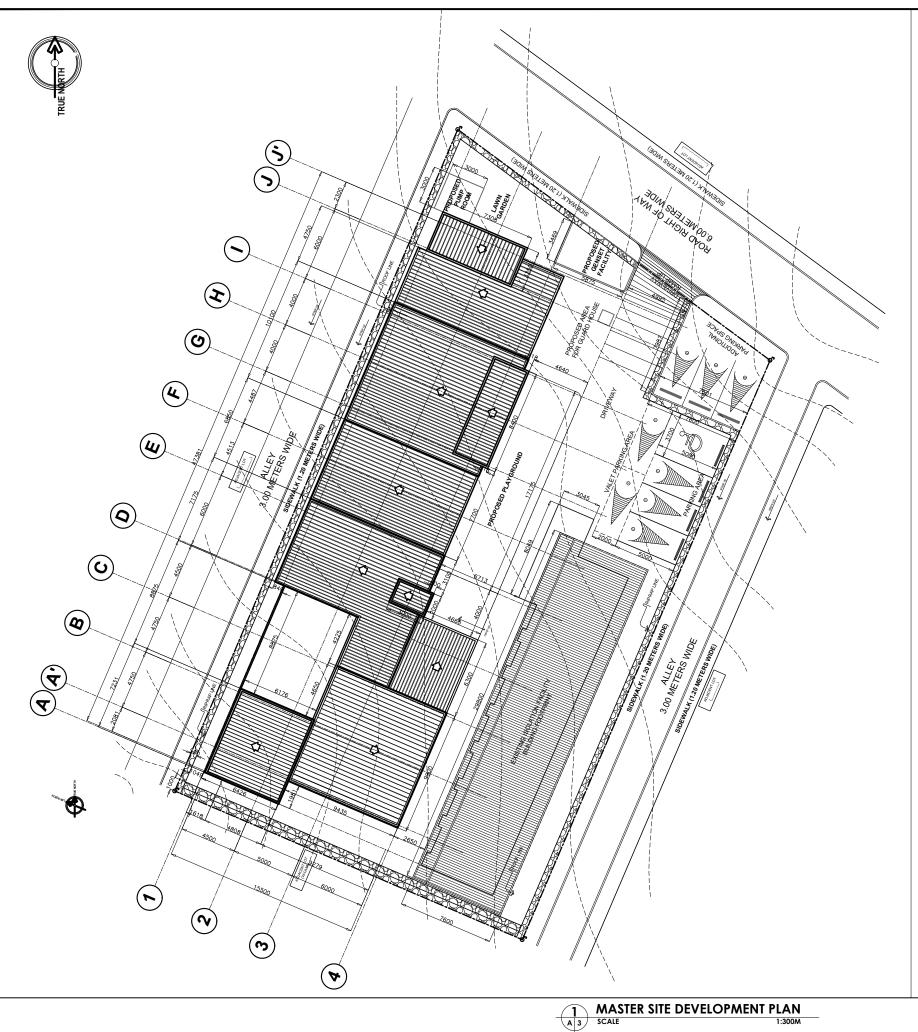
DRAWING STATUS

DATE DESCRIPTION/REMARKS

NOT TO SCALE Email: focar@dswd.gov.ph Tel. Nos.: (6374) 446-5961/662-0430 | (6302) 396-6580 Mobile Nos.: (63917) 871-9893/872-0256 | (63919) 065-5365 to 68 Website: www.car.dswd.gov.ph

ARCHITECTURAL NOTES













DSWD
Department of Social Welfare and Development ADMINISTRATIVE DIVISION
FIELD OFFICE CAR
DSWD-AS-GF-058 | REV 01 | 22 DEC 2021 PROJECT NAME : COMPLETION OF THREE (3) STOREY DSWD-CAR RECEPTION AND STUDY CENTER FOR CHILDREN LOCATION:

DSWD - RECEPTION AND STUDY CENTER FOR CHILDREN, PUGUIS, LA TRINIDAD, BENGUET

(RSCC) BUILDING

SHEET CONTENT:

MASTER SITE DEVELOPMENT PLAN EXTERIOR PERSPECTIVES

APPROVED BY

LEO L. QUINTILLA Regional Director

CONFORMED BY

AMELYN P. CABRERA

OIC-ARD for Operations

CHECKED BY

RICHARD A. REAMICO

Administrative Officer I, BGMS Head

PREPARED/DESIGNED BY

JIMMY M. MAYORES Architect I, BGMS

PROJECT/TA No:

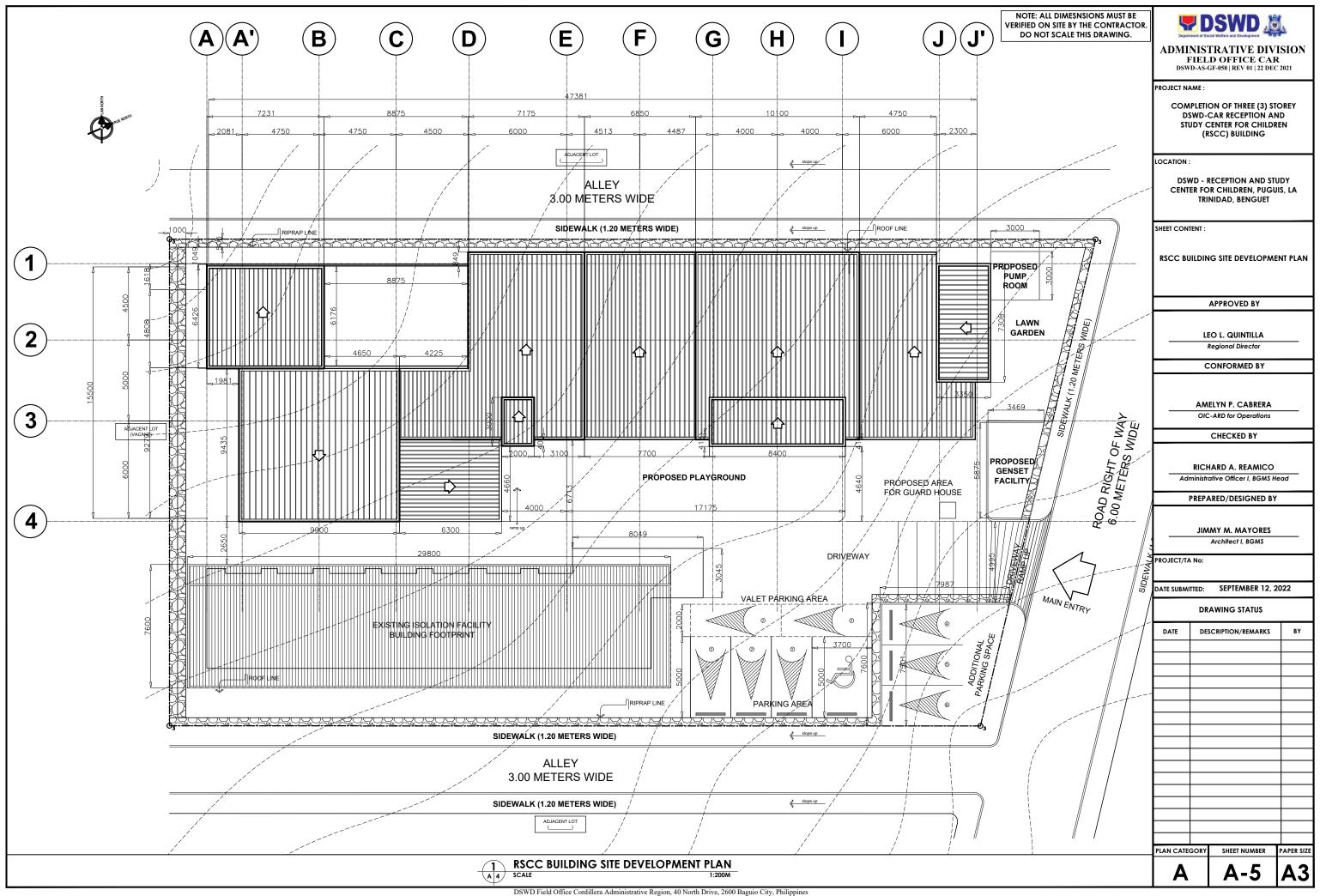
SEPTEMBER 12, 2022 DATE SUBMITTED:

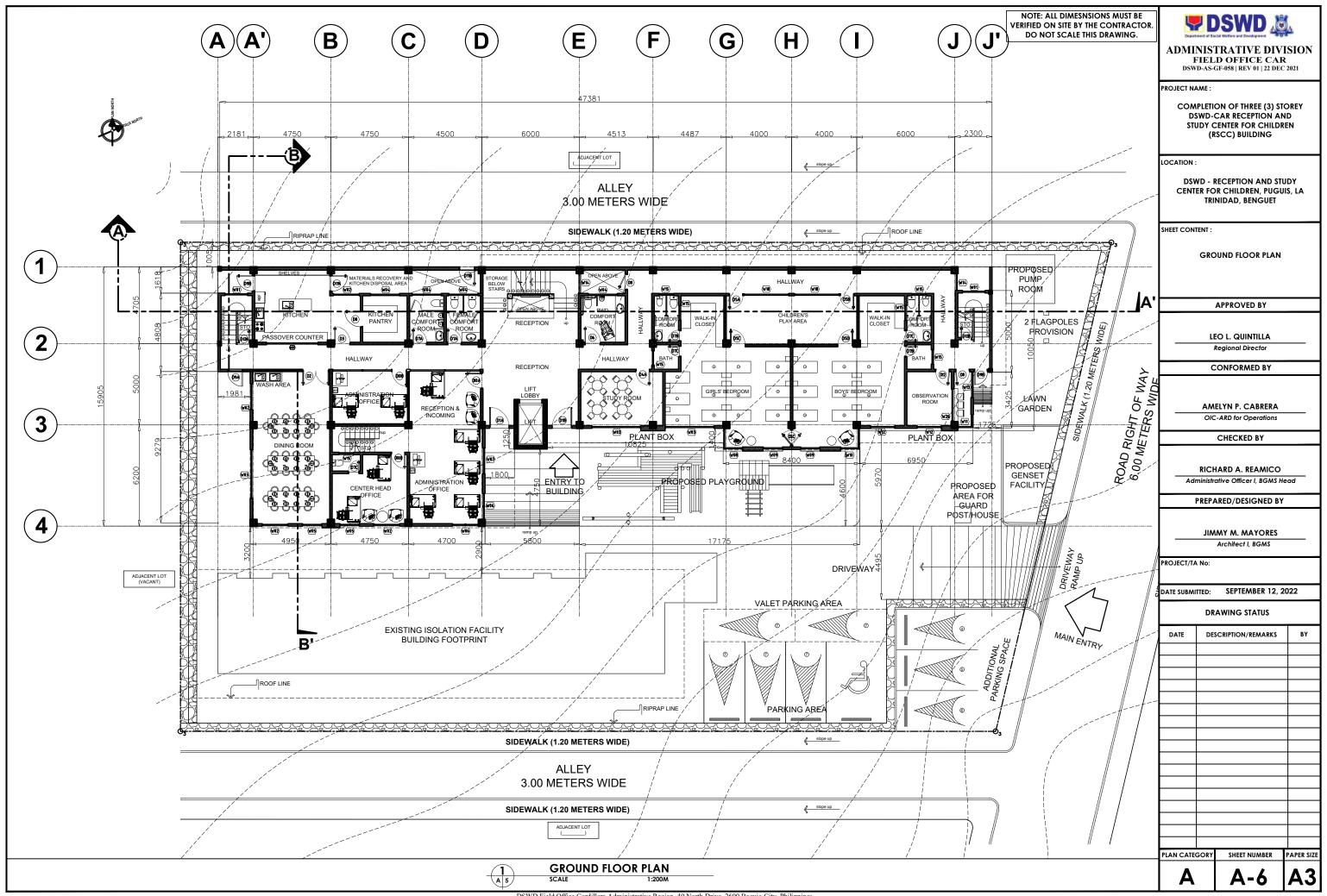
DRAWING STATUS

DESCRIPTION/REMARKS

PLAN CATEGOR

A3






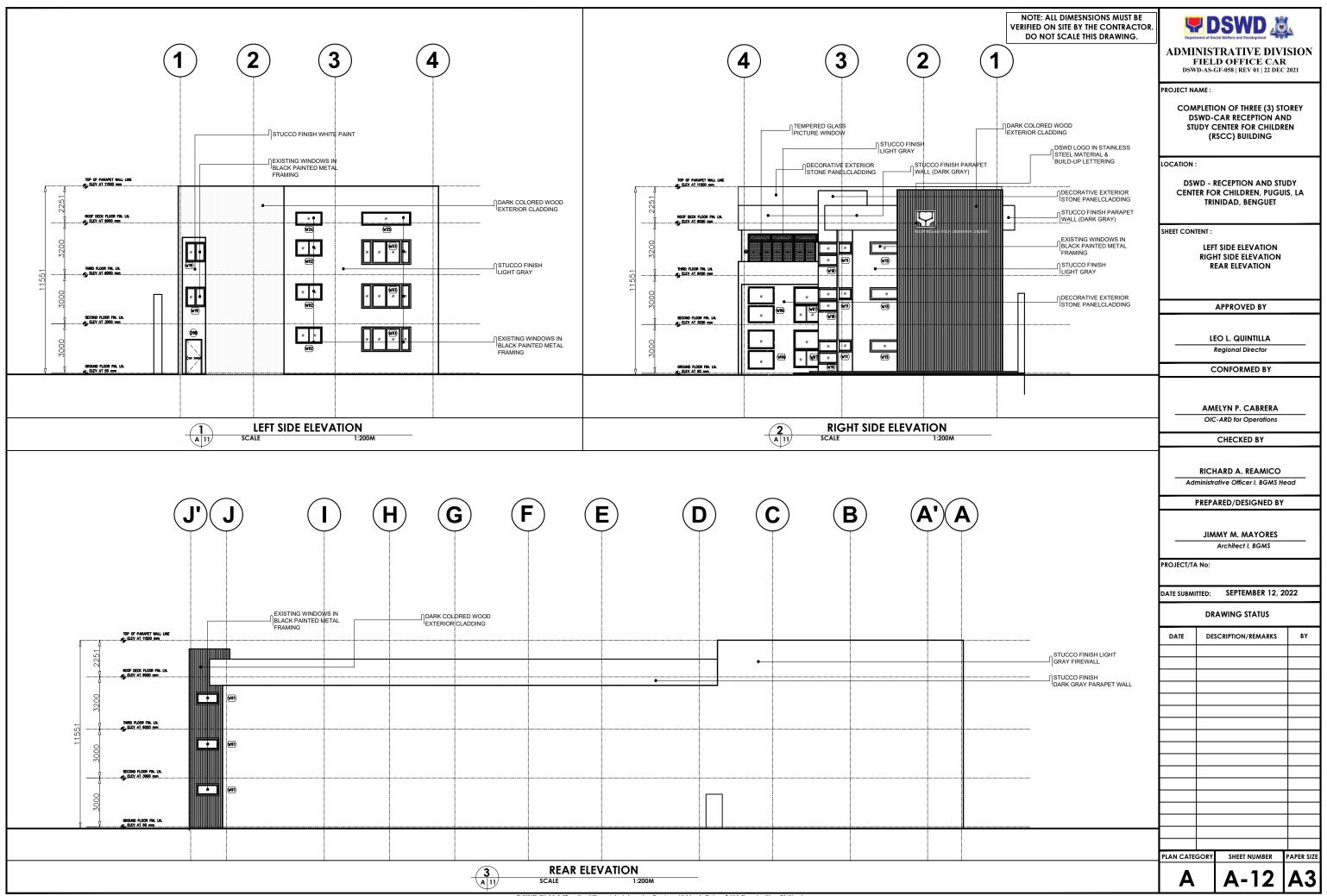
NOTE: ALL DIMESNSIONS MUST BE SWD 🙇 VERIFIED ON SITE BY THE CONTRACTOR. ADMINISTRATIVE DIVISION FIELD OFFICE CAR DSWD-AS-GF-058 | REV 01 | 22 DEC 2021 PROJECT NAME : COMPLETION OF THREE (3) STOREY DSWD-CAR RECEPTION AND STUDY CENTER FOR CHILDREN (RSCC) BUILDING LOCATION: (E)C G (H)DSWD - RECEPTION AND STUDY CENTER FOR CHILDREN, PUGUIS, LA TRINIDAD, BENGUET 47281 SHEET CONTENT: 4500 4000 4000 4500 6000 4500 6000 2200 SECOND FLOOR PLAN _∫ROOF LI 1600 2400 1600 ,2100, 2450 2450 , 2300 2595 . APPROVED BY HALLWAY VANITY AREA LEO L. QUINTILLA Regional Director FEMALE'S CONFORMED BY CLOSET AMELYN P. CABRERA HALLWAY HALLWAY OIC-ARD for Operations DIAPER CHANGING AREA CHECKED BY CONSTRUCT ROOM NON-FOOD 1985 RICHARD A. REAMICO Administrative Officer I, BGMS Head PREPARED/DESIGNED BY THERAPEUT (C ROOM 2850 6025 4300 4300 PRAYER ROOM JIMMY M. MAYORES RECORDS ROOM RECORDS VAULT Architect I, BGMS 6950 ∬ROOF LINE PROJECT/TA No: 4 SEPTEMBER 12, 2022 DATE SUBMITTED: 31100 DRAWING STATUS 4700 DATE BY DESCRIPTION/REMARKS 45563 B'

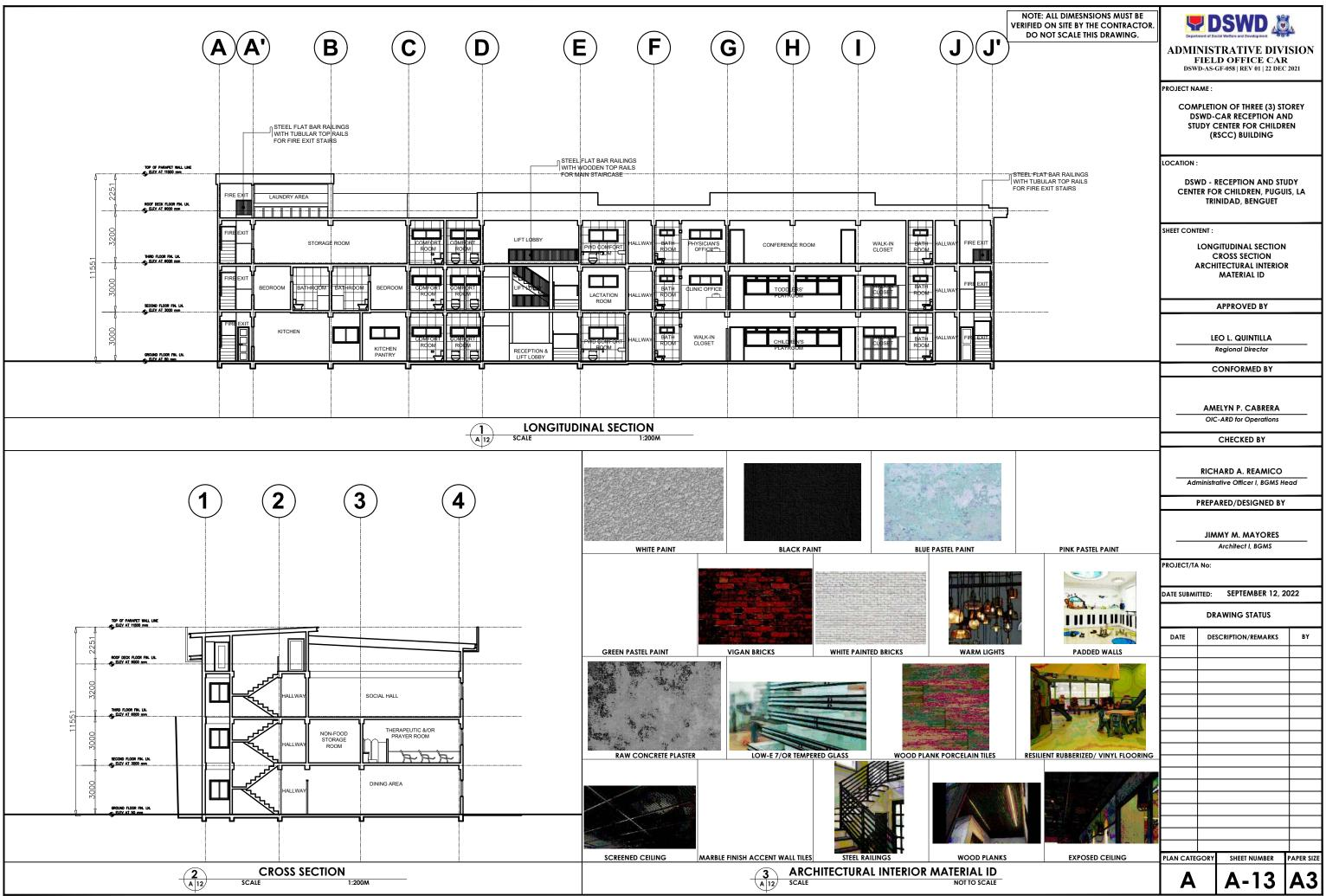
NOTE: ALL DIMESNSIONS MUST BE SWD 🗸 VERIFIED ON SITE BY THE CONTRACTOR. DO NOT SCALE THIS DRAWING. ADMINISTRATIVE DIVISION FIELD OFFICE CAR DSWD-AS-GF-058 | REV 01 | 22 DEC 2021 PROJECT NAME : COMPLETION OF THREE (3) STOREY DSWD-CAR RECEPTION AND STUDY CENTER FOR CHILDREN (RSCC) BUILDING (\mathbf{B}) D \mathbf{G} HLOCATION: DSWD - RECEPTION AND STUDY CENTER FOR CHILDREN, PUGUIS, LA TRINIDAD, BENGUET 47281 4750 4500 4500 4000 4000 6000 2200 4500 6000 SHEET CONTENT: THIRD FLOOR PLAN ROOF LINE APPROVED BY HALLWAY ADDITIONAL STORAGE LINEN STORAGE OPEN BELOW LEO L. QUINTILLA Regional Director NURSE STATION ADOPTIVE PARENTS CONFERENCE ROOM CONFORMED BY 各各各 ₩ AMELYN P. CABRERA 10 PASSOVER COUNTER 1981 OIC-ARD for Operations ₩ & KITCHEN PANTRY MUSIC ROOM 160 **B** CHECKED BY 00000000 RICHARD A. REAMICO Administrative Officer I, BGMS Head 4200 3187 ___ ROOF LINE 2812 4300 SOCIAL HALL SOCIAL HALL EXTENSION (BALCONY) PREPARED/DESIGNED BY 13700 30200 JIMMY M. MAYORES 5524 Architect I, BGMS PROJECT/TA No: 4950 9900 4500 SEPTEMBER 12, 2022 DATE SUBMITTED: 15300 DRAWING STATUS DATE BY DESCRIPTION/REMARKS В' PLAN CATEGOR THIRD FLOOR PLAN **A3 A-8** SCALE 1.200%

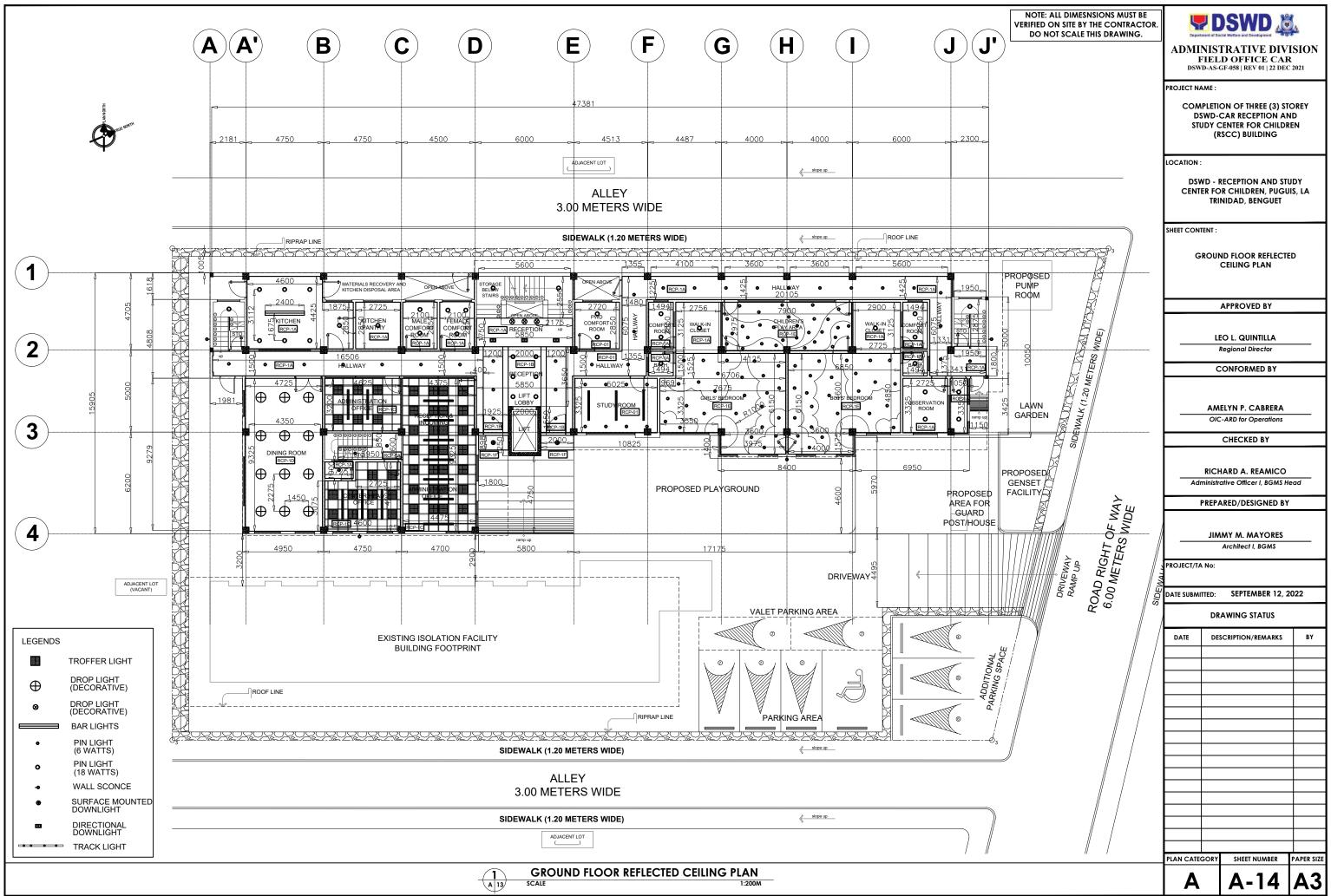
W DSWD NOTE: ALL DIMESNSIONS MUST BE VERIFIED ON SITE BY THE CONTRACTOR. DO NOT SCALE THIS DRAWING. ADMINISTRATIVE DIVISION FIELD OFFICE CAR DSWD-AS-GF-058 | REV 01 | 22 DEC 2021 PROJECT NAME : COMPLETION OF THREE (3) STOREY DSWD-CAR RECEPTION AND STUDY CENTER FOR CHILDREN (RSCC) BUILDING (\mathbf{H}) \mathbf{G} LOCATION: DSWD - RECEPTION AND STUDY CENTER FOR CHILDREN, PUGUIS, LA 47281 TRINIDAD, BENGUET 4500 6000 4500 4500 4000 6000 2200 SHEET CONTENT: ROOF DECK PLAN 7175 4750 APPROVED BY 4166 LEO L. QUINTILLA ROOF DECK (LAUNDRY AREA) Regional Director OVERHEAD CONFORMED BY WATER TANK LOCATION 13850 AMELYN P. CABRERA ,1981, OIC-ARD for Operations CHECKED BY RICHARD A. REAMICO Administrative Officer I, BGMS Head 8000 PREPARED/DESIGNED BY JIMMY M. MAYORES Architect I, BGMS PROJECT/TA No: 6300 5100 16200 29300 SEPTEMBER 12, 2022 DATE SUBMITTED: DRAWING STATUS DATE BY DESCRIPTION/REMARKS B' PLAN CATEGOR 1 A 8 **ROOF DECK PLAN A-9 A3** SCALE 1.200M

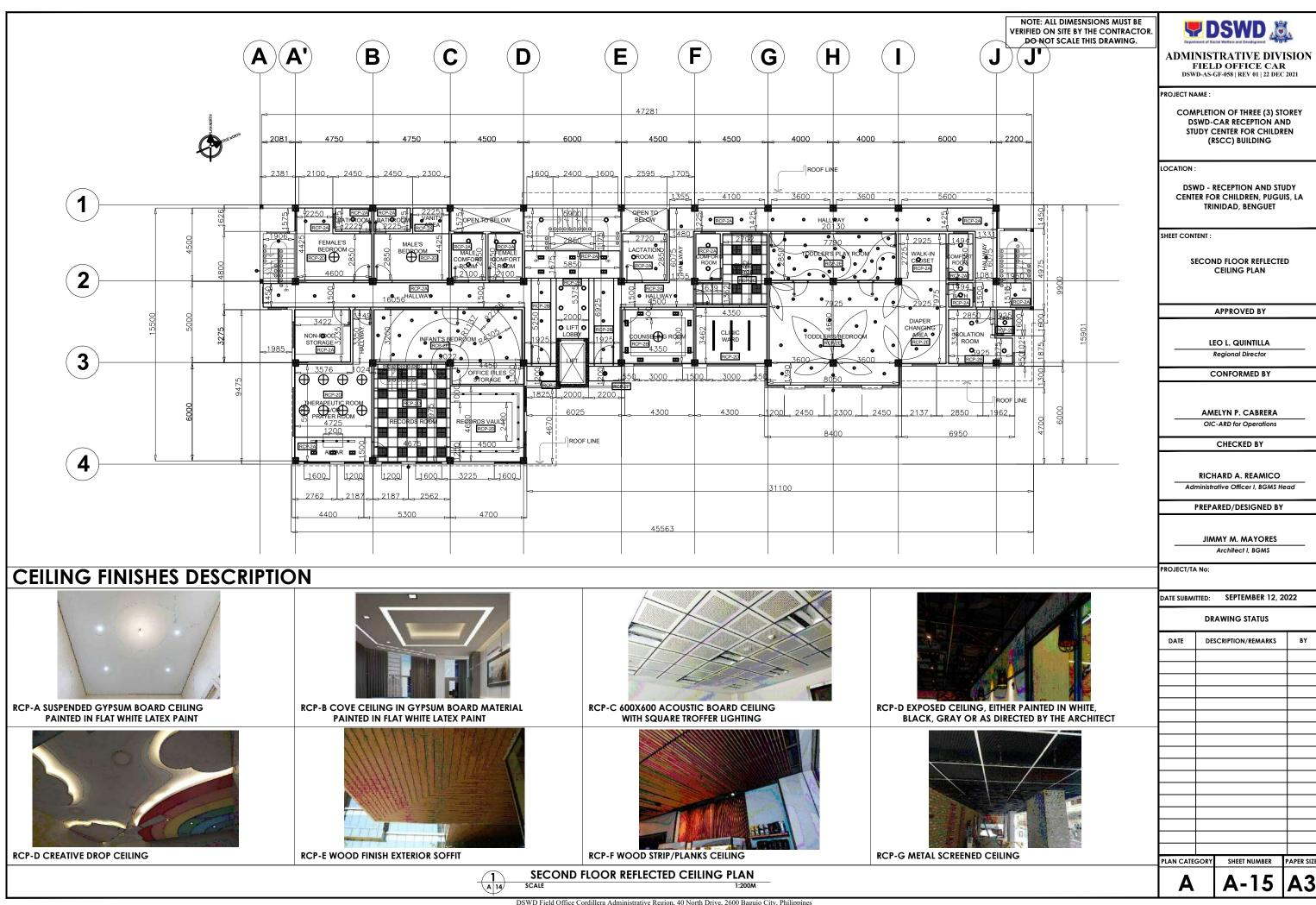
W DSWD NOTE: ALL DIMESNSIONS MUST BE VERIFIED ON SITE BY THE CONTRACTOR. DO NOT SCALE THIS DRAWING. ADMINISTRATIVE DIVISION FIELD OFFICE CAR DSWD-AS-GF-058 | REV 01 | 22 DEC 2021 PROJECT NAME : COMPLETION OF THREE (3) STOREY DSWD-CAR RECEPTION AND STUDY CENTER FOR CHILDREN (RSCC) BUILDING C \mathbf{E} G(H)LOCATION: DSWD - RECEPTION AND STUDY CENTER FOR CHILDREN, PUGUIS, LA TRINIDAD, BENGUET 47281 SHEET CONTENT: 4500 4500 4000 2200 6000 4500 4000 6000 **ROOF PLAN** APPROVED BY LEO L. QUINTILLA Regional Director CONFORMED BY AMELYN P. CABRERA OIC-ARD for Operations CHECKED BY RICHARD A. REAMICO Administrative Officer I, BGMS Head PREPARED/DESIGNED BY JIMMY M. MAYORES Architect I, BGMS PROJECT/TA No: 6300 5100 7700 16200 29300 SEPTEMBER 12, 2022 DATE SUBMITTED: DRAWING STATUS DATE BY DESCRIPTION/REMARKS PLAN CATEGORY **ROOF PLAN** A-10 A3 SCALE 1.200M

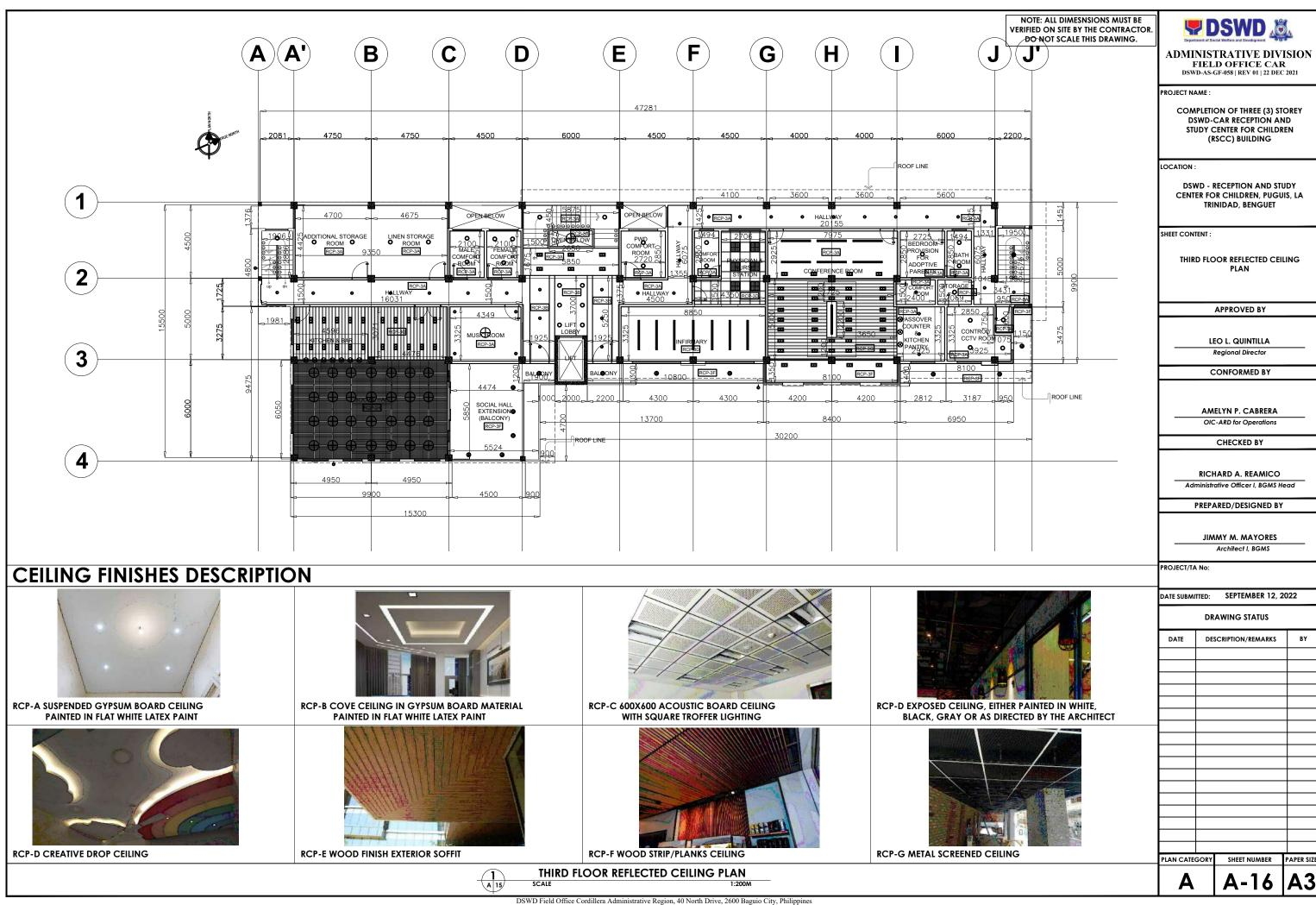


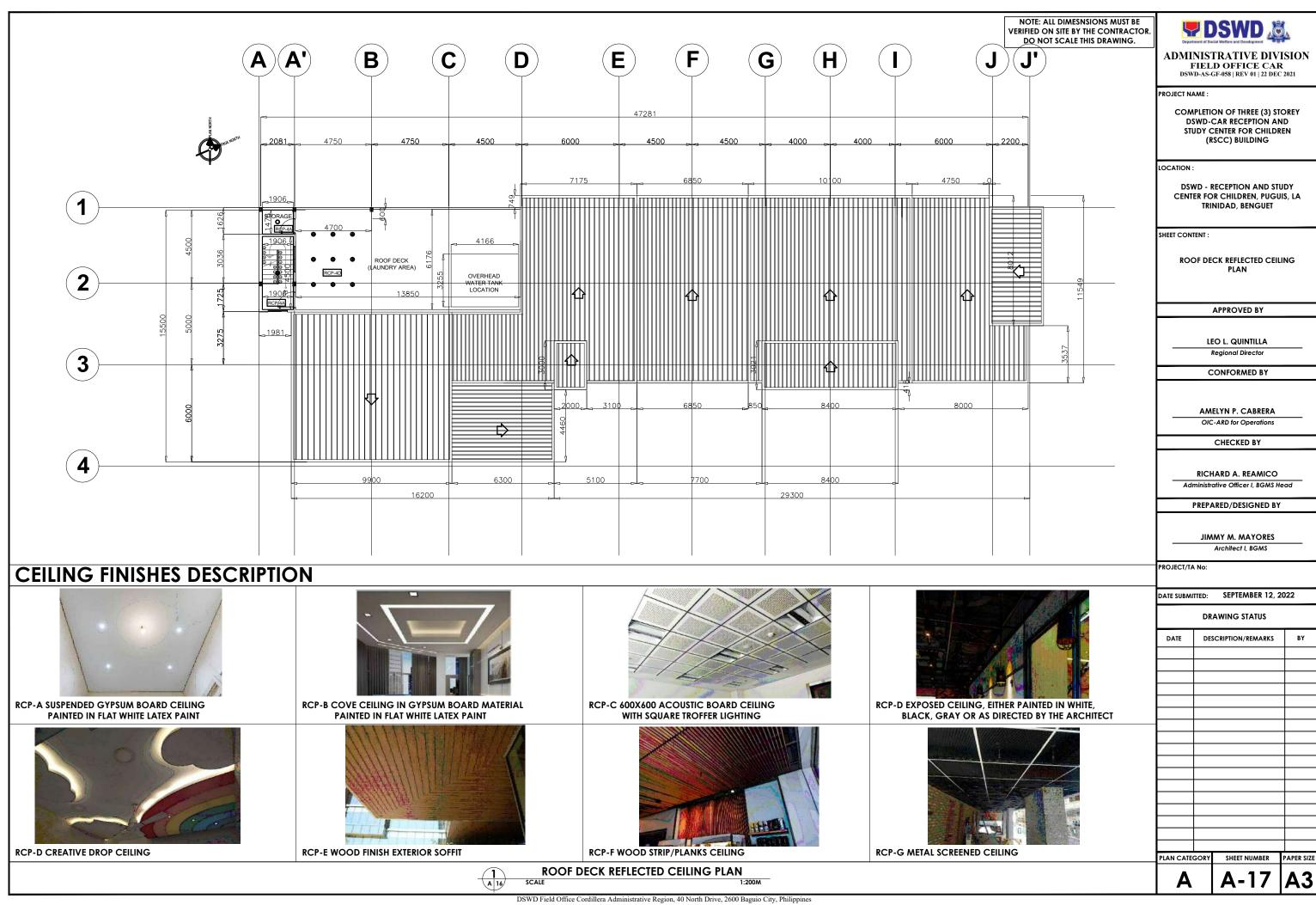


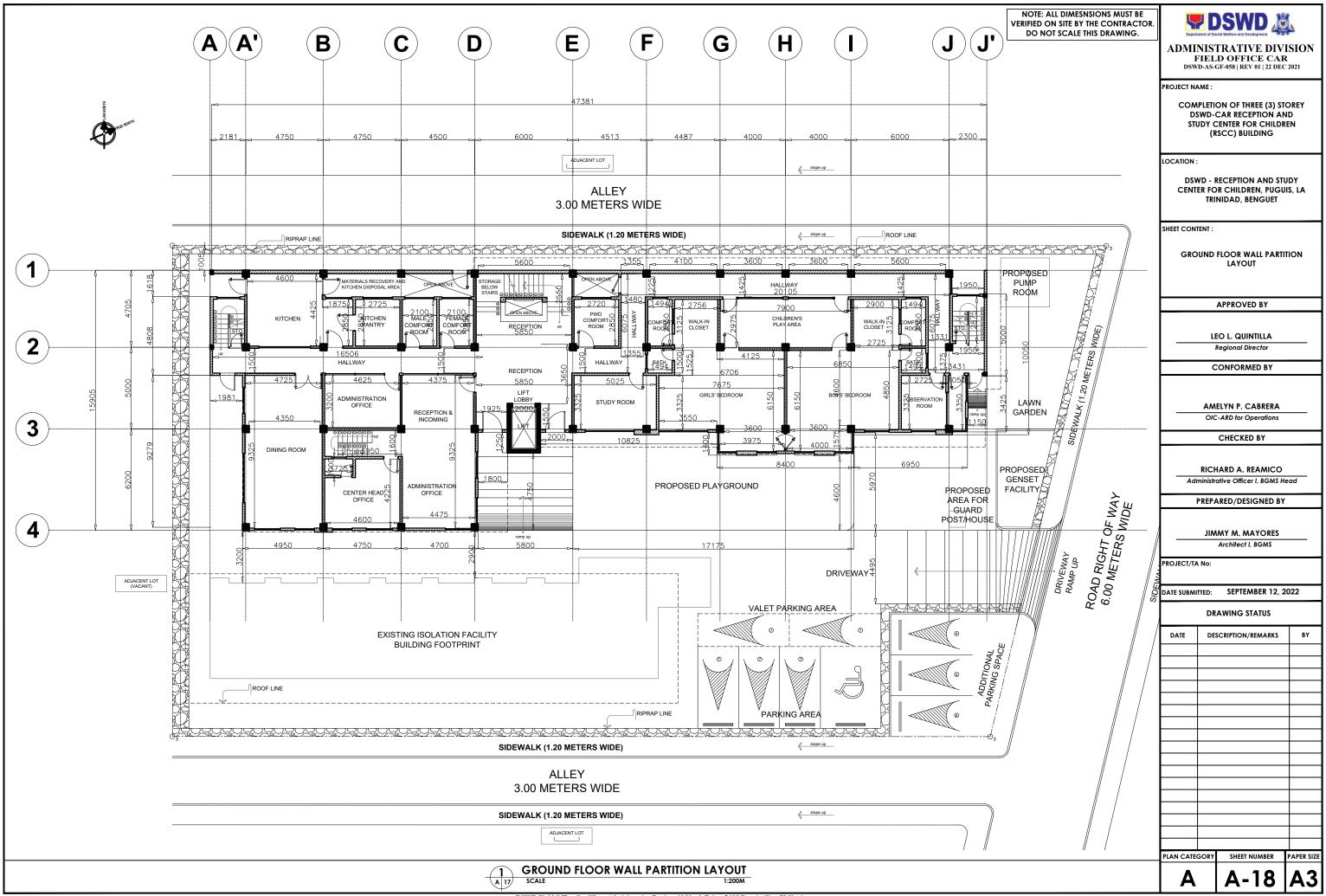


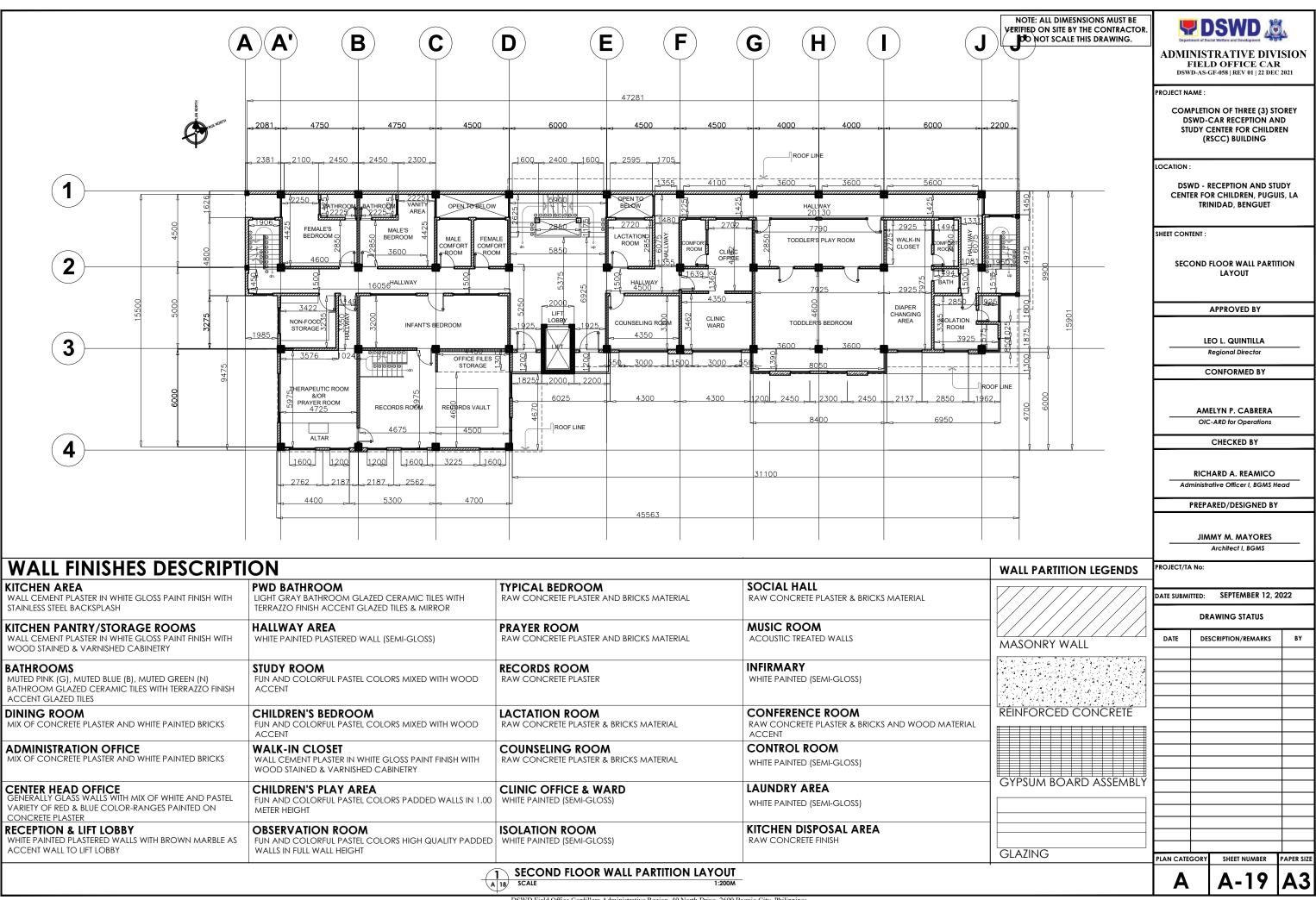


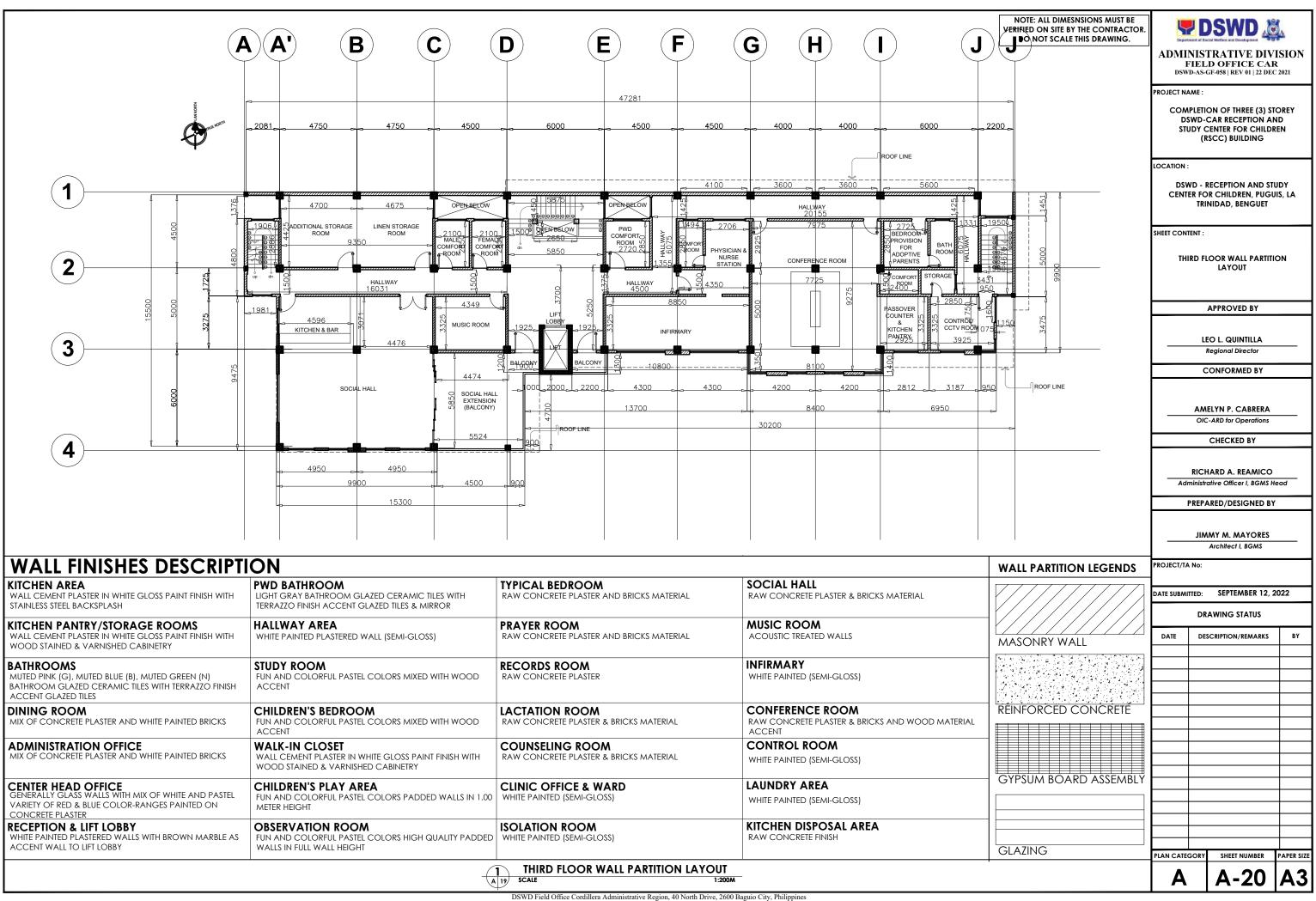


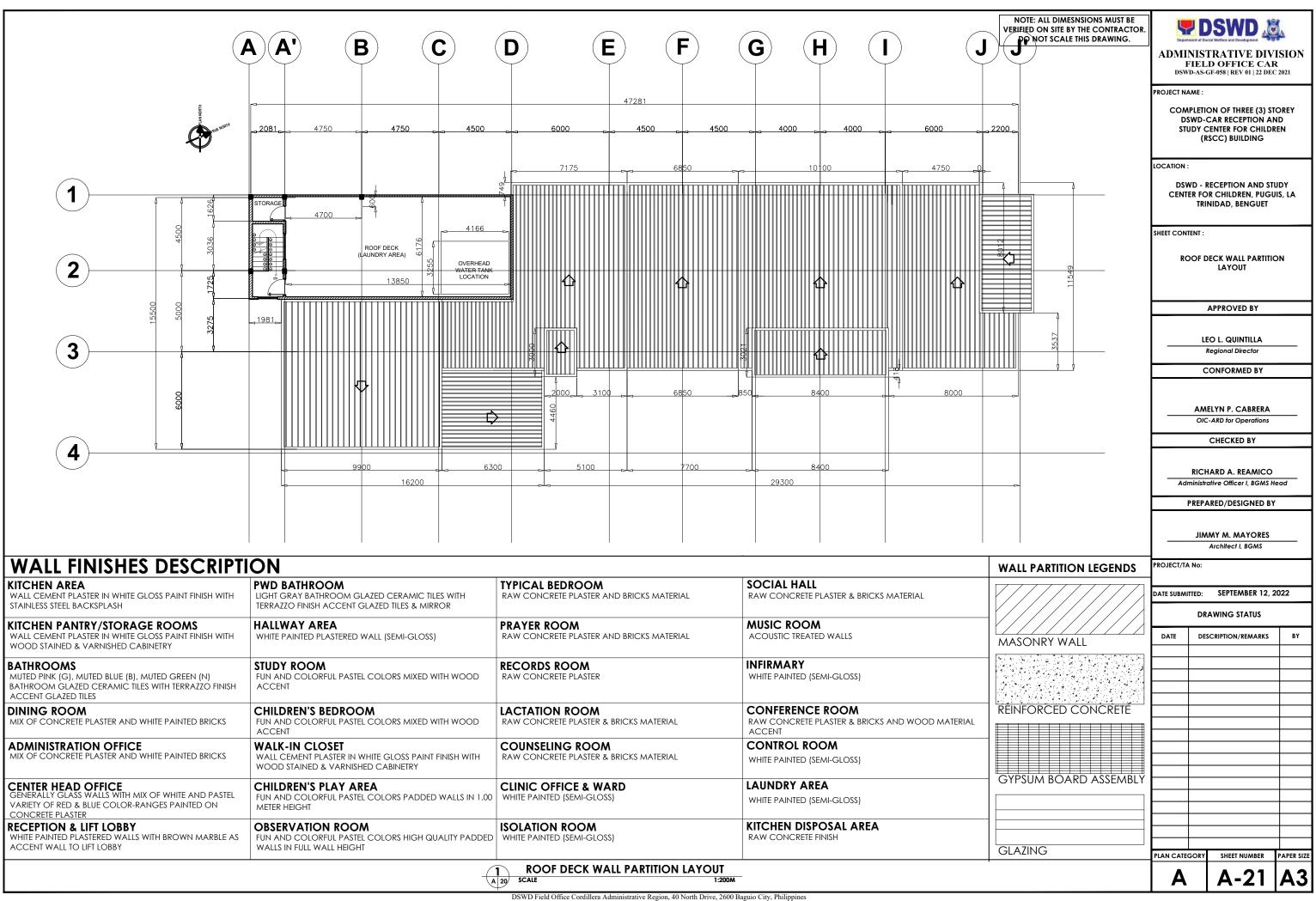


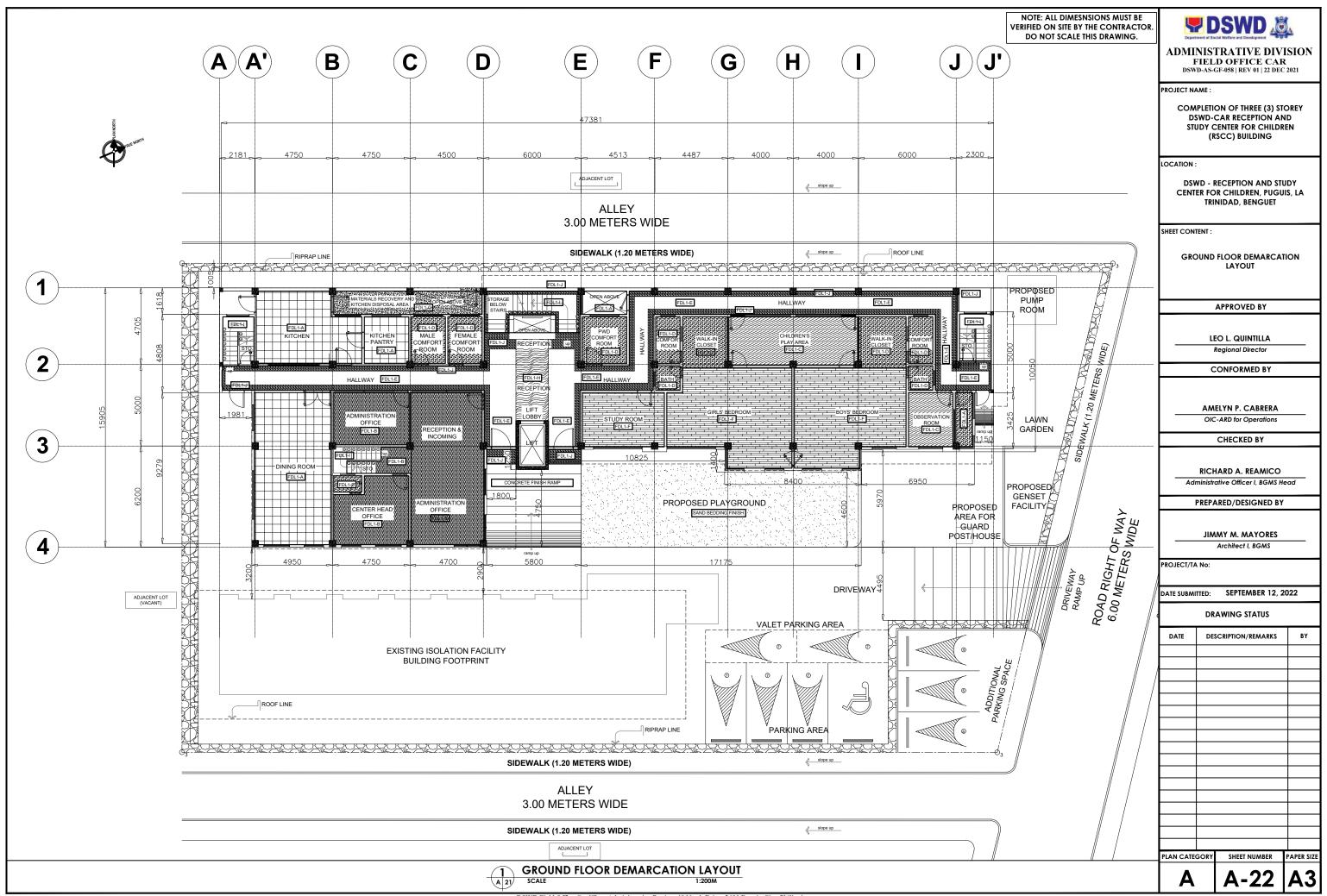


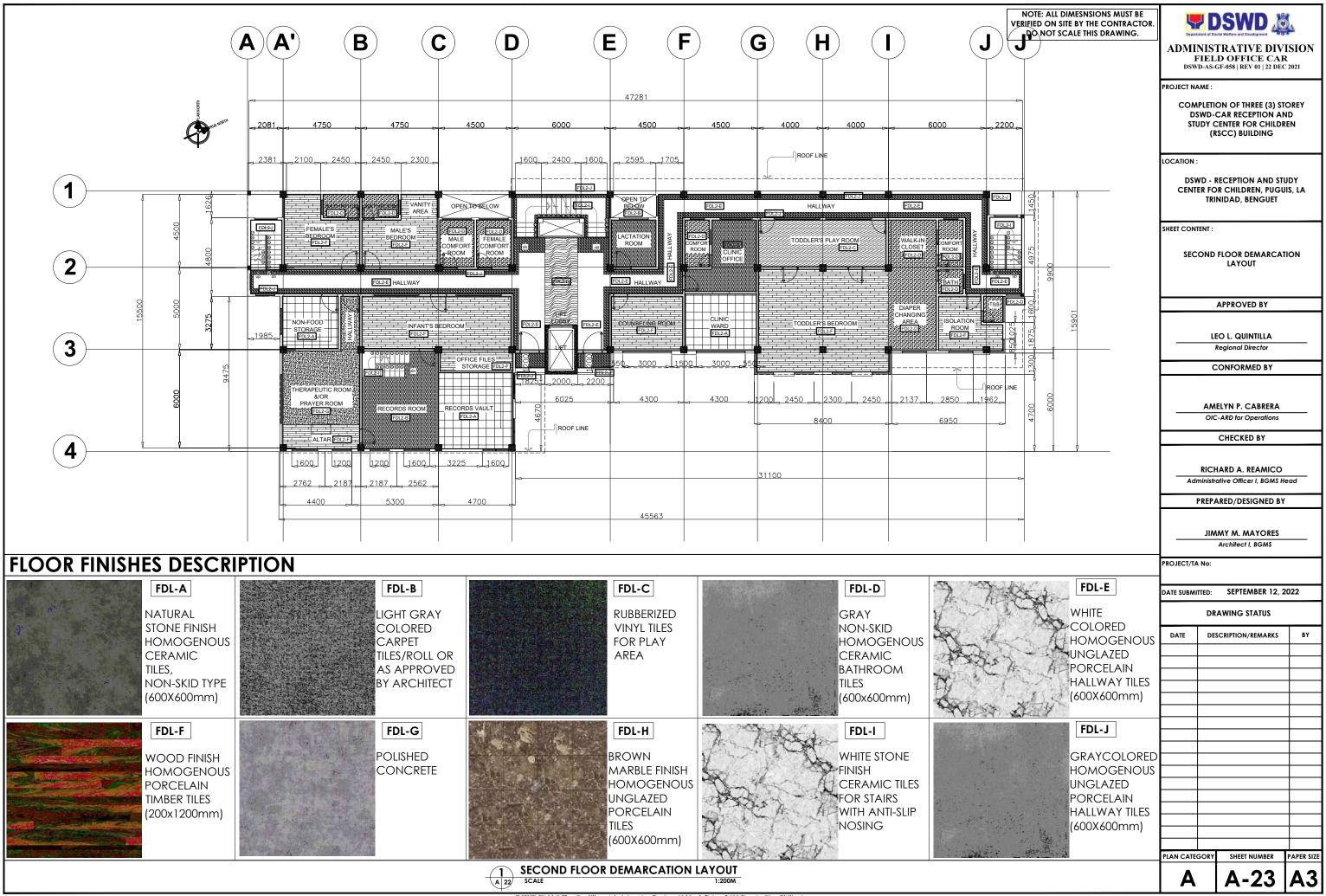


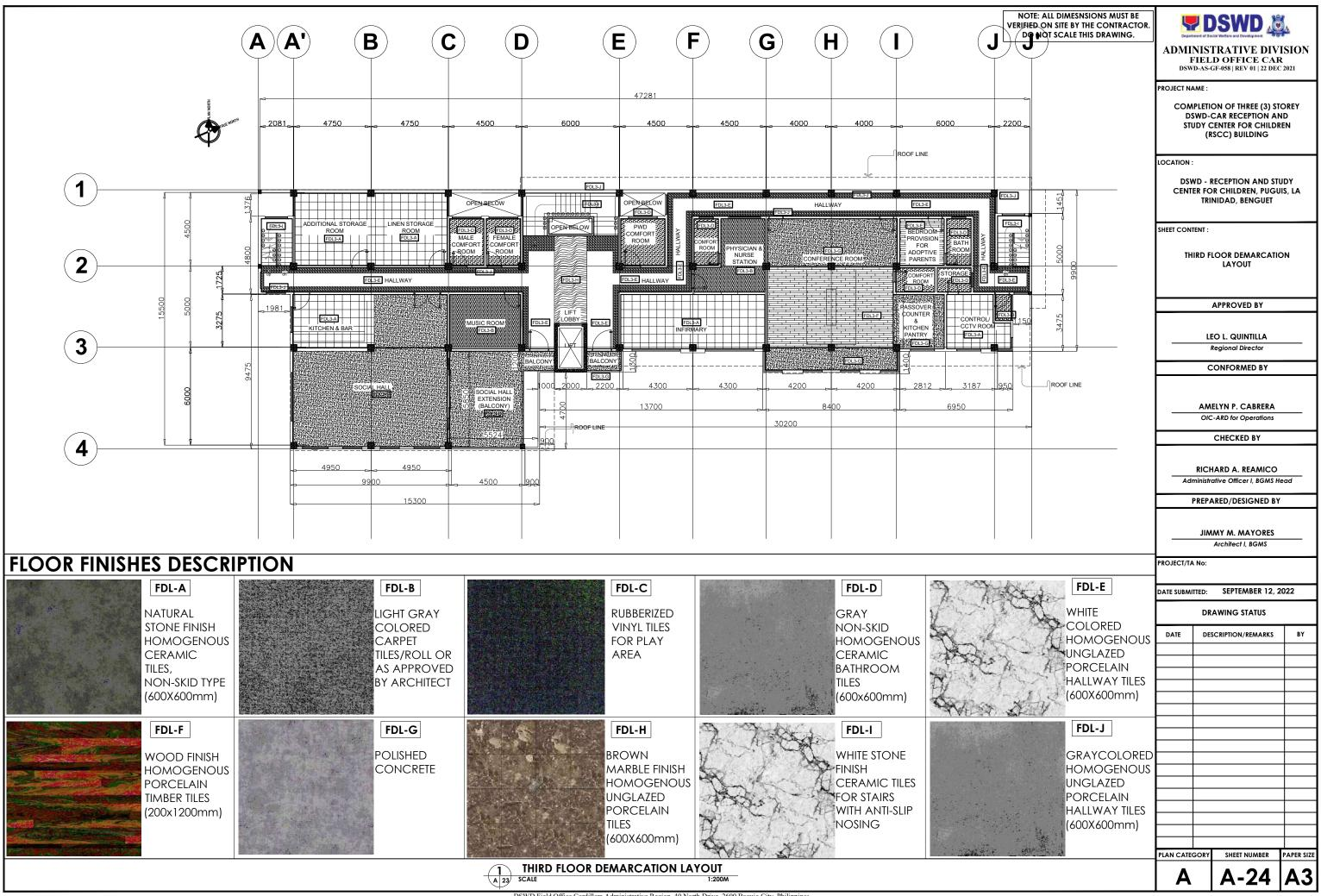











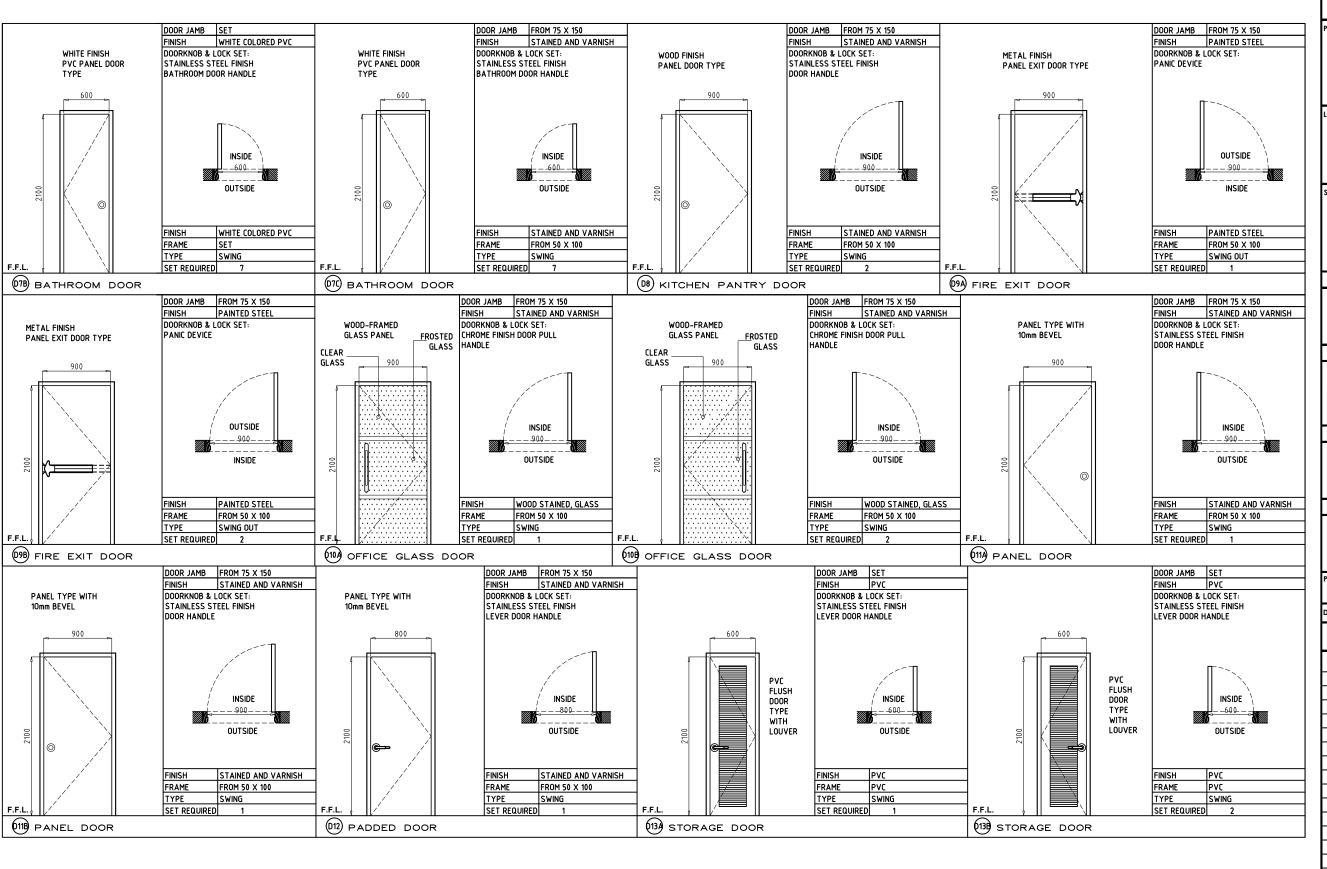




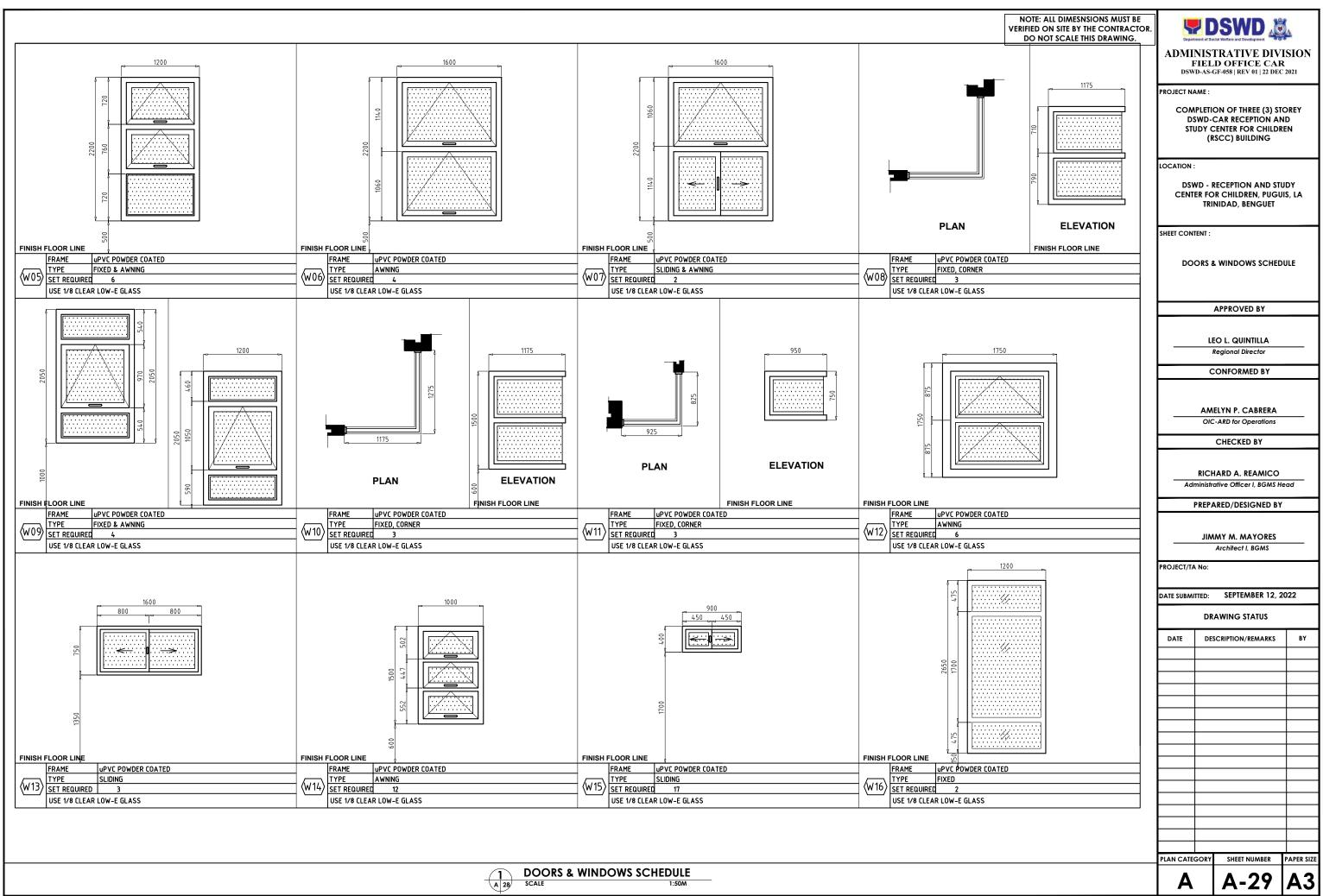
NOTE: ALL DIMESNSIONS MUST BE SWD 🙇 VERIFIED ON SITE BY THE CONTRACTOR. DO NOT SCALE THIS DRAWING. ADMINISTRATIVE DIVISION FIELD OFFICE CAR DOOR JAMB FROM 75 X 150 BLOW-E STAINED & VARNISH WOOD FINISH STAINED AND VARNISH STAINED AND VARNISH STAINED AND VARNISH PROJECT NAME . WOOD FINISH DOORKNOB & LOCK SET: DOORKNOB & LOCK SET: DOORKNOB & LOCK SET **FINISH** STAINLESS STEEL PLATE STAINLESS STEEL PLATE CHROME FINISH DOOR PULL STAINLESS STEEL FINISH **COMPLETION OF THREE (3) STOREY** l LOW-E &LOW-E WOOD FINISH CLEAR WITH GLASS DOOR LOCK HANDLE LEVER DOOR HANDLE DSWD-CAR RECEPTION AND ĞLASS 1600 GLASS STUDY CENTER FOR CHILDREN 800 (RSCC) BUILDING INSIDE LOCATION : DSWD - RECEPTION AND STUDY INSIDE INSIDE INSIDE CENTER FOR CHILDREN, PUGUIS, LA _ 4200_ 1200 _800_ TRINIDAD, BENGUET OUTSIDE OUTSIDE OUTSIDE OUTSIDE SHEET CONTENT : WOOD STAINED &GLASS FINISH STAINED AND VARNISH FINISH STAINED AND VARNISH FINISH FINISH GLASS LOT PLAN FROM 50 X 100 FRAMELESS FRAME FRAME FROM 50 X 100 FRAME FRAME FROM 50 X 100 TECHNICAL DESCRIPTION TYPE TYPE TYPE SWING YPE SWING **SWING** SWING SET REQUIRED SET REQUIRED SET REQUIRE SET REQUIRED (B) KITCHEN HALF LITE DOOR (DIA) MAIN DOOR A (D1B) MAIN DOOR B (D2) DINING GLASS DOOR APPROVED BY DOOR JAMB FROM 75 X 150 DOOR JAMB FROM 75 X 150 DOOR JAMB FROM 75 X 150 DOOR JAMB FROM 75 X 150
FINISH STAINED AND VARNISH STAINED AND VARNISH STAINED AND VARNISH FINISH STAINED AND VARNISH FINISH FINISH DOORKNOB & LOCK SET: DOORKNOB & LOCK SET: DOORKNOB & LOCK SET: DOORKNOB & LOCK SET: WOOD WOOD WOOD WOOD LEO L. QUINTILLA STAINLESS STEEL FINISH STAINLESS STEEL FINISH STAINLESS STEEL FINISH STAINLESS STEEL FINISH CLEAR CLEAR CLEAR CLEAR LEVER DOOR HANDLE LEVER DOOR HANDLE LEVER DOOR HANDLE LEVER DOOR HANDLE Regional Director GLASS GLASS CONFORMED BY AMELYN P. CABRERA INSIDE INSIDE INSIDE INSIDE OIC-ARD for Operations __800__ _ _800_ _ __800__ CHECKED BY OUTSIDE OUTSIDE OUTSIDE OUTSIDE 100 RICHARD A. REAMICO Administrative Officer I, BGMS Head STAINED AND VARNISH STAINED AND VARNISH STAINED AND VARNISH STAINED AND VARNISH FINISH FINISH FINISH FINISH FRAME FRAME FROM 50 X 100 FRAME FROM 50 X 100 FRAME FROM 50 X 100 FROM 50 X 100 PREPARED/DESIGNED BY TYPE SWING TYPE SWING TYPE SWING TYPE SWING SET REQUIRED SET REQUIRED SET REQUIRED SET REQUIRE (48) HALF LITE DOOR (5A) PLAYROOM OBSERVATION DOOR (05B) OBSERVATION DOOR (44) HALF LITE DOOR JIMMY M. MAYORES DOOR JAMB FROM 75 X 150 Architect I, BGMS FINISH STAINED AND VARNISH FINISH STAINED AND VARNISH PANEL TYPE WITH 10mm FINISH STAINED AND VARNISH PANEL TYPE WITH 10mm FINISH STAINED AND VARNISH PANEL TYPE WITH DOORKNOB & LOCK SET: PANEL TYPE WITH DOORKNOB & LOCK SET: REVEL & DOORKNOB & LOCK SET: RFVFI & DOORKNOB & LOCK SET: PROJECT/TA No: BRASS FINISH SIGNAGE & BRASS FINISH SIGNAGE STAINLESS STEEL FINISH LEVER DOOR HANDLE 10mm BEVEL 10mm BEVEL STAINLESS STEEL FINISH STAINLESS STEEL FINISH STAINLESS STEEL FINISH STAINLESS STEEL KICK PLATE LEVER DOOR HANDLE LEVER DOOR HANDLE LEVER DOOR HANDLE SEPTEMBER 12, 2022 DATE SUBMITTED: **DRAWING STATUS** DATE DESCRIPTION/REMARKS INSIDE INSIDE INSIDE INSIDE _ 900_ - 200 - 900 --_800_ OUTSIDE OUTSIDE OUTSIDE OUTSIDE STAINED AND VARNISH STAINED AND VARNISH STAINED AND VARNISH STAINED AND VARNISH FROM 50 X 100 FROM 50 X 100 FROM 50 X 100 FRAME FRAME FRAME FRAME FROM 50 X 100 TYPE SWING TYPE TYPE SWING TYPE SWING SWING SET REQUIRED (050) GIRLS' BEDROOM DOOR (50) BOYS' BEDROOM DOOR (M) PWD BATHROOM DOOR (07A) BATHROOM DOOR PLAN CATEGOR SHEET NUMBER **DOORS & WINDOWS SCHEDULE** A-26 1:50M DSWD Field Office Cordillera Administrative Region, 40 North Drive, 2600 Baguio City, Philippines

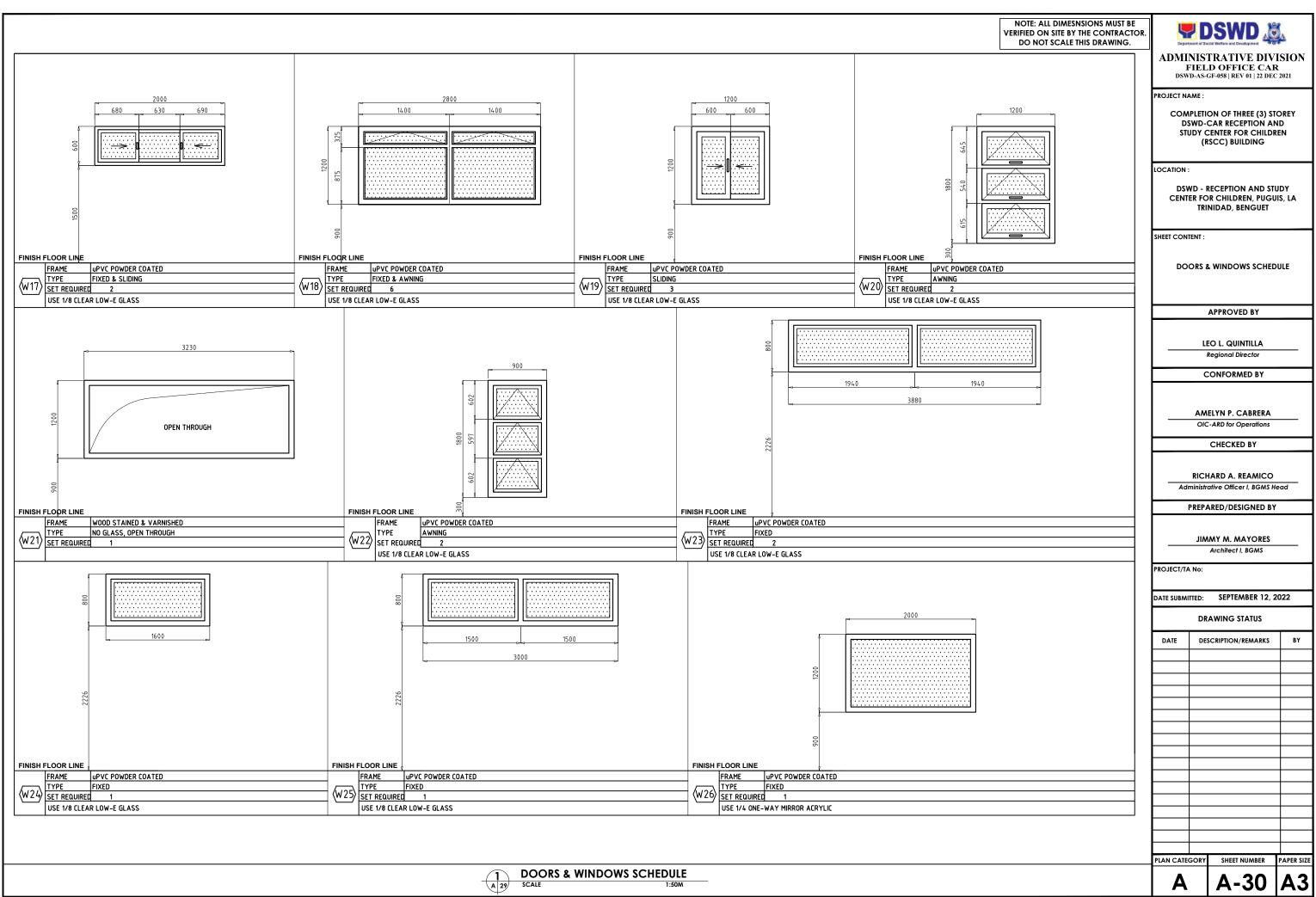
NOTE: ALL DIMESNSIONS MUST BE P DSWD 🙇 VERIFIED ON SITE BY THE CONTRACTOR. DO NOT SCALE THIS DRAWING. ADMINISTRATIVE DIVISION FIELD OFFICE CAR DSWD-AS-GF-058 | REV 01 | 22 DEC 2021 PROJECT NAME . DOOR JAMB FROM 75 X 150 FINISH PAINTED STEEL **COMPLETION OF THREE (3) STOREY** DOORKNOB & LOCK SET: DSWD-CAR RECEPTION AND PANIC DEVICE STUDY CENTER FOR CHILDREN (RSCC) BUILDING LOCATION : DSWD - RECEPTION AND STUDY CENTER FOR CHILDREN, PUGUIS, LA OUTSIDE TRINIDAD, BENGUET _ _ 900 _ _ _ INSIDE SHEET CONTENT: **DOORS & WINDOWS SCHEDULE** PAINTED STEEL FINISH FROM 50 X 100 FRAME TYPE SWING OUT SET REQUIRED APPROVED BY DOOR JAMB FROM 75 X 150 FINISH STAINED AND VARNISH LEO L. QUINTILLA DOORKNOB & LOCK SET: Regional Director STAINLESS STEEL FINISH DOOR HANDLE CONFORMED BY AMELYN P. CABRERA OIC-ARD for Operations INSIDE CHECKED BY - 900_ OUTSIDE RICHARD A. REAMICO 0 Administrative Officer I, BGMS Head FINISH STAINED AND VARNISH PREPARED/DESIGNED BY FRAME FROM 50 X 100 SWING SET REQUIRED JIMMY M. MAYORES Architect I, BGMS DOOR JAMB SET PROJECT/TA No: PVC FINISH DOORKNOB & LOCK SET: STAINLESS STEEL FINISH SEPTEMBER 12, 2022 DATE SUBMITTED: LEVER DOOR HANDLE **DRAWING STATUS** DATE DESCRIPTION/REMARKS FLUSH INSIDE TYPE _600__ OUTSIDE FINISH PVC PVC FRAME SWING TYPE SET REQUIRED

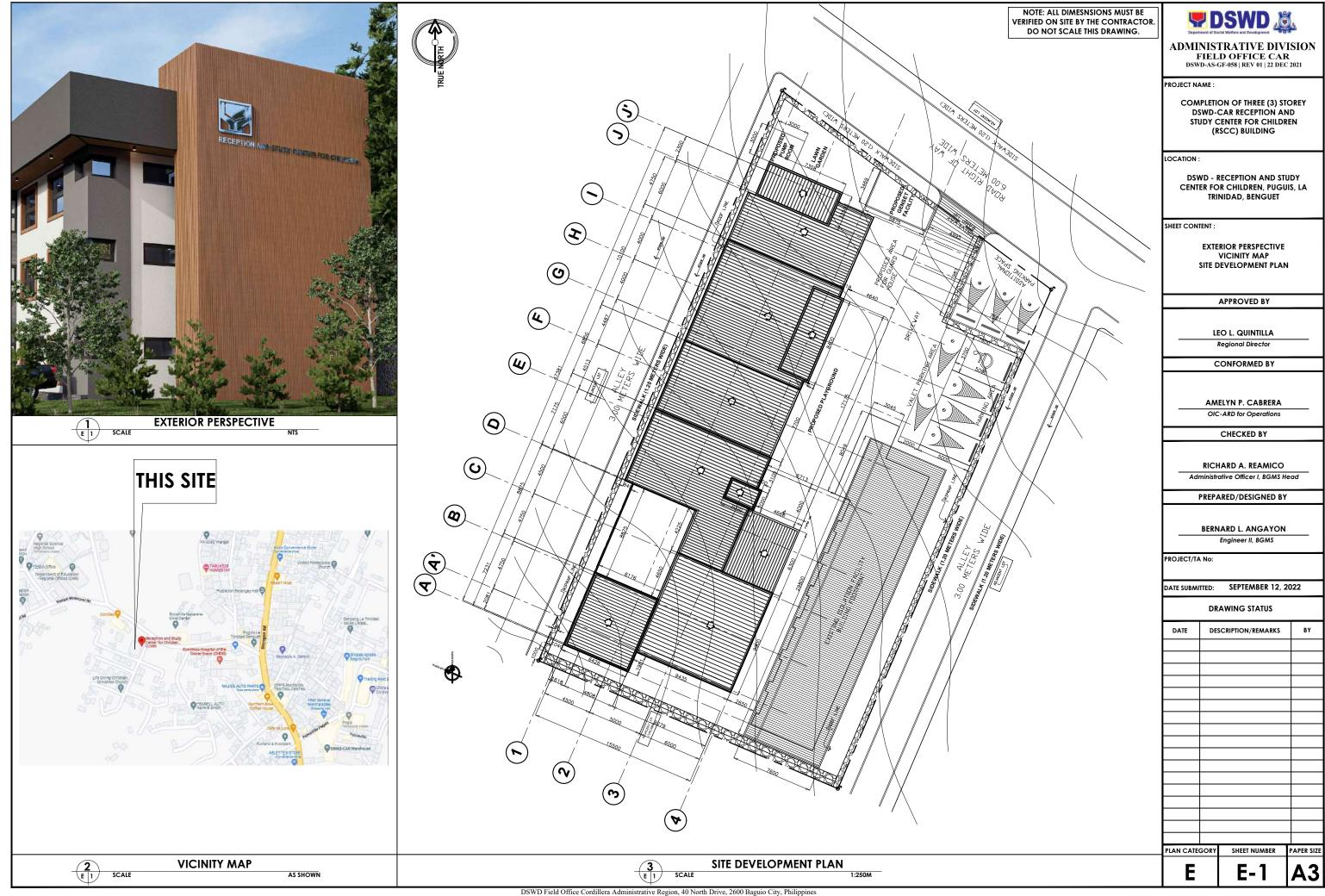
PLAN CATEGOR

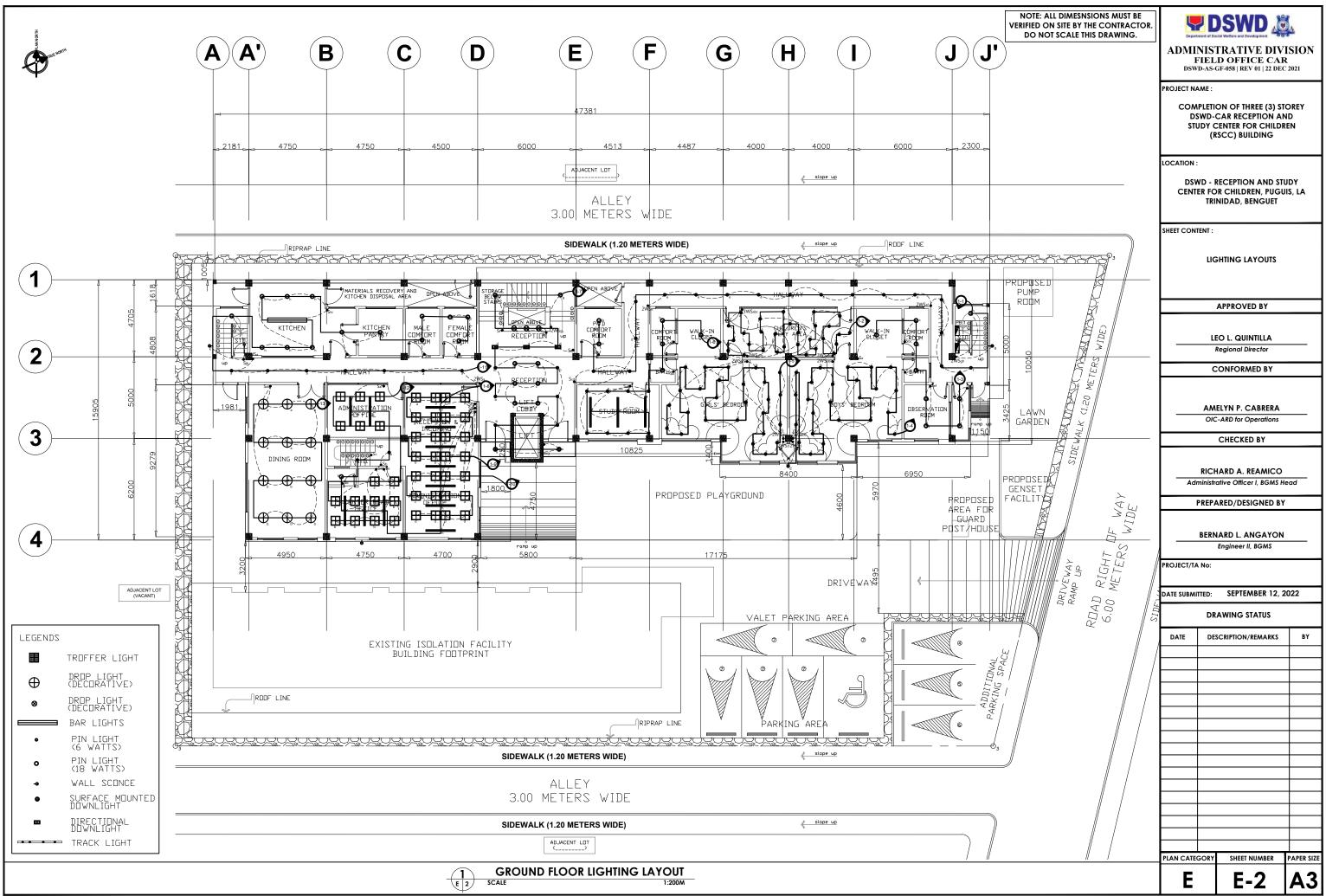


NOTE: ALL DIMESNSIONS MUST BE SWD 🙇 VERIFIED ON SITE BY THE CONTRACTOR. DO NOT SCALE THIS DRAWING. ADMINISTRATIVE DIVISION FIELD OFFICE CAR DSWD-AS-GF-058 | REV 01 | 22 DEC 2021 DOOR JAMB FROM 75 X 150 5600 BLACK ANODIZED ALUMINUM FINISH PROJECT NAME . 2800 DOORKNOB & LOCK SET: 1400 1400 1400 1400 STAINLESS STEEL FINISH COMPLETION OF THREE (3) STOREY SLIDING DOOR HANDLE & LOCK USE 1/8 LOW-E DSWD-CAR RECEPTION AND STUDY CENTER FOR CHILDREN (RSCC) BUILDING LOCATION: DSWD - RECEPTION AND STUDY CENTER FOR CHILDREN, PUGUIS, LA USE 1/4 TRINIDAD, BENGUET LOW-E GLASS SHEET CONTENT: BLACKANODIZED ALUMINUM, \$ LOW-E GLASS FINISH FRAME BLACKANODIZED ALUMINUM **DOORS & WINDOWS SCHEDULE** TYPE SLIDING E.E.L. SET REQUIRED 014 SLIDING DOOR DOOR JAMB FROM 75 X 150 DOOR JAMB FROM 75 X 150 DOOR JAMB FROM 75 X 150 APPROVED BY STAINED AND VARNISH FINISH STAINED AND VARNISH FINISH STAINED AND VARNISH SOLID TYPE WITH DOORKNOB & LOCK SET: SOLID TYPE WITH DOORKNOB & LOCK SET: PANEL TYPE WITH DOORKNOB & LOCK SET: STAINLESS STEEL FINISH LEVER DOOR HANDLE STAINLESS STEEL FINISH LEVER DOOR HANDLE STAINLESS STEEL FINISH DOOR HANDLE 10mm BEVEL 10mm BEVEL 10mm BEVEL LEO L. QUINTILLA Regional Director CONFORMED BY AMELYN P. CABRERA INSIDE INSIDE INSIDE OIC-ARD for Operations _ _800_ -_800__ _800_ CHECKED BY OUTSIDE OUTSIDE OUTSIDE RICHARD A. REAMICO FINISH STAINED AND VARNISH FINISH STAINED AND VARNISH FINISH STAINED AND VARNISH Administrative Officer I, BGMS Head FRAME FROM 50 X 100 FRAME FROM 50 X 100 FRAME FROM 50 X 100 SWING PREPARED/DESIGNED BY TYPE TYPE SWING TYPE SWING SET REQUIRED SET REQUIRED SET REQUIRED (15) CONFERENCE ROOM DOOR (158) CONFERENCE ROOM DOOR (D16) ACCESS DOOR JIMMY M. MAYORES Architect I, BGMS PROJECT/TA No: 1500 1500 800 SEPTEMBER 12, 2022 DATE SUBMITTED: DRAWING STATUS 1500 BY DATE DESCRIPTION/REMARKS STAIRS LANDING LINE FINISH FLOOR LINE FINISH FLOOR LINE FINISH FLOOR LINE uPVC POWDER COATED FRAME uPVC POWDER COATED FRAME uPVC POWDER COATED FRAME uPVC POWDER COATED FIXED TYPE SLIDING SLIDING SLIDING (W02) SET REQUIRED SET REQUIRED 6 SET REQUIRED SET REQUIRED 10 USE 1/8 CLEAR LOW-E GLASS PLAN CATEGOR **DOORS & WINDOWS SCHEDULE** SCALE 1:50M







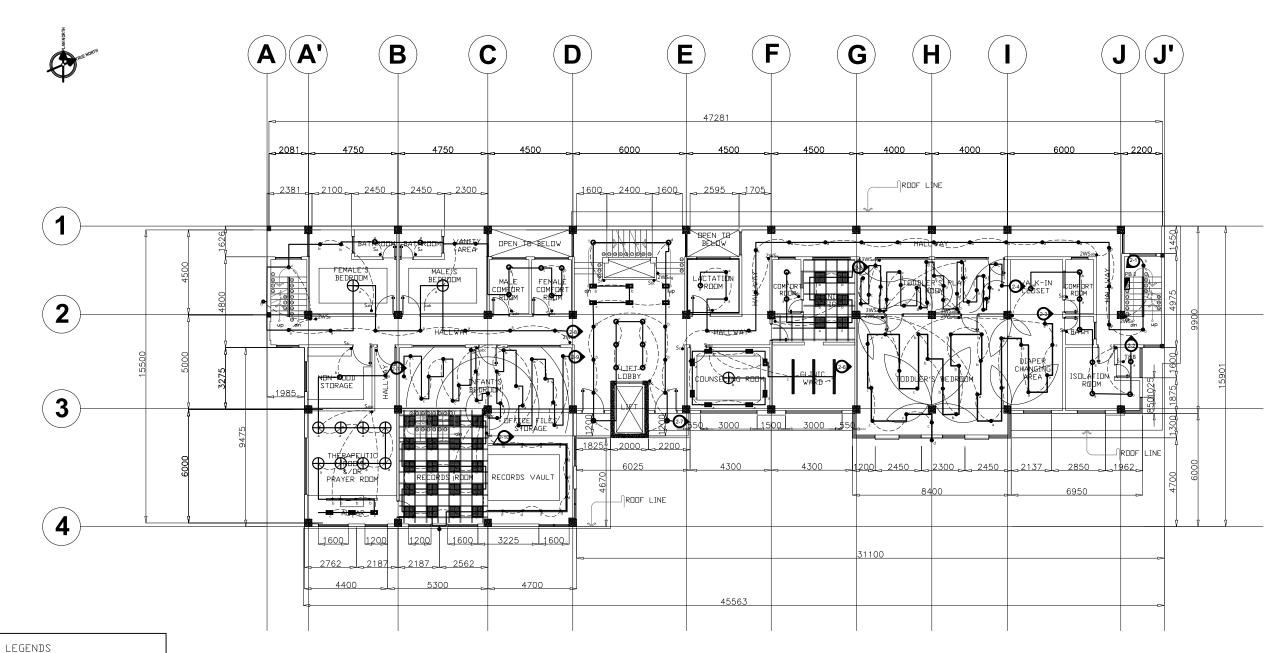


NOTE: ALL DIMESNSIONS MUST BE SWD 🗸 VERIFIED ON SITE BY THE CONTRACTOR. ADMINISTRATIVE DIVISION FIELD OFFICE CAR DSWD-AS-GF-058 | REV 01 | 22 DEC 2021 PROJECT NAME : COMPLETION OF THREE (3) STOREY DSWD-CAR RECEPTION AND STUDY CENTER FOR CHILDREN (RSCC) BUILDING LOCATION : DSWD - RECEPTION AND STUDY CENTER FOR CHILDREN, PUGUIS, LA TRINIDAD, BENGUET 2200 SHEET CONTENT: LIGHTING LAYOUTS APPROVED BY LEO L. QUINTILLA Regional Director CONFORMED BY AMELYN P. CABRERA OIC-ARD for Operations CHECKED BY ROOF RICHARD A. REAMICO Administrative Officer I, BGMS Head PREPARED/DESIGNED BY 6950 BERNARD L. ANGAYON Engineer II, BGMS PROJECT/TA No: SEPTEMBER 12, 2022 DATE SUBMITTED: DRAWING STATUS DATE DESCRIPTION/REMARKS BY

PLAN CATEGOR

E-3

A3



TROFFER LIGHT

DROP LIGHT
(DECORATIVE)

ROP LIGHT
(DECORATIVE)

BAR LIGHTS

PIN LIGHT
(6 WATTS)

PIN LIGHT
(18 WATTS)

WALL SCONCE

SURFACE MOUNTED
DOWNLIGHT
DIRECTIONAL
DOWNLIGHT

TRACK LIGHT

THIRD FLOOR LIGHTING LAYOUT

| 3 | SCALE 1:200M

NOTE: ALL DIMESNSIONS MUST BE SWD 🗸 VERIFIED ON SITE BY THE CONTRACTOR. ADMINISTRATIVE DIVISION FIELD OFFICE CAR DSWD-AS-GF-058 | REV 01 | 22 DEC 2021 PROJECT NAME : COMPLETION OF THREE (3) STOREY DSWD-CAR RECEPTION AND B C D E F G \mathbf{H} STUDY CENTER FOR CHILDREN (RSCC) BUILDING LOCATION: DSWD - RECEPTION AND STUDY 47281 CENTER FOR CHILDREN, PUGUIS, LA TRINIDAD, BENGUET 2081 4750 4500 6000 4000 4000 2200 SHEET CONTENT: ROOF LINE LIGHTING LAYOUTS APPROVED BY LINEN STORAGE PEND LEO L. QUINTILLA Regional Director CONFORMED BY _1981 AMELYN P. CABRERA OIC-ARD for Operations 3 CHECKED BY RICHARD A. REAMICO _NROOF LINE 4300 4300 4200 2812 3187 4200 SOCIAL HALL EXTENSION (BALCONY) Administrative Officer I, BGMS Head 13700 6950 PREPARED/DESIGNED BY 30200 BERNARD L. ANGAYON Engineer II, BGMS PROJECT/TA No: 4500 15300 SEPTEMBER 12, 2022 DATE SUBMITTED: DRAWING STATUS DATE BY LEGENDS DESCRIPTION/REMARKS TROFFER LIGHT DROP LIGHT (DECORATIVE) DROP LIGHT (DECORATIVE) BAR LIGHTS PIN LIGHT (6 WATTS) PIN LIGHT (18 WATTS) WALL SCONCE SURFACE MOUNTED DOWNLIGHT TRACK LIGHT PLAN CATEGOR

1.200M

A3

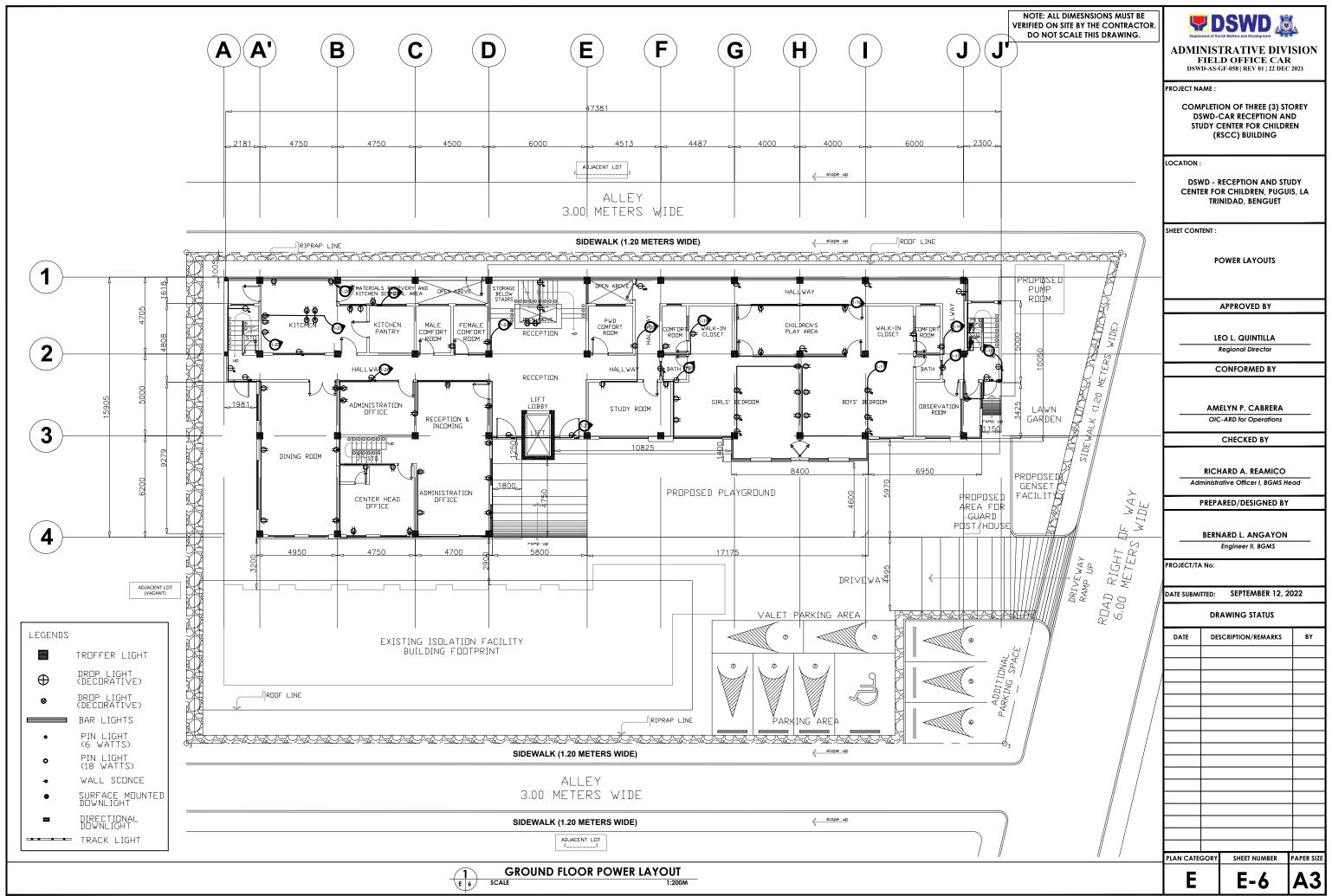
E-4

ROOF DECK LIGHTING LAYOUT

1 SCALE

STATE OF THE PART NOTE: ALL DIMESNSIONS MUST BE VERIFIED ON SITE BY THE CONTRACTOR. ADMINISTRATIVE DIVISION FIELD OFFICE CAR DSWD-AS-GF-058 | REV 01 | 22 DEC 2021 PROJECT NAME : COMPLETION OF THREE (3) STOREY E F (\mathbf{B}) G \mathbf{H} DSWD-CAR RECEPTION AND STUDY CENTER FOR CHILDREN (RSCC) BUILDING LOCATION : 47281 DSWD - RECEPTION AND STUDY CENTER FOR CHILDREN, PUGUIS, LA 2081 4750 4750 4500 6000 4500 4500 4000 4000 6000 2200 TRINIDAD, BENGUET SHEET CONTENT: LIGHTING LAYOUTS APPROVED BY ROOF DECK (LAUNDRY AREA) □VERHEAD WATER TANK LEO L. QUINTILLA LOCATION Regional Director CONFORMED BY 1981 AMELYN P. CABRERA OIC-ARD for Operations CHECKED BY 8000 RICHARD A. REAMICO Administrative Officer I, BGMS Head PREPARED/DESIGNED BY BERNARD L. ANGAYON 6300 5100 Engineer II, BGMS 16200 29300 PROJECT/TA No: SEPTEMBER 12, 2022 DATE SUBMITTED: DRAWING STATUS LEGENDS DATE DESCRIPTION/REMARKS TROFFER LIGHT DROP LIGHT (DECORATIVE) BAR LIGHTS PIN LIGHT (6 WATTS) PIN LIGHT (18 WATTS) WALL SCONCE SURFACE MOUNTED DOWNLIGHT TRACK LIGHT

PLAN CATEGOR **ROOF DECK LIGHTING LAYOUT** 1 E 5 SCALE E-5 **A3** 1.200M DSWD Field Office Cordillera Administrative Region, 40 North Drive, 2600 Baguio City, Philippines Email: focar@dswd.gov.ph Tel. Nos.: (6374) 446-5961/662-0430 | (6302) 396-6580 Mobile Nos.: (63917) 871-9893/872-0256 | (63919) 065-5365 to 68 Website: www.car.dswd.gov.ph

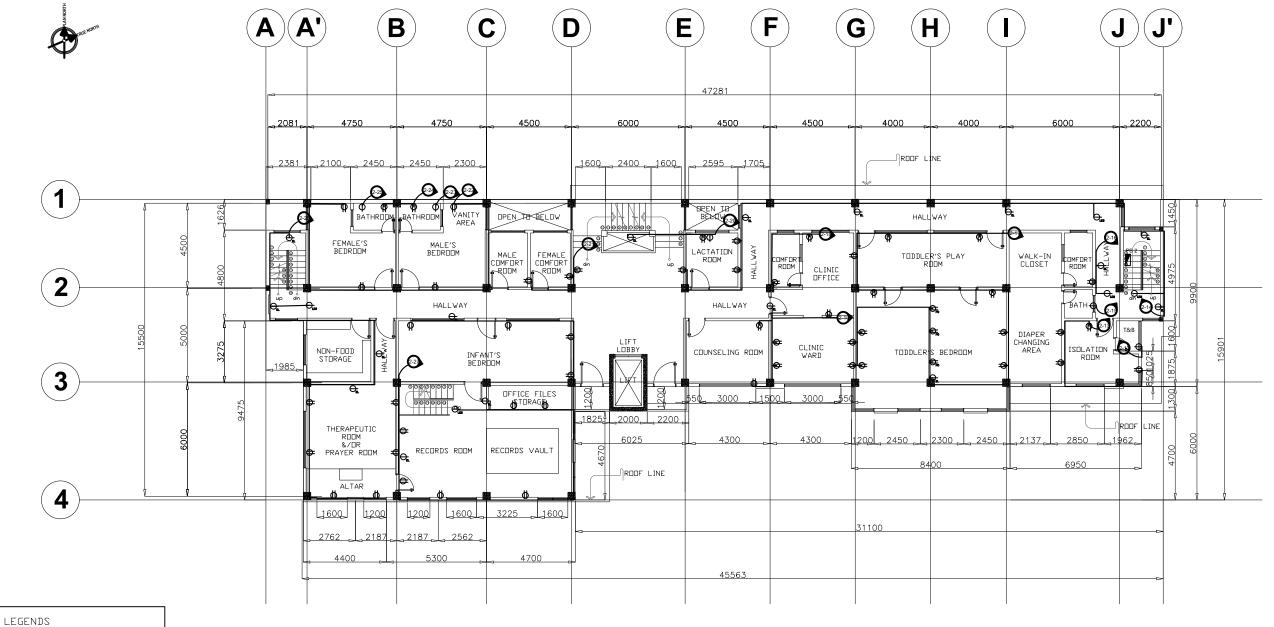


SWD 🗸 NOTE: ALL DIMESNSIONS MUST BE VERIFIED ON SITE BY THE CONTRACTOR. DO NOT SCALE THIS DRAWING. ADMINISTRATIVE DIVISION FIELD OFFICE CAR DSWD-AS-GF-058 | REV 01 | 22 DEC 2021 PROJECT NAME : COMPLETION OF THREE (3) STOREY DSWD-CAR RECEPTION AND STUDY CENTER FOR CHILDREN (RSCC) BUILDING LOCATION : DSWD - RECEPTION AND STUDY CENTER FOR CHILDREN, PUGUIS, LA TRINIDAD, BENGUET 6000 2200 SHEET CONTENT: POWER LAYOUTS APPROVED BY LEO L. QUINTILLA Regional Director **D**e **(2-19** CONFORMED BY ISOLATION ROOM AMELYN P. CABRERA OIC-ARD for Operations CHECKED BY)kuue RICHARD A. REAMICO 2850 Administrative Officer I, BGMS Head PREPARED/DESIGNED BY BERNARD L. ANGAYON Engineer II, BGMS PROJECT/TA No: SEPTEMBER 12, 2022 DATE SUBMITTED: DRAWING STATUS DATE BY DESCRIPTION/REMARKS

PLAN CATEGORY SHEET NUMBER PAPE

E E

E-7 A3



PIN LIGHT
(6 WATTS)
PIN LIGHT
(18 WATTS)
WALL SCONCE
SURFACE MOUNTED
DOWNLIGHT
DIRECTIONAL
DOWNLIGHT

TRACK LIGHT

BAR LIGHTS

TROFFER LIGHT

DROP LIGHT
(DECORATIVE)

DROP LIGHT
(DECORATIVE)

THIRD FLOOR POWER LAYOUT
1:200M

NOTE: ALL DIMESNSIONS MUST BE VERIFIED ON SITE BY THE CONTRACTOR. DO NOT SCALE THIS DRAWING.



PROJECT NAME:

COMPLETION OF THEEE (3)

COMPLETION OF THEE (3) STOREY
RECENTION OF THE STILL IN THE PRINCIPLE OF THE STILL IN THE STILL

LOCATION :



SHEET CONTENT:

POWER LAYOUTS

APPROVED BY

LEO L. QUINTILLA

Regional Director

CONFORMED BY

AMELYN P. CABRERA

OIC-ARD for Operations

CHECKED BY

RICHARD A. REAMICO

Administrative Officer I, BGMS Head

PREPARED/DESIGNED BY

BERNARD L. ANGAYON

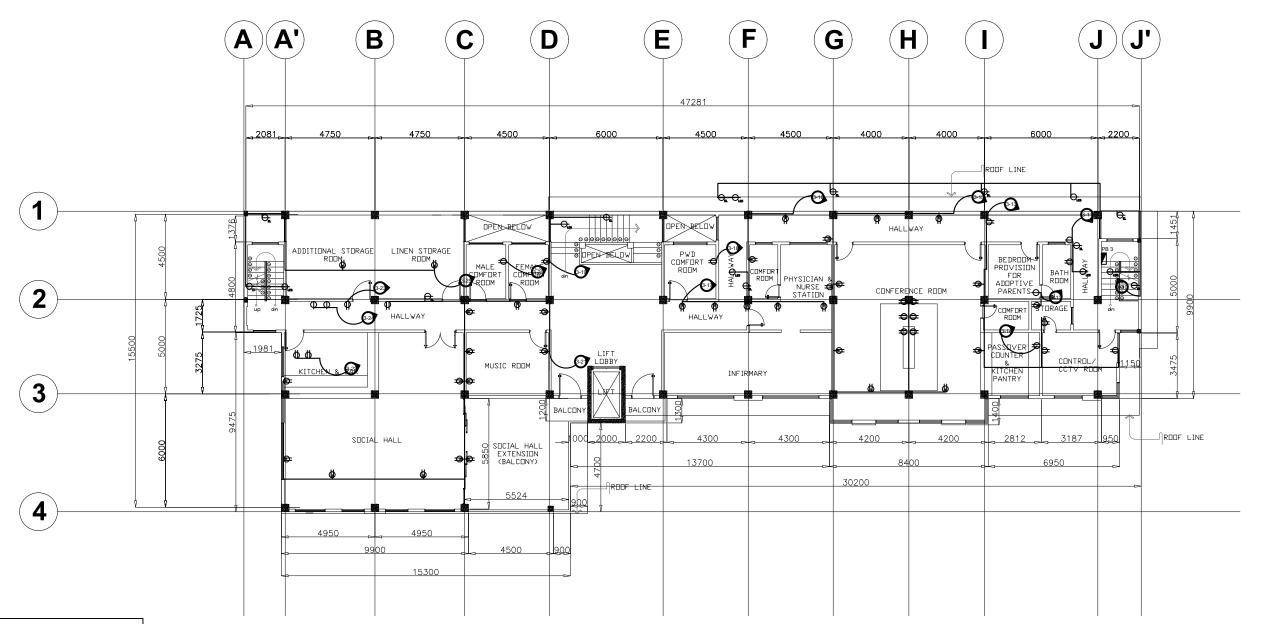
Engineer II, BGMS

PROJECT/TA No:

DATE SUBMITTED: SEPTEMBER 12, 2022

DRAWING STATUS

DATE	DE	SCRIPTION/REMARKS	BY	
			_	
PLAN CATE	GORY	SHEET NUMBER	1	PAPER SIZE
E		E-8		A3



LEGENDS

TROFFER LIGHT

 Θ

DROP LIGHT (DECORATIVE) DROP LIGHT (DECORATIVE)

♥ (DECORATIVE ■ BAR LIGHTS

• PIN LIGHT (6 WATTS)

• PIN LIGHT (18 WATTS)

• WALL SCONCE

• SURFACE MOUNTED DOWNLIGHT

DIRECTIONAL DOWNLIGHT

TRACK LIGHT

ROOF DECK POWER LAYOUT

E | 8 SCALE 1:200M

SWD 🙇 NOTE: ALL DIMESNSIONS MUST BE VERIFIED ON SITE BY THE CONTRACTOR. ADMINISTRATIVE DIVISION FIELD OFFICE CAR DSWD-AS-GF-058 | REV 01 | 22 DEC 2021 PROJECT NAME : COMPLETION OF THREE (3) STOREY D B C G H DSWD-CAR RECEPTION AND STUDY CENTER FOR CHILDREN (RSCC) BUILDING LOCATION : 47281 DSWD - RECEPTION AND STUDY CENTER FOR CHILDREN, PUGUIS, LA TRINIDAD, BENGUET . 2081 4750 4750 4500 6000 4500 4500 4000 4000 6000 ,2200, SHEET CONTENT: 7175 **POWER LAYOUTS** 4700 **6**-26 4166 **3**-2**3** APPROVED BY ROOF DECK (LAUNDRY AREA) DVERHEAD LEO L. QUINTILLA Regional Director LOCATION 13850 CONFORMED BY 1981 AMELYN P. CABRERA OIC-ARD for Operations CHECKED BY RICHARD A. REAMICO Administrative Officer I, BGMS Head PREPARED/DESIGNED BY BERNARD L. ANGAYON 6300 5100 Engineer II, BGMS 16200 29300 PROJECT/TA No: SEPTEMBER 12, 2022 DATE SUBMITTED: DRAWING STATUS LEGENDS DATE DESCRIPTION/REMARKS BY TROFFER LIGHT \oplus DROP LIGHT (DECORATIVE) BAR LIGHTS PIN LIGHT (6 WATTS) PIN LIGHT (18 WATTS) 0 WALL SCONCE SURFACE MOUNTED Downlight ** * TRACK LIGHT

DSWD Field Office Cordillera Administrative Region, 40 North Drive, 2600 Baguio City, Philippines Email: focar@dswd.gov.ph Tel. Nos.: (6374) 446-5961/662-0430 | (6302) 396-6580 Mobile Nos.: (63917) 871-9893/872-0256 | (63919) 065-5365 to 68 Website: www.car.dswd.gov.ph

1.200M

ROOF DECK POWER LAYOUT

1 9

SCALE

PLAN CATEGOR

A3

E-9

LIGHTING

LIGHTING

LIGHTING

LIGHTING

IGHTING

LIGHTING

LIGHTING

LIGHTING

LIGHTING

LIGHTING

LIGHTING

LIGHTING

LIGHTING

CONVENIENCE OUTLET

TOTAL LOAD

EMERGENCY LIGHT

WATER HEATER

FL= (LOAD /230) x (80% DEMAND FACTOR) FL= 238.56 x (80% DEMAND FACTOR)

EMERGENCY LIGHT

EMERGENCY LIGHT

EMERGENCY LIGHT

HAND DRYER

HAND DRYER

HAND DRYER

LUM. EXIT SIGN

LUM. EXIT SIGN

(KITCHEN)

EMERGENCY LIGHT

LUM. EXIT SIGN

WATER HEATER

HAND DRYER

LOAD DESCRIPTION

CIRCUIT NO.

L--3

1--6

-10

L-11

-12

-13

-14

--15

L--16

--17

1--18

-19

--20

L--21

--22

1--23

--24

-25

1--26

--27

--28

LOAD COMPUTATION

FL= 190.85 A

NO. OF

C.O.

L.O.

18 - 6W PL

3 - 18W PL

29 - 6W PL

8 - 18W PL

25 - 6W PL

26 - 6W PL

8 - 6W PL

4 - 18W PL

6 - 6W PL

2 - 6W PL

16 - 42W TL

12 - 42W TL

15 - 18W PL

16 - 42W TL

12 - 18W DL

8 - 6W PL

19 - 18W PL

13 - 18W PL

NOTE: ALL DIMESNSIONS MUST BE RIFIED ON SITE BY THE CONTRACTOR. DO NOT SCALE THIS DRAWING.

NO. & SIZE OF WIRE THHN | SIZE OF CONDUIT

20mmØ

25mmØ

20mmØ

25mmØ

20mmØ

25mmØ

20mmØ

25mmØ

25mmØ

20mmØ

20mmØ

25mmØ

20mmØ

25mmØ

25mmØ

FIELD OFFICE CAR

PROJECT NAME .

COMPLETION OF THREE (3) STOREY DSWD-CAR RECEPTION AND STUDY CENTER FOR CHILDREN (RSCC) BUILDING

LOCATION :

DSWD - RECEPTION AND STUDY CENTER FOR CHILDREN, PUGUIS, LA TRINIDAD, BENGUET

SHEET CONTENT:

ELECTRICAL LOAD COMPUTATIONS

APPROVED BY

I FO I QUINTILLA Regional Director

CONFORMED BY

AMELYN P. CABRERA OIC-ARD for Operations

CHECKED BY

RICHARD A. REAMICO

PREPARED/DESIGNED BY

BERNARD L. ANGAYON Engineer II, BGMS

PROJECT/TA No:

SEPTEMBER 12, 2022 DATE SUBMITTED:

DATE DESCRIPTION/REMARKS

DRAWING STATUS

PLAN CATE	GORY	SHEET N	JMBER	F	APER SI	7

SCALE

LOAD COMPUTATIONS

SCHEDULE OF LOADS AND CALCULATION

230

230

230

230

230

230

230

230

230

230

230

230

230

230

230

230

230

230

230

230

230

230

230

230

230

230

230

230

230

200A MAIN BREAKER

2 - 80mm² THHN

38mmØ conduit

AMPERE LOAD

0.71

0.76

0.63

0.66

0.68

0.53

1.65

1.07

2.93

2.20

1.39

2.93

1.41

4.54

15.22

15.40

22.78

6.34

26.09

13.83

26.09

26.09

12.68

8.07

5.22

14.17

9.40

15.22

238.56

POLE

15

15

15

15

15

15

15

15

15

15

30

20

30

20

30

20

30

30

20

20

30

20

30

30

2 2 - 3.5mm2 THHN

2 2 - 3.5 mm2 THHN

2 2 - 3.5mm2 THHN

2 2 - 3.5mm2 THHN

2 2 - 3.5 mm2 THHN

2 2 - 3.5 mm² THHN

2 2 - 3.5mm2 THHN

2 2 - 3.5mm THHN

2 2 - 3.5 mm2 THHN

2 2 - 3.5mm2 THHN

2 2 - 5.5 mm2 THHN

2 2 - 3.5mm2 THHN

2 2 - 5.5mm2 THHN

2 2 - 3.5mm2 THHN

2 2 - 5.5mm2 THHN

2 2 - 3.5mm2 THHN

2 2 - 5.5mm2 THHN

2 2 - 5.5mm THHN

2 2 - 3.5 mm2 THHN

2 2 - 3.5mm² THHN

2 2 - 5.5mm2 THHN

2 2 - 3.5mm2 THHN

2 2 - 5.5 mm2 THHN

2 2 - 5.5mm2 THHN

VOLTS

VOLTS AMPS.

108

54

174

144

150

156

48

72

36 342

234

12

672

504

270

672

324

900

90

54

3500

540

3000

5220

1440

6000

180

3000

6000

6000

2880

1800

36

36

18

1200

3240

2160

3500

54868

18

18

18

29

16

10

18

12

USE: 200 A 48

DSWD Field Office Cordillera Administrative Region, 40 North Drive, 2600 Baguio City, Philippines Email: focar@dswd.gov.ph Tel. Nos.: (6374) 446-5961/662-0430 | (6302) 396-6580 Mobile Nos.: (63917) 871-9893/872-0256 | (63919) 065-5365 to 68 Website: www.car.dswd.gov.ph

E-10

PANEL BOARD 2 (PB2)

LOAD COMPUTATION

FL= 220.16 A

FL= (LOAD /230) x (80% DEMAND FACTOR)

FL= 275.2 x (80% DEMAND FACTOR)

SCHEDULE OF LOADS AND CALCULATION										
CIRCUIT NO.	LOAD DESCRIPTION	NO.		VOLTS AMPS.	VOLTS	AMPERE LOAD		ATING	NO. & SIZE OF WIRE THHN	SIZE OF CONDUIT
	CONTROL OF THE STATE OF THE STA	L.O.	C.O.			The corto	AT	POLE	Hora once of the finns	3122 31 33112311
		20 - 6W PL		120						
21	LIGHTING	1 - 18W PL		18	230	0.60	15		2 - 3.5mm ² THHN	20mmØ
22	LIGHTING	8 - 18W PL		144	230	0.63	15	2	2 - 3.5mm ² THHN	20mmØ
23	LIGHTING	26 - 6W PL		156	230	0.68	15	2	2 - 3.5mm ² THHN	20mmØ
24	LIGHTING	29 - 6W PL		150	230	0.66	15	2	2 - 3.5mm ² THHN	20mmØ
		2 - 18W PL		36						
25	LIGHTING	6 - 42W TL		252	230	1.26	15	2	2 - 3.5mm ² THHN	20mmØ
26	LIGHTING	20 - 18W PL		360	230	1.57	15	2	2 - 3.5mm ² THHN	20mmØ
		6 - 6W PL		36				_		
27	LIGHTING	22 - 18W PL	1	396	230	1.88	15	2	2 - 3.5mm ² THHN	20mmØ
7.5		9 - 18W PL		162						
28	LIGHTING	13 - 6W PL		78	230	1.05	15	2	2 - 3.5mm ² THHN	20mmØ
29	LIGHTING	23 - 6W TL		138	230	0.60	15	2	2 - 3.5mm ² THHN	20mmØ
110	LIGHTING	12 - 42W TL		504	230	2.20	15	2	2 - 3.5mm ² THHN	20mmØ
	and the state of t	19 - 18W PL		342	No.	The state of the s			Control of the Contro	no see al l'est discretion de le
211	LIGHTING	1 - 6W PL	1	6	230	1.52	15	2	2 - 3.5mm ² THHN	20mmØ
212	WATER HEATER		1	3500	230	15.22	30	2	2 - 5.5mm ² THHN	25mmØ
	CONVENIENCE OUTLET		1	180		100				
213	HAND DRYER		3	9000	230	39.92	40	2	2 - 8.0mm ² THHN	32mmØ
	CONVENIENCE OUTLET		6	1080						
	EMERGENCY LIGHT		5	90	9					
214	LUM. EXIT SIGN		2	36	230	5.25	20	2	2 - 3.5mm ² THHN	20mmØ
215	WATER HEATER		1	3500	230	15.22	30		2 - 5.5mm ² THHN	25mmØ
	HAND DRYER		1	3000						
	EMERGENCY LIGHT		1	18	6.					
216	LUM. EXIT SIGN		1	18	230	13.20	30	2	2 - 5.5mm ² THHN	25mmØ
	CONVENIENCE OUTLET		28	5040						
217	EMERGENCY LIGHT		1	18	230	22.00	30	2	2 - 5.5mm2 THHN	25mmØ
	HAND DRYER		1	3000						
218	CONVENIENCE OUTLET	-	2	360	230	14.61	30	2	2 - 5.5mm ² THHN	25mmØ
	CONVENIENCE OUTLET		10	1800	6					
219	EMERGENCY LIGHT		1	18	230	7.91	20	2	2 - 3.5mm ² THHN	20mmØ
	HAND DRYER		1	3000	e:					
	CONVENIENCE OUTLET		1	180	8	10000000			- 1.1. DO	TO A STREET WATER
220	EMERGENCY LIGHT		1	18	230	13.91	30	2	2 - 5.5mm ² THHN	25mmØ
	HAND DRYER		2	6000	· ·	1 100.00	12712		3	
221	CONVENIENCE OUTLET		1	180	230	1.50	30		2 - 5.5mm ² THHN	25mmØ
222	CONVENIENCE OUTLET		8	1440	230	6.27	20		2 - 3.5mm ² THHN	20mmØ
223	WATER HEATER		1	3500	230	15.22	30	2	2 - 5.5mm ² THHN	25mmØ
224	HAND DRYER		2	6000	230	26.09	30	2	2 - 5.5mm ² THHN	25mmØ
225	WATER HEATER		1	3500	230	15.22	30	2	2 - 5.5mm ² THHN	25mmØ
	CONVENIENCE OUTLET		8	1440						
	EMERGENCY LIGHT		4	72						
226	LUM. EXIT SIGN		1	18	230	6.66	20	2	2 - 3.5mm ² THHN	20mmØ
	CONVENIENCE OUTLET		24	4320						
	EMERGENCY LIGHT		3	54	60					
227	LUM. EXIT SIGN		1	18	230	19.10	20	2	2 - 3.5mm ² THHN	20mmØ
	TOTAL LOAD	-18		63296	230	275.20				- 1010

NOTE: ALL DIMESNSIONS MUST BE VERIFIED ON SITE BY THE CONTRACTOR. DO NOT SCALE THIS DRAWING.

ADMINISTRATIVE DIVISION
FIELD OFFICE CAR
DSWD-AS-GF-058 | REV 01 | 22 DEC 2021

PROJECT NAME:

COMPLETION OF THREE (3) STOREY DSWD-CAR RECEPTION AND STUDY CENTER FOR CHILDREN (RSCC) BUILDING

LOCATION:

DSWD - RECEPTION AND STUDY CENTER FOR CHILDREN, PUGUIS, LA TRINIDAD, BENGUET

SHEET CONTENT:

ELECTRICAL LOAD COMPUTATIONS

APPROVED BY

LEO L. QUINTILLA

Regional Director

CONFORMED BY

AMELYN P. CABRERA

OIC-ARD for Operations

CHECKED BY

RICHARD A. REAMICO

Administrative Officer I, BGMS Head

PREPARED/DESIGNED BY

BERNARD L. ANGAYON

Engineer II, BGMS
PROJECT/TA No:

DATE SUBMITTED: SEPTEMBER 12, 2022

DRAWING STATUS

DATE DESCRIPTION/REMARKS

BY

E		E- 1	11	A3
PLAN CATE	GORY	SHEET N	JMBER	PAPER SIZE

1 E 11 SCALE

USE:

225 A

LOAD COMPUTATIONS

225A MAIN BREAKER

2 - 100mm2 THHN

50mmØ conduit

NTS

PANEL BOARD 3 (PB3)

SCHEDULE OF LOADS AND CALCULATION										
CIRCUIT NO.	RCUIT NO. LOAD DESCRIPTION NO.			VOLTS AMPS.	VOLTS AMPERE LOAD		2007	ATING	NO. & SIZE OF WIRE THHN	SIZE OF CONDUIT
CINCOTT NO.	COND DESCRIPTION	L.O.	C.O.	TOEIS AINITS!	***************************************	MINITERE COMP	AT	POLE	NO. WOLL OF WHILE HIM	SIZE OF COMPONE
		17 - 6W PL		102			2000		•	
31	LIGHTING	3 - 18W PL		54	230	0.68	15	2	2 - 3.5mm ² THHN	20mmØ
		4 - 6W PL		24				-		
32	LIGHTING	11 - 18W PL		198	230		15		2 - 3.5mm ² THHN	20mmØ
33	LIGHTING	87 - 18W PL		1566	230	6.81	15	2	2 - 3.5mm ² THHN	20mmØ
		2 - 6W PL		12						
3 4	LIGHTING	9 - 18W PL		162	930	1.00	4.5	2	2 - 3.5mm ² THHN	20
34	LIGHTING	6- 42W TL		252	230	1.86	15	2	2 - 3.5mm THHN	20mmØ
3 E	LIGHTING	21 - 18W PL 6 - 6W PL		378 36	220	1 80	15	2	2 - 3.5mm ² THHN	20mmØ
35	LIGHTING	8 - 6W PL		48	230	1.80	15		2-3.5mm Inniv	20mmp
36	LIGHTING	10 - 18W PL		180	230	1.00	15	2	2 - 3.5mm ² THHN	20mmØ
50	Lioittiito	7 - 18W PL		126	230	2.00	- 13		2-3.311111 111111	20111110
37	LIGHTING	4 - 6W PL		24	230	0.66	15	2	2 - 3.5mm ² THHN	20mmØ
38	LIGHTING	51 - 18W L		918	230	4.00	15		2 - 3.5mm ² THHN	20mmØ
39	LIGHTING	27 - 18W L		486	230				2 - 3.5mm ² THHN	20mmØ
=	EMERGENCY LIGHT		5	90						
310	LUM. EXIT SIGN		3	54	230	0.63	20	2	2 - 3.5mm ² THHN	20mmØ
	WATER HEATER		1	3500						
	HAND DRYER	1.5	1	3000						
	EMERGENCY LIGHT		1	18					2.00	
311	LUM. EXIT SIGN		1	18	230	28.42	30	2	2 - 5.5mm ² THHN	25mmØ
	CONVENIENCE OUTLET		1	180					122	
312	REF	4	1	1000	230	5.14	30	2	2 - 5.5mm ² THHN	25mmØ
313	CONVENIENCE OUTLET		12	2160	230	9.40	20	2	2 - 3.5mm ² THHN	20mmØ
314	CONVENIENCE OUTLET		2	1200	230	5.22	30	2	2 - 5.5mm ² THHN	25mmØ
315	CONVENIENCE OUTLET		28	5040	230	21.92	20	2	2 - 3.5mm ² THHN	20mmØ
	HAND DRYER		1	3000						
316	CONVENIENCE OUTLET		2	360	230	14.61	30	2	2 - 5.5mm ² THHN	25mmØ
317	CONVENIENCE OUTLET		10	1800	230	7.83	20	2	2 - 3.5mm ² THHN	20mmØ
318	WATER HEATER		1	3500	230	15.22	30	2	2 - 5.5mm ² THHN	25mmØ
	HAND DRYER	10 10	1	3000						
	EMERGENCY LIGHT		1	18						
319	LUM. EXIT SIGN		1	18	230	13.20	30	2	2 - 5.5mm ² THHN	25mmØ
320	HAND DRYER		2	6000	230	26.09	30	2	2 - 5.5mm2 THHN	25mmØ
	CONVENIENCE OUTLET		14	2520						
321	EMERGENCY LIGHT		1	18	230	11.04	20	2	2 - 3.5mm ² THHN	20mmØ
322	CONVENIENCE OUTLET		4	2400	230	10.44	30	2	2 - 5.5mm ² THHN	25mmØ
323	CONVENIENCE OUTLET		2	1200	230	5.22	30	2	2 - 5.5mm ² THHN	25mmØ
324	REF		2	2000	230	8.70	30	2	2 - 5.5mm ² THHN	25mmØ
	CONVENIENCE OUTLET		4	720						
	EMERGENCY LIGHT		2	36						
325	LUM. EXIT SIGN		1	18	230	3.37	20	2	2 - 3.5mm ² THHN	20mmØ
326	LIGHTING	11 - 18W PL		198	230	0.87	15	2	2 - 3.5mm ² THHN	20mmØ
327	DRYER		1	5000	230	21.74	30	2	2 - 5.5mm ² THHN	25mmØ
328	WASHING MACHINE		2	4800	230	20.87	30	2	2 - 5.5mm ² THHN	25mmØ
	TOTAL LOAD			57432	230					
	or more all college is not set followed									
LOAD COMPUT	TATION			USE:						
FL= (LOAD /23	0) x (80% DEMAND FACT	OR)		200 A	200A MAI	N BREAKER				
FL= 249.71 x (8	80% DEMAND FACTOR)				2 - 80mm ²	THHN				
FL= 199.77 A					38mmØ co	onduit				

NOTE: ALL DIMESNSIONS MUST BE VERIFIED ON SITE BY THE CONTRACTOR. DO NOT SCALE THIS DRAWING.

DSWD
Department of Social Wetzer and Development ADMINISTRATIVE DIVISION FIELD OFFICE CAR DSWD-AS-GF-058 | REV 01 | 22 DEC 2021

PROJECT NAME:

COMPLETION OF THREE (3) STOREY DSWD-CAR RECEPTION AND STUDY CENTER FOR CHILDREN (RSCC) BUILDING

LOCATION:

DSWD - RECEPTION AND STUDY CENTER FOR CHILDREN, PUGUIS, LA TRINIDAD, BENGUET

SHEET CONTENT:

ELECTRICAL LOAD COMPUTATIONS

APPROVED BY

LEO L. QUINTILLA Regional Director

CONFORMED BY

AMELYN P. CABRERA OIC-ARD for Operations

CHECKED BY

RICHARD A. REAMICO Administrative Officer I, BGMS Head

PREPARED/DESIGNED BY

BERNARD L. ANGAYON

Engineer II, BGMS

PROJECT/TA No:

SEPTEMBER 12, 2022 DATE SUBMITTED:

DRAWING STATUS

DE	CRIP	ION/	REMA	RKS		BY
GORY	S	HEET I	NUMB	ER	Ī	APER SIZ

1 E 12 SCALE

LOAD COMPUTATIONS

SWD 🙇 ADMINISTRATIVE DIVISION FIELD OFFICE CAR

PROJECT NAME .

COMPLETION OF THREE (3) STOREY DSWD-CAR RECEPTION AND STUDY CENTER FOR CHILDREN (RSCC) BUILDING

LOCATION :

DSWD - RECEPTION AND STUDY CENTER FOR CHILDREN, PUGUIS, LA TRINIDAD, BENGUET

SHEET CONTENT:

ELECTRICAL LOAD COMPUTATIONS GENERAL NOTES

APPROVED BY

LEO L. QUINTILLA Regional Director

CONFORMED BY

AMELYN P. CABRERA OIC-ARD for Operations

CHECKED BY

RICHARD A. REAMICO

Administrative Officer I, BGMS Head

PREPARED/DESIGNED BY

BERNARD L. ANGAYON Engineer II, BGMS

PROJECT/TA No:

DATE

SEPTEMBER 12, 2022 DATE SUBMITTED.

DRAWING STATUS

DESCRIPTION/REMARKS

BY

E		E-	13		A3
AN CATE	GORY	SHEET	NUMBER	ı	PAPER SIZI

MAIN DISTRIBUTION PANEL (MDP)

	SCHEDULE OF LOADS AND CALCULATION									
CIRCUIT NO.	LOAD DESCRIPTION	NO.	OF	VOLTS AMPS.	VOLTS	AMPERE LOAD	CB RATING		NO. & SIZE OF WIRE THHN	SIZE OF CONDUIT
cincon No.	LOAD DESCRIPTION	L.O.	c.o.	VOLIS AIMPS.	VOLIS	(80 %)	AT	POLE	NO. & SIZE OF WINE TITLE	SIZE OF CONDOTT
PB1	PANEL BOARD 1	240	133	54868	230	190.85	200 A	2	2 - 80mm2 THHN	38mmØ conduit
PB2	PANEL BOARD 2	217	124	63296	230	220.16	225 A	2	2 - 100mm2 THHN	50mmØ conduit
PB3	PANEL BOARD 3	284	108	57432	230	199.76	200 A	2	2 - 80mm2 THHN	38mmØ conduit
PB4	ELEVATOR			3						
PB5	JOCKEY PUMP									
PB6	PUMP									
PB7	PUMP									
PB8	SPARE									
PB9	SPARE									
PB10	SPARE									
	TOTAL			175596	230	610.77	600 A	2	300mm2 THHN	75mmØ conduit

LOAD COMPUTATION	USE:
FL= (LOAD /230) x (80% DEMAND FACTOR)	600A MAIN BREAKER
FL= 763.46 x (80% DEMAND FACTOR)	2 - 300mm ² FEEDER LINE THHN
FL= 610.77 A	

ELECTRICAL NOTES

- ALL ELECTRICAL WORKS AND INSTALLATION HEREIN SHALL BE DONE IN ACCORDANCE WITH THE PROVISION OF THE LATEST APPROVED EDITION OF THE PHILIPPINE ELECTRICAL CODE, WITH THE RULES AND REGULATIONS OF THE NATIONAL AND LOCAL AUTHORITIES CONCERNED IN THE ENFORCEMENT OF ELECTRICAL LAWS AND ORDINANCES AND WITH THE RULES AND REGULATION OF THE UTILITY COOPERATIVE CONCERNED. POWER SERVICE TO THE BUILDING SHALL BE 230V, 3 PHASE, 3WIRE, 60 HERTZ SYSTEM.
- WIRING METHOD SHALL BE AS INDICATED IN THE SPECIFICATION.
- UNLESS OTHERWISE SPECIFIED IN THE PLAN, MINIMUM SIZE OF WIRES AND CONDUITS TO BE USED SHALL BE #3.5MM2 THWN AND 13MM NOMINAL DIAMETER RESPECTIVELY. WIRES SHALL BE INSULATED FOR RATING SUITED FOR THE EQUIPMENT SERVED.
- GENERAL USE RECEPTACLES SHALL BE RATED 10 AMPERES, 2 POLE, 250 VOLTS, GROUNDING TYPE WITH PARALLEL SLOTS, SPECIAL PURPOSE OUTLET SHALL BE OF THE TYPE AND RATING SUITED FOR THE EQUIPMENT SERVED. ALL ACCESSORIES, SPLICING DEVICES, TERMINATIONS AND OTHER APPURTENANCES FOR THE ENTIRE INSTALLATION SHALL BE OF THE APPROVED TYPE FOR BOTH LOCATION AND PURPOSE INTENDED.
- ALL ELECTRICAL EQUIPMENT SHALL BE PROPERLY GROUNDED IN ACCORDANCE WITH THE REQUIREMENT OF THE LATEST EDITION OF THE PHILIPPINE ELECTRICAL CODE.
- ALL MATERIAL TO BE USED SHALL BE NEW AND OF THE APPROVED GALVANIZED IRON SHEET OR PVC BOXES EQUIVALENT AS FOLLOWS:
- OUTLET BOXES SHALL BE FABRICATED FROM 1.5 mm THICK OUTLET BOXES SHALL BE FABRICATED FROM 1.5 mm THICK.

 CEILING LIGHT OUTLETS 40mm DEEP, 100mm OCTAGONAL

BOX FOR 1OR 2 RACEWAY ENTRIES,

55mm DEEP, 100mM

OCTAGONAL BOX FOR 3 OR MORE RACEWAY ENTRIES. LIGHT CONTROL SWITCH 40mm DEEP, 50mm X 100mm DEEP UTILITY BOX FOR 1 OR 2

RACEWAY ENTRIES IN ONE STRAP, 55mm DEEP, 50mM X 100mm

UTILITY BOX FOR 3 SWITCHES IN ONE STRAP MOUNTING

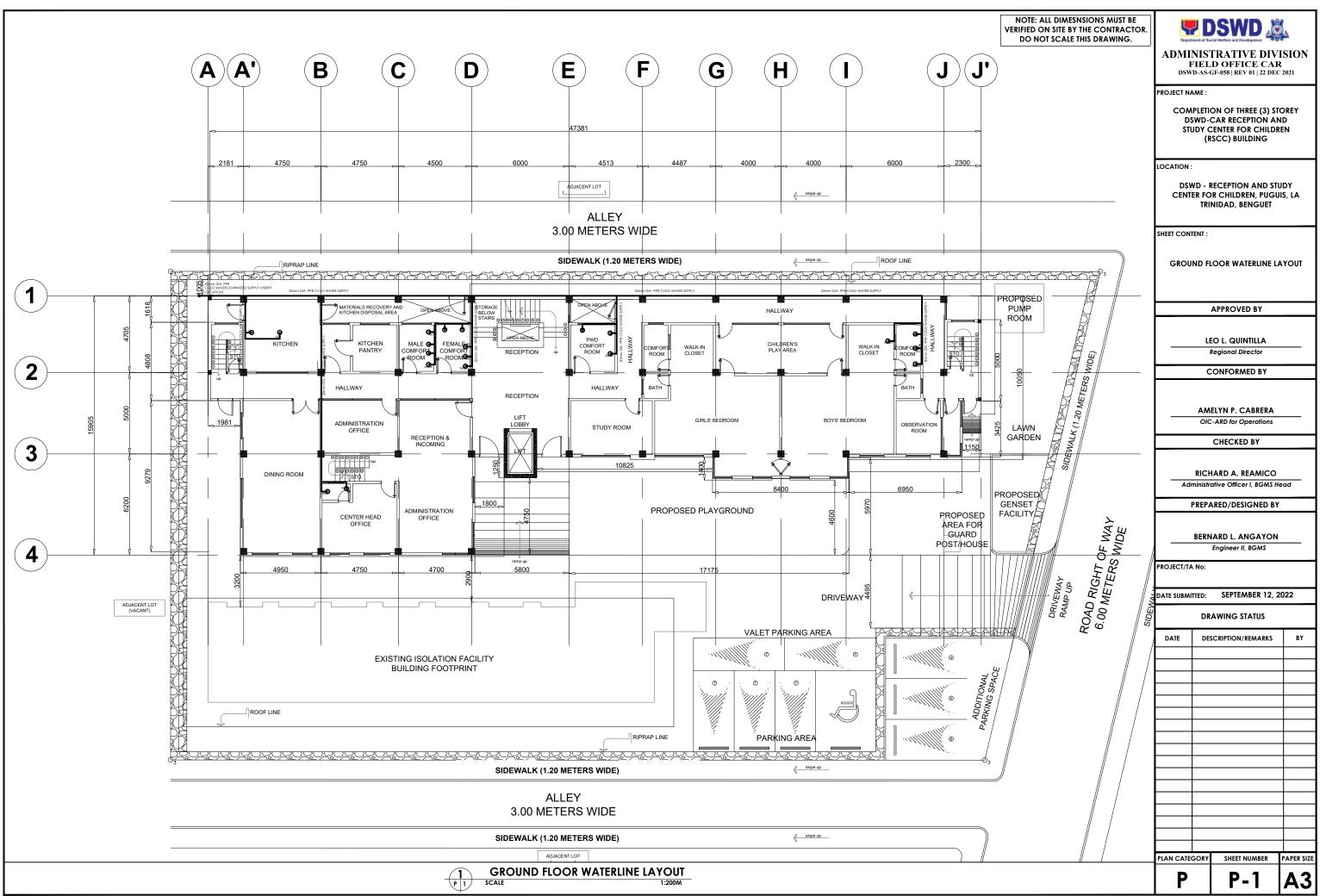
HEIGHT SHALL BE 1400mm FROM FINISH FLOOR.

CONVENIENCE OUTLETS 55mm DEEP UTILITY BOX MOUNTING HEIGHT SHALL BE 300mmFROM FINISH FLOOR. TEL AND T.V. OUTLETS 55mm DEEP UTILITY BOX MOUNTING HEIGHT SHALL BE 300mm FROM FINISH FLOOR.

PANEL BOARD AND CABINETS MOUNTING HEIGHT SHALL BE 1400mm FROM FINISH FLOOR

- . MCC- MOTOR CONTROL CENTER SHOULD BE UTILIZED PANEL FOR ALL 440 VOLTS EQUIPMENT INCLUDING FIVE (5) SINGLE PHASE WELDING MACHINES. . PVC CONDUITS SHALL BE EMBEDDED IN CONCRETE SLABS OR WALLS.
- A REMOVABLE CIRCUIT DIRECTORY SHALL BE PROVIDED FOR EACH PANEL BOARDS FOR FIELD MARKINGS OF FUNCTION AND NUMBER OF EACH BRANCH CIRCUIT. ALL DIRECTORIES SHALL BE OF INCORRIGIBLE MATERIAL WITH MATCHING CLEAR PLASTICS HOLDER OR JACKET
- ALL ELECTRICAL CIRCUITS SHALL BE WIRED ACCORDING TO THE PANEL BOARD LOAD SCHEDULE.
- 14. ALL ELECTRICAL WORKS HEREIN SHALL BE DONE UNDER THE DIRECT SUPERVISION OF A DULY LICENSED ELECTRICAL ENGINEER.

	LOAD COMPUTATIONS	& ELECTRICAL NOTES
13	SCALE	NTS



NOTE: ALL DIMESNSIONS MUST BE
VERIFIED ON SITE BY THE CONTRACTOR.
DO NOT SCALE THIS DRAWING.



PROJECT NAME :

COMPLETION OF THREE (3) STOREY DSWD-CAR RECEPTION AND STUDY CENTER FOR CHILDREN (RSCC) BUILDING

LOCATION:

DSWD - RECEPTION AND STUDY CENTER FOR CHILDREN, PUGUIS, LA TRINIDAD, BENGUET

SHEET CONTENT:

SECOND FLOOR WATERLINE LAYOUT THIRD FLOOR WATERLINE LAYOUT

APPROVED BY

LEO L. QUINTILLA

Regional Director

CONFORMED BY

AMELYN P. CABRERA

OIC-ARD for Operations

CHECKED BY

RICHARD A. REAMICO

Administrative Officer I, BGMS Head

PREPARED/DESIGNED BY

BERNARD L. ANGAYON

Engineer II, BGMS

PROJECT/TA No:

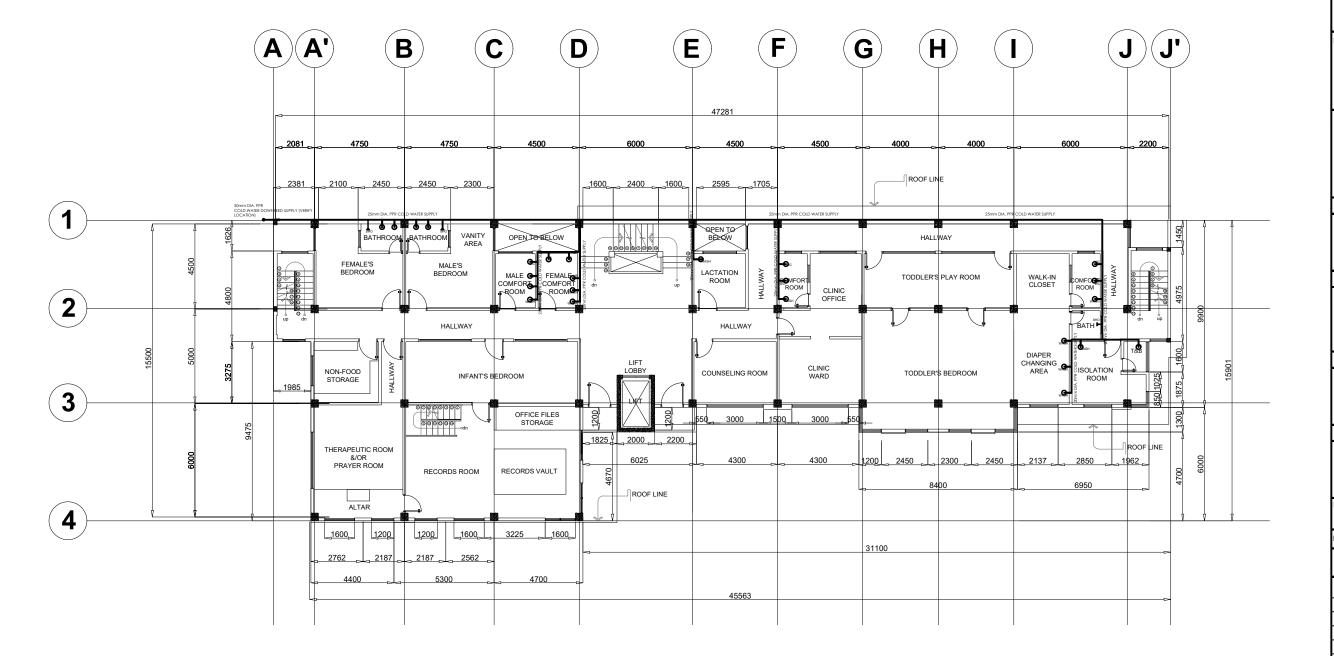
DATE SUBMITTED: SEPTEMBER 12, 2022

DRAWING STATUS

DATE DESCRIPTION/REMARKS BY

PLAN CATEGORY SHEET NUMBER PAPER SI

P P-2 A3



NOTE: ALL DIMESNSIONS MUST BE VERIFIED ON SITE BY THE CONTRACTOR. DO NOT SCALE THIS DRAWING.



PROJECT NAME:

COMPLETION OF THREE (3) STOREY DSWD-CAR RECEPTION AND STUDY CENTER FOR CHILDREN (RSCC) BUILDING

LOCATION:

DSWD - RECEPTION AND STUDY CENTER FOR CHILDREN, PUGUIS, LA TRINIDAD, BENGUET

SHEET CONTENT:

ROOF DECK WATERLINE LAYOUT

APPROVED BY

LEO L. QUINTILLA

Regional Director

CONFORMED BY

AMELYN P. CABRERA

OIC-ARD for Operations

CHECKED BY

RICHARD A. REAMICO

Administrative Officer I, BGMS Head

PREPARED/DESIGNED BY

BERNARD L. ANGAYON

Engineer II, BGMS

PROJECT/TA No:

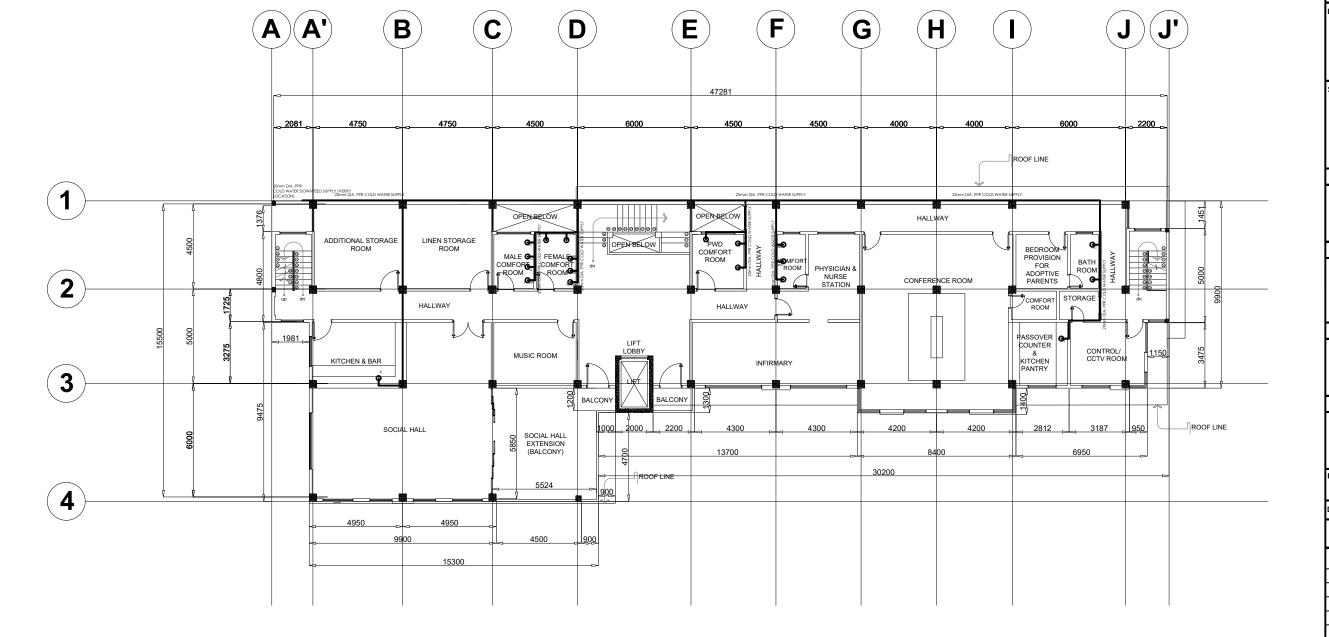
DATE SUBMITTED: SEPTEMBER 12, 2022

DRAWING STATUS

DATE DESCRIPTION/REMARKS BY

PLAN CATEGORY SHEET NUMBER PAPER SI

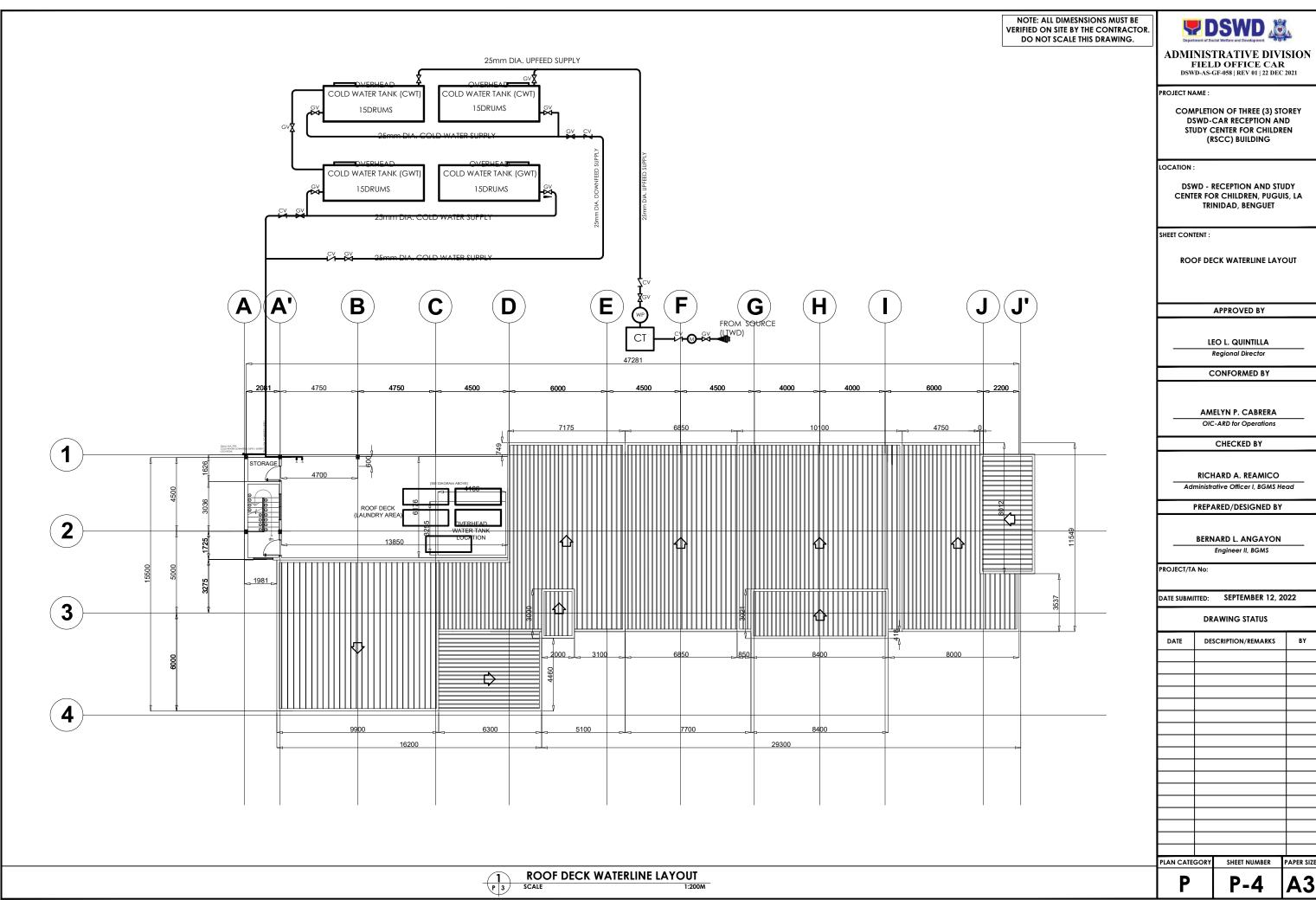
P P-3 A3

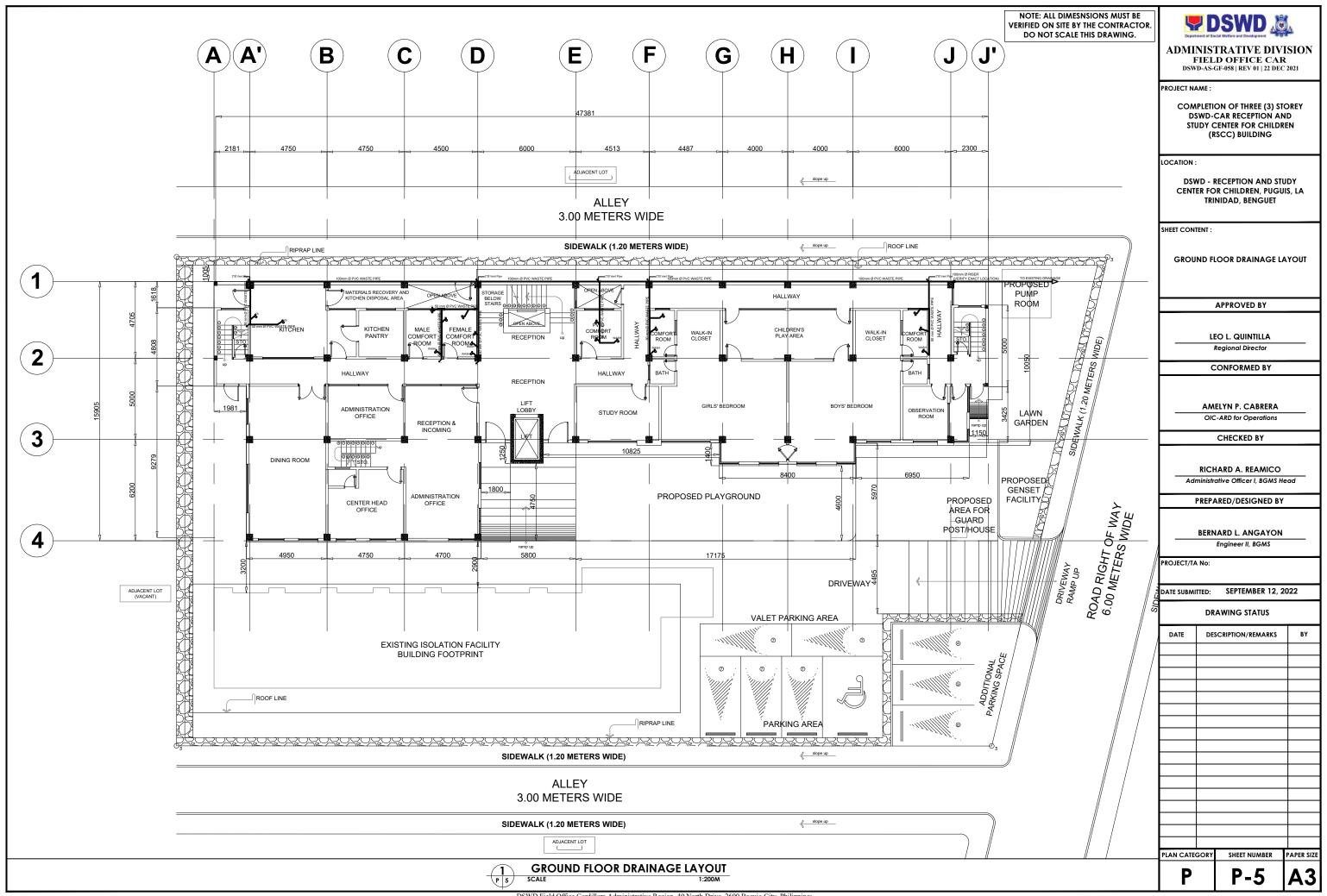


1.200W

ROOF DECK WATERLINE LAYOUT

SCALE





NOTE: ALL DIMESNSIONS MUST BE VERIFIED ON SITE BY THE CONTRACTOR.



PROJECT NAME :

COMPLETION OF THREE (3) STOREY DSWD-CAR RECEPTION AND STUDY CENTER FOR CHILDREN (RSCC) BUILDING

LOCATION:

DSWD - RECEPTION AND STUDY CENTER FOR CHILDREN, PUGUIS, LA TRINIDAD, BENGUET

SHEET CONTENT:

SECOND FLOOR DRAINAGE LAYOUT THIRD FLOOR DRAINAGE LAYOUT

APPROVED BY

LEO L. QUINTILLA Regional Director

CONFORMED BY

AMELYN P. CABRERA

OIC-ARD for Operations

CHECKED BY

RICHARD A. REAMICO

Administrative Officer I, BGMS Head

PREPARED/DESIGNED BY

BERNARD L. ANGAYON Engineer II, BGMS

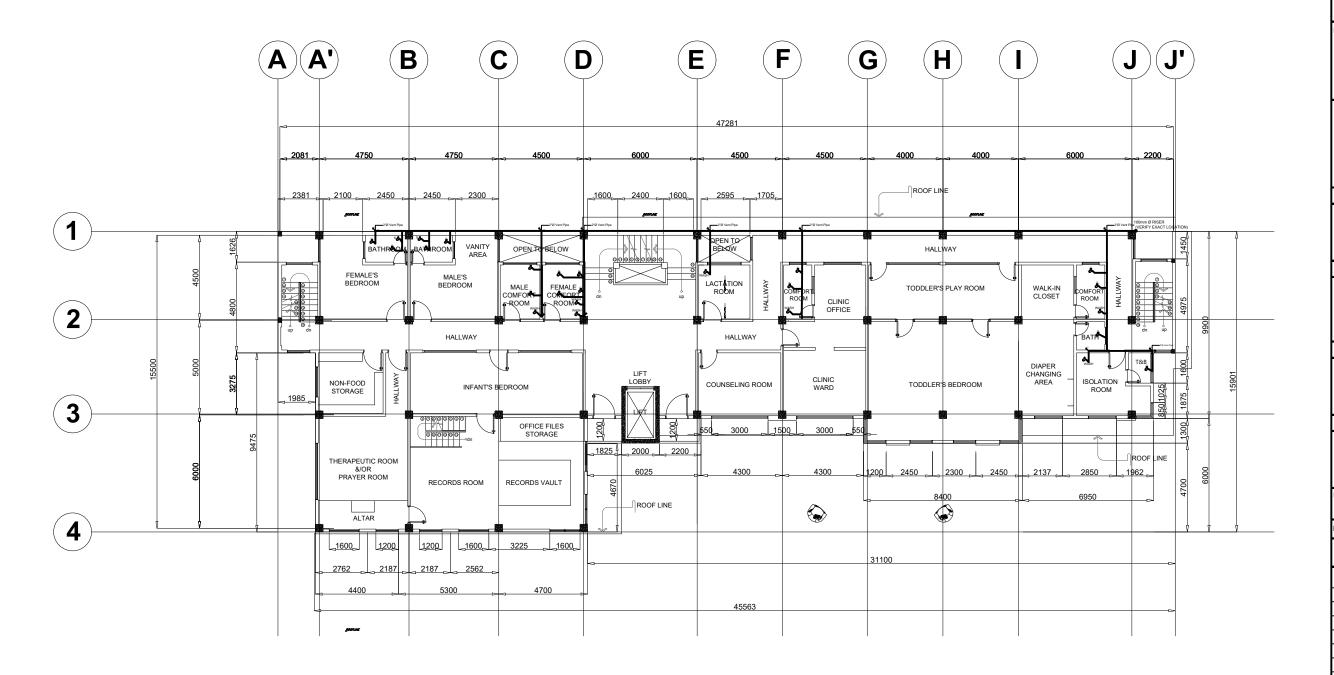
PROJECT/TA No:

SEPTEMBER 12, 2022 DATE SUBMITTED:

DRAWING STATUS

DATE BY DESCRIPTION/REMARKS PLAN CATEGOR **A3**

P-6



1.200W

THIRD FLOOR DRAINAGE LAYOUT

NOTE: ALL DIMESNSIONS MUST BE
VERIFIED ON SITE BY THE CONTRACTOR.
DO NOT SCALE THIS DRAWING.

2200

6000

PROVISION FOR ADOPTIVE PARENTS

COMFORT

CONTROL/ CCTV ROOM

3187

6950

__ ROOF LINE

PASSOVER

COUNTER

& KITCHEN PANTRY



PROJECT NAME :

COMPLETION OF THREE (3) STOREY DSWD-CAR RECEPTION AND STUDY CENTER FOR CHILDREN (RSCC) BUILDING

LOCATION:

DSWD - RECEPTION AND STUDY CENTER FOR CHILDREN, PUGUIS, LA TRINIDAD, BENGUET

SHEET CONTENT:

ROOF DECK DRAINAGE LAYOUT

APPROVED BY

LEO L. QUINTILLA

Regional Director

CONFORMED BY

AMELYN P. CABRERA

OIC-ARD for Operations

CHECKED BY

RICHARD A. REAMICO

Administrative Officer I, BGMS Head

PREPARED/DESIGNED BY

BERNARD L. ANGAYON

Engineer II, BGMS

PROJECT/TA No:

DATE SUBMITTED: SEPTEMBER 12, 2022

DRAWING STATUS

A3



B

4750

ADDITIONAL STORAGE ROOM

KITCHEN & BAR

4750

LINEN STORAGE ROOM

4950

15300

HALLWAY

SOCIAL HALL

2081

1981

4

D

4500

OPEN BELOW

MUSIC ROOM

SOCIAL HALL EXTENSION (BALCONY)

4500

E

6000

OPENBELOW

47281

4500

HALLWAY

13700

INFIRMARY

F

G

4500

NURSE STATION \mathbf{H}

HALLWAY

CONFERENCE ROOM

4000

30200

4000

DSWD

***Ansatrument of Sandal Welfare and Development NOTE: ALL DIMESNSIONS MUST BE VERIFIED ON SITE BY THE CONTRACTOR. DO NOT SCALE THIS DRAWING. ADMINISTRATIVE DIVISION FIELD OFFICE CAR DSWD-AS-GF-058 | REV 01 | 22 DEC 2021 PROJECT NAME : COMPLETION OF THREE (3) STOREY DSWD-CAR RECEPTION AND STUDY CENTER FOR CHILDREN (RSCC) BUILDING B E F G D \mathbf{H} LOCATION : DSWD - RECEPTION AND STUDY CENTER FOR CHILDREN, PUGUIS, LA TRINIDAD, BENGUET 47281 SHEET CONTENT: 4750 4500 6000 4500 **ROOF DECK DRAINAGE LAYOUT** 7175 APPROVED BY LEO L. QUINTILLA 4166 Regional Director ROOF DECK (LAUNDRY AREA) CONFORMED BY OVERHEAD WATER TANK LOCATION AMELYN P. CABRERA OIC-ARD for Operations CHECKED BY RICHARD A. REAMICO Administrative Officer I, BGMS Head PREPARED/DESIGNED BY 8000 BERNARD L. ANGAYON Engineer II, BGMS PROJECT/TA No: 6300 5100 SEPTEMBER 12, 2022 DATE SUBMITTED: 16200 29300 DRAWING STATUS DATE DESCRIPTION/REMARKS BY

PLAN CATEGOR

P-8

A3

ROOF DECK DRAINAGE LAYOUT
SCALE
1:200M

DSWD Field Office Cordillera Administrative Region, 40 North Drive, 2600 Baguio City, Philippines Email: focar(@dswd_gov.ph Tel. Nos.: (6374) 446-5961/662-0430 | (6302) 396-6580

Mobile Nos.: (63917) 871-9893/872-0256 | (63919) 065-5365 to 68 Website: www.car.dswd.gov.ph

STORAGE

NOTE: ALL DIMESNSIONS MUST BE SWD 🗸 VERIFIED ON SITE BY THE CONTRACTOR. ADMINISTRATIVE DIVISION FIELD OFFICE CAR DSWD-AS-GF-058 | REV 01 | 22 DEC 2021 PROJECT NAME : $(\mathbf{A})(\mathbf{A})$ (\mathbf{B}) C (\mathbf{D}) (E) (\mathbf{F}) (\mathbf{G}) (\mathbf{H}) (\mathbf{J}) COMPLETION OF THREE (3) STOREY DSWD-CAR RECEPTION AND STUDY CENTER FOR CHILDREN (RSCC) BUILDING LOCATION : DSWD - RECEPTION AND STUDY 2181 CENTER FOR CHILDREN, PUGUIS, LA TRINIDAD, BENGUET ALLEY SHEET CONTENT: 3.00 METERS WIDE **GROUND FLOOR SANITARY LAYOUT** SIDEWALK (1.20 METERS WIDE) ____ROOF LINE APPROVED BY KITCHEN WALK-IN CLOSET LEO L. QUINTILLA Regional Director HALLWAY HALLWAY CONFORMED BY RECEPTION STUDY ROOM RECEPTION & INCOMING AMELYN P. CABRERA (3)OIC-ARD for Operations 10825 CHECKED BY 8400 PROPOSED GENSET OF FACILITY PROPOSED PLAYGROUND MINISTRATION OFFICE PROPOSED AREA FOR RICHARD A. REAMICO GUARD POST/HOUSE Administrative Officer I, BGMS Head 4 PREPARED/DESIGNED BY 4700 DRIVEWAY BERNARD L. ANGAYON ADJACENT LOT (VACANT) Engineer II, BGMS EXISTING ISOLATION FACILITY
BUILDING FOOTPRINT

ROOF LINE

PARKING AREA

PARKING AREA

SIDEWALK (1.20 METERS WIDE) PROJECT/TA No: SEPTEMBER 12, 2022 DATE SUBMITTED: DRAWING STATUS BY DATE DESCRIPTION/REMARKS SIDEWALK (1.20 METERS WIDE) ALLEY 3.00 METERS WIDE SIDEWALK (1.20 METERS WIDE) slope up PLAN CATEGOR **GROUND FLOOR SANITARY LINE A3** P-9 1.200W



PROJECT NAME :

COMPLETION OF THREE (3) STOREY DSWD-CAR RECEPTION AND STUDY CENTER FOR CHILDREN (RSCC) BUILDING

LOCATION:

DSWD - RECEPTION AND STUDY CENTER FOR CHILDREN, PUGUIS, LA TRINIDAD, BENGUET

SHEET CONTENT:

SECOND FLOOR SANITARY LAYOUT THIRD FLOOR SANITARY LAYOUT

APPROVED BY

LEO L. QUINTILLA

Regional Director

CONFORMED BY

AMELYN P. CABRERA

OIC-ARD for Operations

CHECKED BY

RICHARD A. REAMICO

Administrative Officer I, BGMS Head

PREPARED/DESIGNED BY

BERNARD L. ANGAYON

Engineer II, BGMS

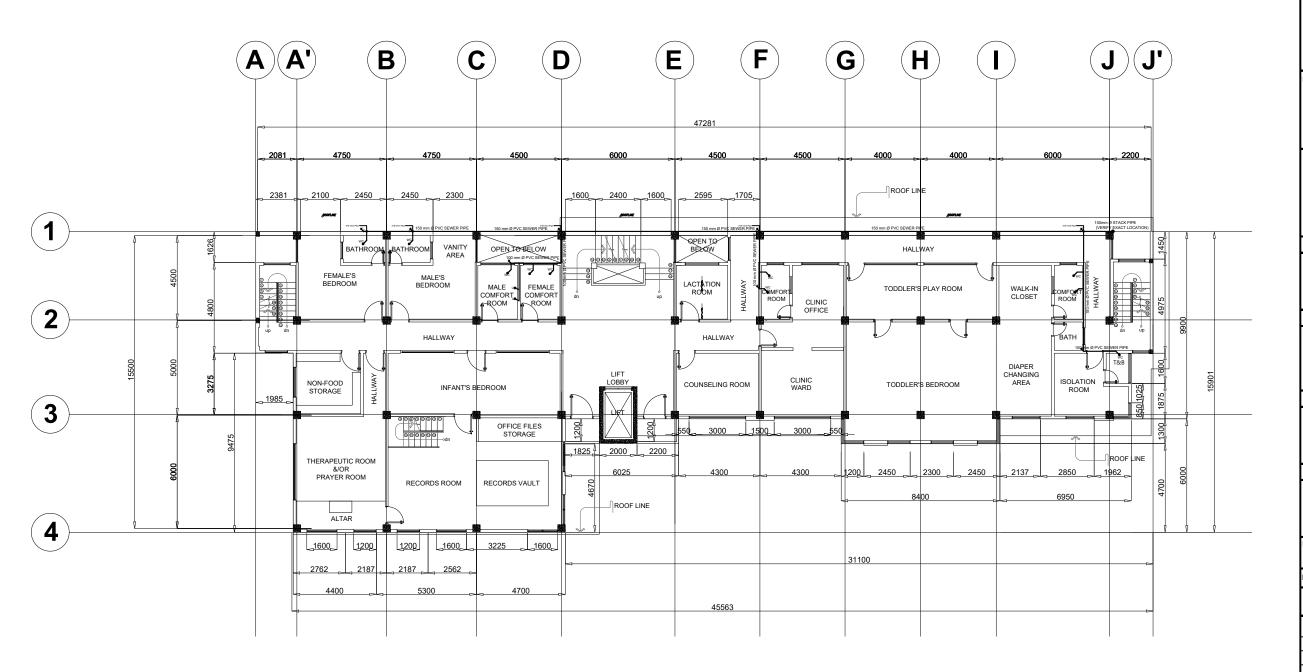
PROJECT/TA No:

DATE SUBMITTED: SEPTEMBER 12, 2022

DRAWING STATUS

PLAN CATEGORY SHEET NUMBER PAPER SIZE

P P-10 A3



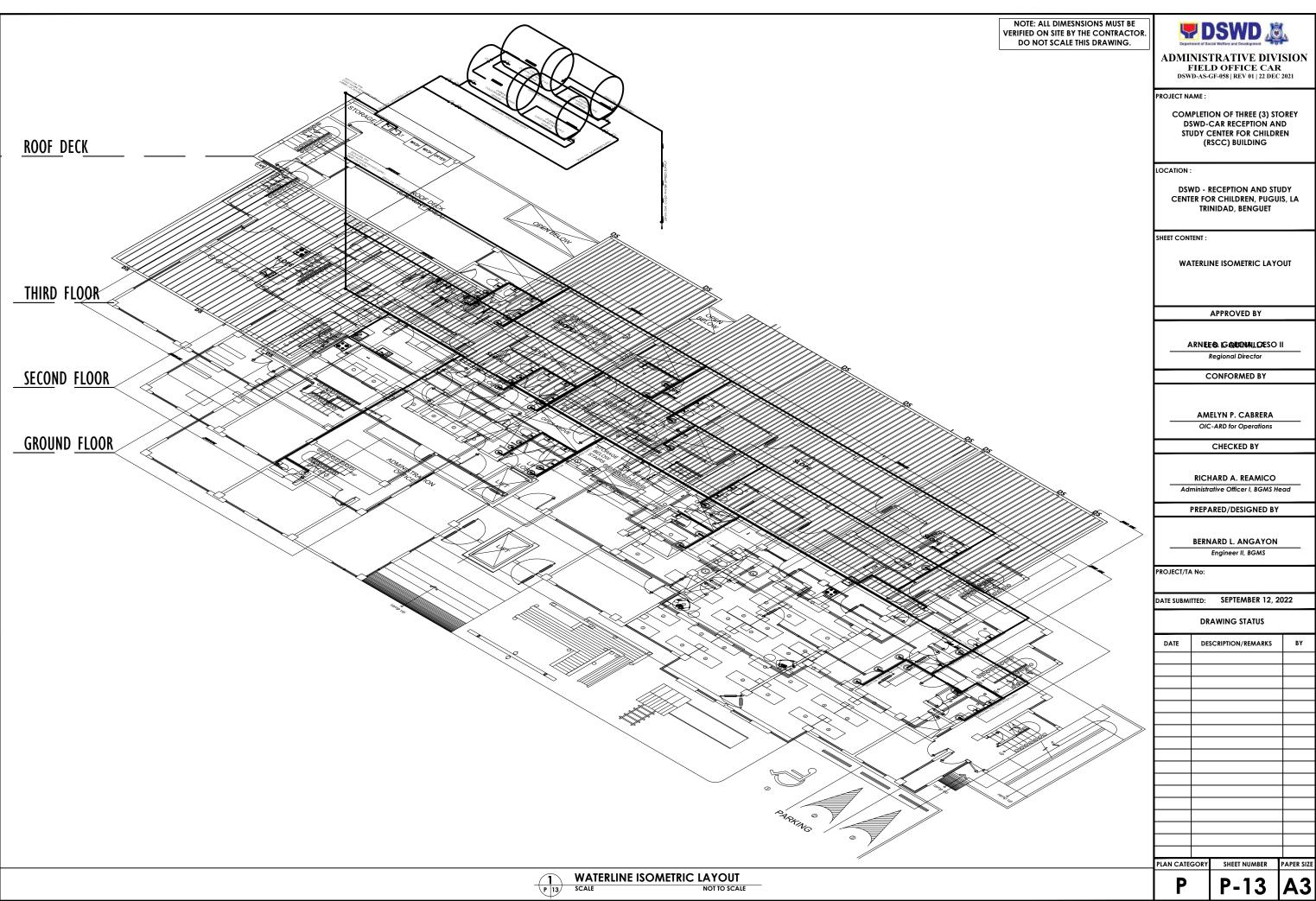
THIRD FLOOR SANITARY LINE
P 10 SCALE 1:200M

W DSWD NOTE: ALL DIMESNSIONS MUST BE VERIFIED ON SITE BY THE CONTRACTOR. ADMINISTRATIVE DIVISION FIELD OFFICE CAR DSWD-AS-GF-058 | REV 01 | 22 DEC 2021 PROJECT NAME : COMPLETION OF THREE (3) STOREY DSWD-CAR RECEPTION AND STUDY CENTER FOR CHILDREN (RSCC) BUILDING (\mathbf{E}) F (\mathbf{B}) (\mathbf{C}) (\mathbf{H}) (G)LOCATION: DSWD - RECEPTION AND STUDY CENTER FOR CHILDREN, PUGUIS, LA TRINIDAD, BENGUET 47281 SHEET CONTENT: 2081 4750 4500 6000 4500 2200 SECOND FLOOR SANITARY LAYOUT THIRD FLOOR SANITARY LAYOUT ROOF LINE APPROVED BY HALLWAY ARNEES. IG QRIONAL DESO II ADDITIONAL STORAGE ROOM LINEN STORAGE ROOM PWD PWD COMFORT ROOM OPENBELOW Regional Director BEDROOM PROVISION FOR ADOPTIVE PARENTS BATH COMFOR PHYSICIAN & NURSE STATION CONFORMED BY ROOM CONFERENCE ROOM COMFORT STORAGE HALLWAY HALLWAY AMELYN P. CABRERA OIC-ARD for Operations 1981 ASSOVER COUNTER CONTROL/ CHECKED BY & KITCHEN PANTRY MUSIC ROOM CCTV ROOM KITCHEN & BAR 3 RICHARD A. REAMICO Administrative Officer I, BGMS Head PREPARED/DESIGNED BY 4300 2812 3187 ____ROOF LINE SOCIAL HALL SOCIAL HALL EXTENSION (BALCONY) 13700 6950 BERNARD L. ANGAYON 30200 Engineer II, BGMS 5524 4 PROJECT/TA No: 4950 SEPTEMBER 12, 2022 DATE SUBMITTED: 4500 DRAWING STATUS 15300 DATE BY DESCRIPTION/REMARKS

THIRD FLOOR SANITARY LINE

PLAN CATEGOR

DSWD Water and Development NOTE: ALL DIMESNSIONS MUST BE VERIFIED ON SITE BY THE CONTRACTOR. ADMINISTRATIVE DIVISION FIELD OFFICE CAR
DSWD-AS-GF-058 | REV 01 | 22 DEC 2021 PROJECT NAME : COMPLETION OF THREE (3) STOREY DSWD-CAR RECEPTION AND STUDY CENTER FOR CHILDREN (RSCC) BUILDING LOCATION: B D (\mathbf{E}) \mathbf{G} (\mathbf{H}) DSWD - RECEPTION AND STUDY CENTER FOR CHILDREN, PUGUIS, LA TRINIDAD, BENGUET SHEET CONTENT: 47281 STORM DRAINAGE LAYOUT __ 2081 4750 4750 4500 6000 4500 4500 4000 4000 6000 APPROVED BY LEO L. QUINTILLA Regional Director CONFORMED BY AMELYN P. CABRERA OIC-ARD for Operations CHECKED BY RICHARD A. REAMICO Administrative Officer I, BGMS Head PREPARED/DESIGNED BY 8000 BERNARD L. ANGAYON Engineer II, BGMS PROJECT/TA No: SEPTEMBER 12, 2022 DATE SUBMITTED: 6300 5100 7700 DRAWING STATUS 16200 29300 BY DATE DESCRIPTION/REMARKS PLAN CATEGOR STORM DRAINAGE LAYOUT 1.200M

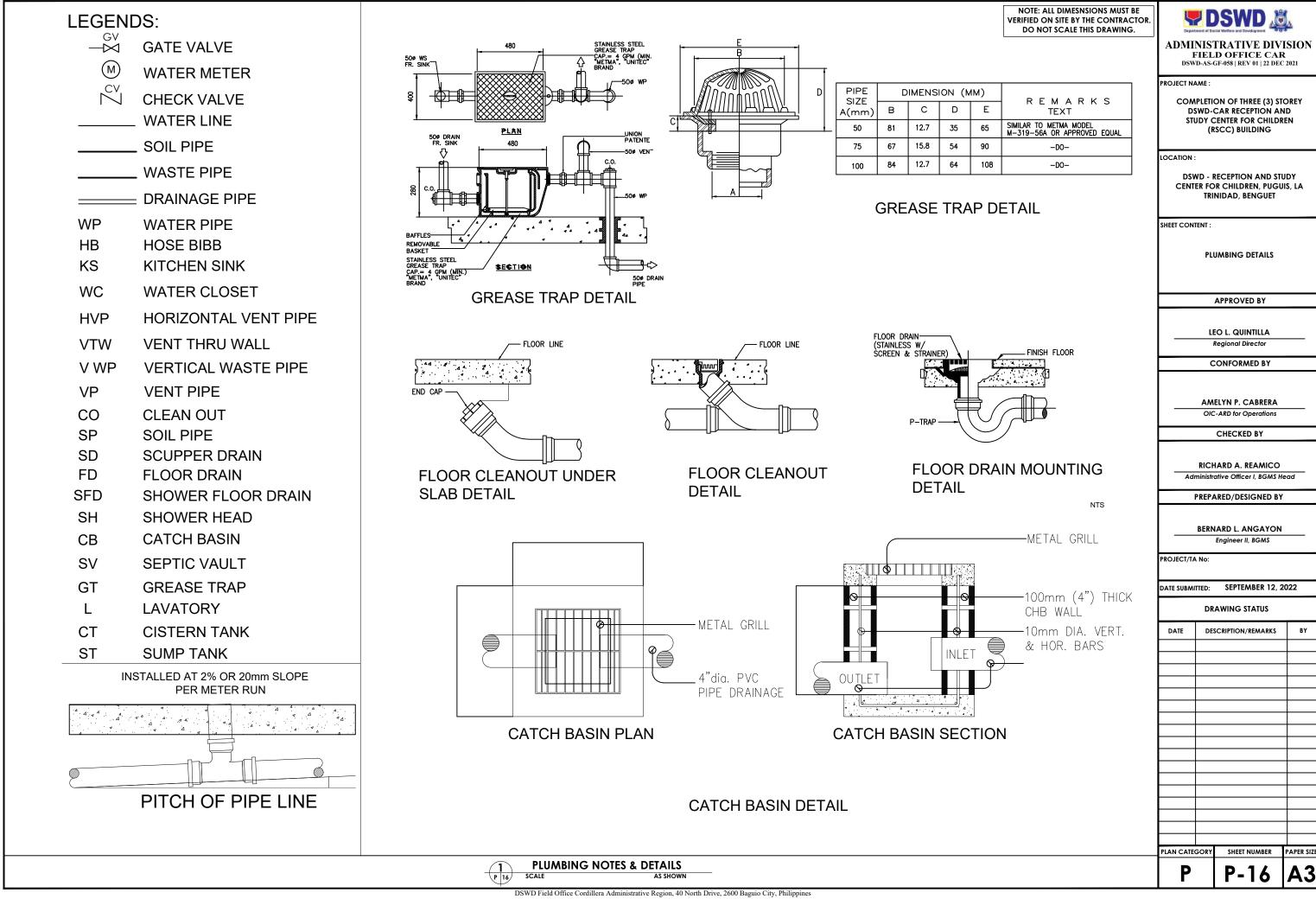


DSWD

Department of Social Welfare and Development NOTE: ALL DIMESNSIONS MUST BE VERIFIED ON SITE BY THE CONTRACTOR. ADMINISTRATIVE DIVISION FIELD OFFICE CAR DSWD-AS-GF-058 | REV 01 | 22 DEC 2021 PROJECT NAME: 50mm DIA. WASTEWATER PIPE VENT COMPLETION OF THREE (3) STOREY DSWD-CAR RECEPTION AND STUDY CENTER FOR CHILDREN (RSCC) BUILDING EWATER PIPE VENT LOCATION: 50mm DIA. WASTEWATER PIPE VENT DSWD - RECEPTION AND STUDY CENTER FOR CHILDREN, PUGUIS, LA TRINIDAD, BENGUET SHEET CONTENT: 50mm DIA. WASTEWATER PIPE VENT DRAINAGE LINE ISOMETRIC LAYOUT APPROVED BY LEO L. QUINTILLA Regional Director CONFORMED BY AMELYN P. CABRERA OIC-ARD for Operations 50mm DIA. WASTEWATER PIPE VENT CHECKED BY RICHARD A. REAMICO Administrative Officer I, BGMS Head PREPARED/DESIGNED BY BERNARD L. ANGAYON Engineer II, BGMS PROJECT/TA No: SEPTEMBER 12, 2022 DATE SUBMITTED: DRAWING STATUS DESCRIPTION/REMARKS PLAN CATEGORY DRAINAGE LINE ISOMETRIC LAYOUT NOT TO SCALE

DSWD

Department of Social Welfare and Development NOTE: ALL DIMESNSIONS MUST BE VERIFIED ON SITE BY THE CONTRACTOR. ADMINISTRATIVE DIVISION FIELD OFFICE CAR DSWD-AS-GF-058 | REV 01 | 22 DEC 2021 PROJECT NAME: COMPLETION OF THREE (3) STOREY DSWD-CAR RECEPTION AND STUDY CENTER FOR CHILDREN (RSCC) BUILDING LOCATION: 50mm DIA. SOIL PIPE VENT DSWD - RECEPTION AND STUDY CENTER FOR CHILDREN, PUGUIS, LA TRINIDAD, BENGUET SHEET CONTENT: 50mm DIA. SOIL PIPE VENT SANITARY LINE ISOMETRIC LAYOUT 50mm DIA. SOIL PIPE VENT APPROVED BY LEO L. QUINTILLA Regional Director CONFORMED BY AMELYN P. CABRERA OIC-ARD for Operations CHECKED BY mm DIA. SOIL PIPE VENT RICHARD A. REAMICO Administrative Officer I, BGMS Head PREPARED/DESIGNED BY BERNARD L. ANGAYON Engineer II, BGMS PROJECT/TA No: SEPTEMBER 12, 2022 DATE SUBMITTED: DRAWING STATUS DATE BY DESCRIPTION/REMARKS PLAN CATEGORY SANITARY LINE ISOMETRIC LAYOUT P-15 A3 NOT TO SCALE



P DSWD 🙇 FIELD OFFICE CAR

COMPLETION OF THREE (3) STOREY

PROJECT NAME .

MATERIAL SPECIFICATIONS

COLD WATER LINES - FROM TAPPING POINT TO WATER METER TO DISTRIBUTION TO RISER AND DOWNFEEDS SHALL BE GALVANIZED IRON (G.I.) PIPE SCHEDULE 40, CONFORMING TO ASTM A-120-80, "SUPERIOR", "SUPREME", "SOUTHERN PIPES" BRAND OR EQUAL. FITTINGS SHALL BE MALLEABLE IRON, CLASS 150. JOINTING SHALL BE SCREWED CONNECTION

FOR 65¢ AND BELOW AND FLANGE CONNECTION FOR 75¢ AND ABOVE.

PROVIDE CORROSION PROTECTION, COATED WITH PETROLEUM BASED PASTE AND WRAPPED WITH PETROLATUM TAPE "DENSO", "ECOSAN" BRAND.

FOR ROUGHING-IN OF TOILETS SHALL BE POLYPROPYLENE PIPE AND FITTINGS, CONFORMING TO ISO 15874 PN-20 MINIMUM RATING.JOINTING SHALL BE BY SOCKET FUSION. "AMICO", "ECOSAN" BRAND.

SCHEDULE OF G.I. PIPE DIAMETER EQUIVALENT TO PPRC / HDPI							
DESIGNED PIPE SIZE NOMINAL DIAMETER - G.I. PIPE, SCH. 40	PIPE DIAMETER EQU TO PPRC/HDPE PIPE		PIPE DIAMETER EQUIVALENT TO PPRC/HDPE PIPE(PN-16)				
INSIDE DIMENSION (MM)	OUTSIDE DIMENSION (MM)	THICKNESS (MM)	OUTSIDE DIMENSION (MM)	THICKNESS (MM)			
20	32	5.4	25	3.5			
25 40		6.7	32	4.4			
32	50	8.3	40	6.9			
40	40 63		63	8.6			
50	75	12.5	75	10.3			
65	90	15	90	12.3			
75	110	18.3	110	15.1			
100	140	23.3	140	23.3			
150	-	-	-	-			
200	_	_	_	_			

FOR LATERAL PIPE, SHALL BE POLYVINYL CHLORIDE (PVC) PIPES AND FITTINGS, WITH CELL

- NUMBER 124548; "NELTEX". "EMERALD", "MOLDEX", "CROWN PIPES" BRAND OR APPROVED EQUAL. JOINTING SHALL SOLVENT CEMENT JOINTING CONFORMING TO ASTM D2564.
- FOR STACKS SHALL BE HIGH DENSITY POLYETHYLENE (HDPE), POLYPROPYLENE PIPES AND FITTINGS, PN 10 MINIMUM RATING.

JOINTING SHALL BE ELECTRO FUSION. "GEBERIT"." VALSIR" BRAND.

FOR COLLECTORS SHALL BE HIGH DENSITY POLYETHYLENE (HDPE), POLYPROPYLENE PIPES AND FITTINGS, PN 10 MINIMUM RATING. JOINTING SHALL BE ELECTRO FUSION. "GEBERIT"." VALSIR" BRAND.

SHALL BE POLYVINYL CHLORIDE (PVC) PIPES AND FITTINGS CONFORMING TO ASTM D2729 AND ASTM D3311, SERIES 1000 II, VENT LINES / STACKS -"NELTEX","EMERALD","MOLDEX","CROWN PIPES"BRAND OR APPROVED EQUAL. JOINTING SHALL BE BY SOLVENT CEMENT

> SHALL BE POLYVINYL CHLORIDE (PVC) PIPES AND FITTINGS CONFORMING TO ASTM D2729 AND ASTM D3311.SERIES 1000 II.

"NELTEX","EMERALD","MOLDEX","CROWN PIPES"BRAND OR APPROVED EQUAL. JOINTING SHALL BE BY SOLVENT CEMENT JOINTING CONFORMING TO ASTM D2564.

VOLUMETRIC TYPE FOR 25MM AND BELOW. ROTARY VANE TYPE FOR 32MM AND

ABOVE."ROCKWELL", "BADGER", "SYNERGY", "AMICO" OR MWSI APPROVED.

"KENNEDY", "AMICO", "BERMAD", "OOVAL", "DOROT" OR EQUIVALENT.

- "JAMAN" BY EUROBRASS OR EQUIVALENT.

JOINTING CONFORMING TO ASTM D2564.

GENERAL NOTES

LEGEND:

WATER SUPPLY:

WM

GV

FAU

WC

LAV

FD

SD KS

VTR

FIXTURES:

WASTE LINE: CO

PIPE SIZE

IN A

SH

- Check Valve

- Water Meter

Shower Head

- Water Closet

Floor Drain

- Clean Out Vent

WATER SUPPLY LINE

SANITARY LINE

STORM DRAIN LINE

75 mm | 38.10 | 127.00 | 127.00

100 mm | 40.00 | 152.40 | 152.40

DIMENSION (mm)

36.10 101.60 101.60

FLOOR DRAIN DETAIL

С D

- Vent Thru Roof

- Shower Drain - Kitchen Sink

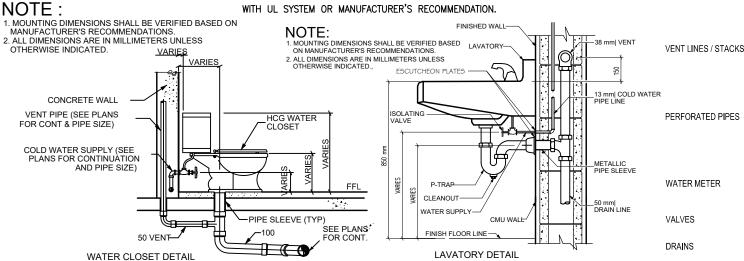
Lavatory

- Gate Valve

Faucet

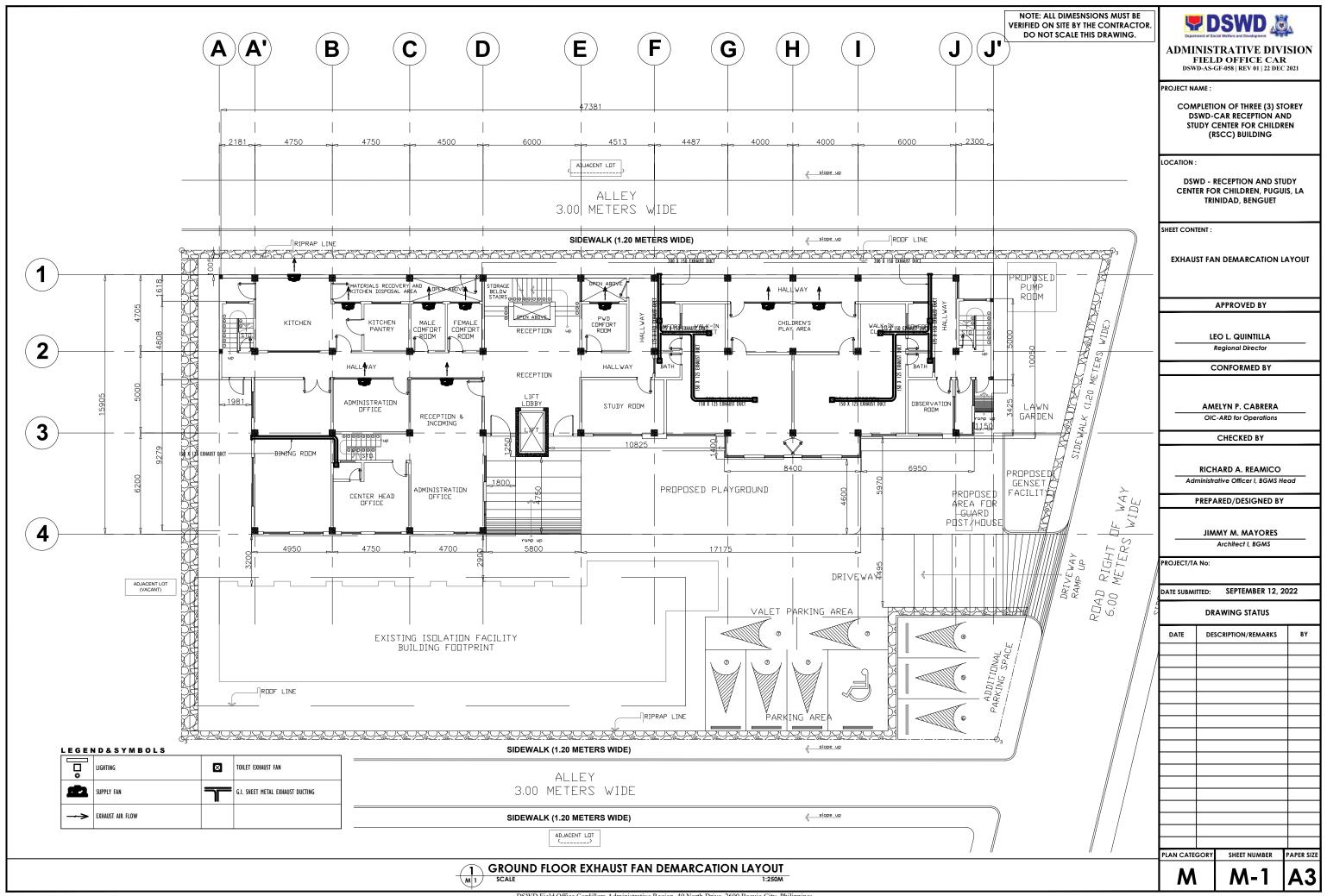
ALL PLUMBING WORKS INCLUDED HEREIN SHALL BE EXECUTED ACCORDING TO THE PROVISIONS OF THE PHILS. PLUMBING CODE. THE NATIONAL PLUMBING CODE AND RULES & REGULATIONS

- COORDINATE THE DRAWING WITH OTHER RELATED DRAWINGS AND SPECIFICATIONS. THE ENGINEER SHALL BE NOTIFIED IMMEDIATELY OF ANY DISCREPANCY FOUND THEREIN.
- ALL PIPES SHALL BE INSTALLED AS INDICATED ON PLANS. ANY RELOCATIONS REQUIRED FOR PROPER EXECUTION OF OTHER TRADE SHALL BE WITH PRIOR APPROVAL OF THE ARCHITECT/ENGINEER.
- PROPOSED SANITARY UTILITIES SHALL CONFORM TO THE ACTUAL LOCATION. DEPTH AND INVERT ELEVATION OF ALL EXISTING PIPES AND STRUCTURES AS VERIFIED BY THE
- ALL SLOPES FOR HORIZONTAL DRAINAGE SHALL MAINTAIN 1% UNLESS OTHERWISE SPECIFIED.
- SIZE OF WATER SUPPLY PIPES TO FIXTURES SHALL BE IN ACCORDANCE WITH THE MANUFACTURER'S INSTRUCTIONS.
- THE CONTRACTOR SHALL VERIFY ALL EXISTING UTILITIES AT SITE, COORDINATION THE WORKS WITH SEWER LINE EFFLUENT DISPOSAL POINT & WATER LINE SERVICE CONNECTING POINT UNLESS OTHERWISE SPECIFIED.
- ALL PIPE SIZES ARE IN MILLIMETERS AND ALL DIMENSIONS ARE IN METERS UNLESS OTHERWISE SPECIFIED.
- 9. ALL PIPE DIAMETER ARE INSIDE DIMENSION (NOMINAL) UNLESS OTHERWISE SPECIFIED.
- VERIFY ARCHITECTURAL PLANS FOR THE EXACT LOCATION OR SETTING OUT OF FLOOR DRAINS, FLOOR CLEAN-OUTS AND OTHER PLUMBING APPURTENANCES.
- ALL CONCEALED VALVES OR VALVES AT CEILING LEVEL SHALL BE PROVIDED WITH ACCESS MANHOLE
- RISERS AND STACKS SHALL BE PROVIDED WITH SWAY BRACES EVERY OTHER FLOOR STARTING AT GROUND FLOOR.
- PROVIDE ADAPTER FITTINGS FOR DISSIMILAR MATERIALS.
- 14. ALL PVC PIPE PENETRATING THROUGH CONCRETE FLOOR, WALL OR BLOCK WALL SHALL BE PROVIDED WITH FIRE STOP SEALANT AND FIRE STOP COLLAR. INSTALLATION SHALL CONFORM WITH UL SYSTEM OR MANUFACTURER'S RECOMMENDATION.



WATER METER VALVES DRAINS

PLUMBING NOTES & DETAILS AS SHOWN PLAN CATEGOR



NOTE: ALL DIMESNSIONS MUST BE VERIFIED ON SITE BY THE CONTRACTOR.



PROJECT NAME :

COMPLETION OF THREE (3) STOREY DSWD-CAR RECEPTION AND STUDY CENTER FOR CHILDREN (RSCC) BUILDING

LOCATION:

DSWD - RECEPTION AND STUDY CENTER FOR CHILDREN, PUGUIS, LA TRINIDAD, BENGUET

SHEET CONTENT:

EXHAUST FAN DEMARCATION LAYOUT

APPROVED BY

LEO L. QUINTILLA Regional Director

CONFORMED BY

AMELYN P. CABRERA

OIC-ARD for Operations

CHECKED BY

RICHARD A. REAMICO Administrative Officer I, BGMS Head

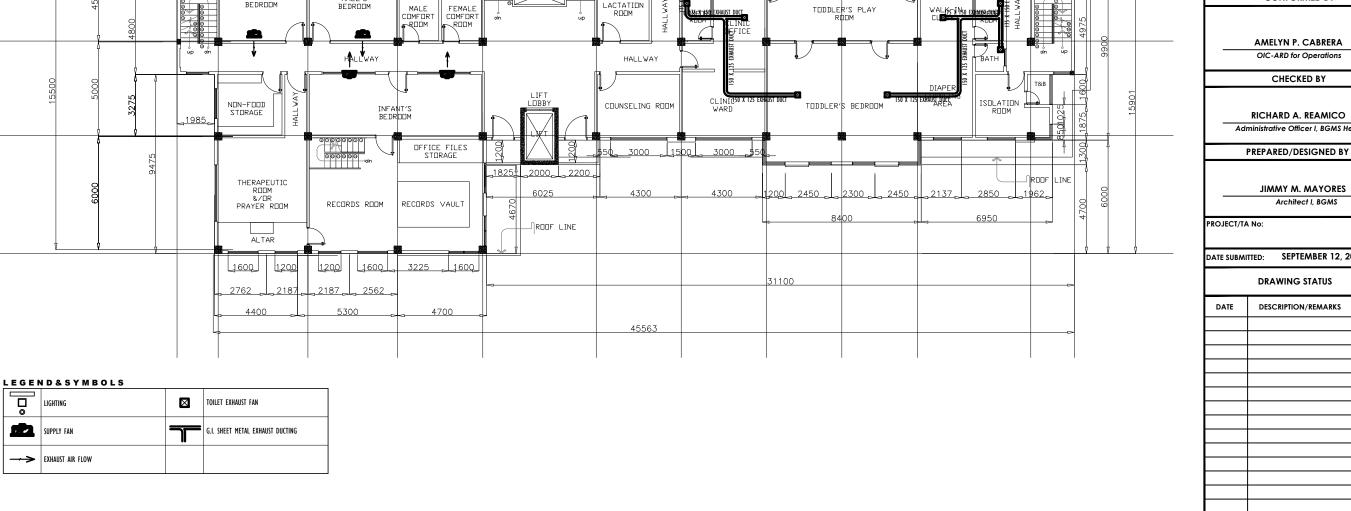
JIMMY M. MAYORES Architect I, BGMS

SEPTEMBER 12, 2022

DRAWING STATUS

Т	DATE	DESCRIPTION/REMARKS	BY
L			
L			
L			
L			
L			
L			
L			
L			
┝			
┝			
┝			
\vdash			
H			
⊢			
\vdash			
L		<u> </u>	

M-2 A3



F

G

4500

200 X 150 EXHAUST DUCT

 \mathbf{H}

6000

200 X 150 EXHAUST DUCT

2200

4000

_∫ROOF L

TODDLER'S PLAY

 (\mathbf{E})

6000

1600 2400 1600

47281

LACTATION ROOM

4500

2595 __1705

 \mathbf{B}

2450

2081

2381

3

4

C

4750

MALE'S BEDROOM

2300

VANIT

ARFA

2450

D

4500

SECOND FLOOR EXHAUST FAN DEMARCATION LAYOUT

SCALE

2200

_______RDDF LINE



PROJECT NAME :

COMPLETION OF THREE (3) STOREY DSWD-CAR RECEPTION AND STUDY CENTER FOR CHILDREN (RSCC) BUILDING

LOCATION:

DSWD - RECEPTION AND STUDY CENTER FOR CHILDREN, PUGUIS, LA TRINIDAD, BENGUET

SHEET CONTENT:

EXHAUST FAN DEMARCATION LAYOUT

APPROVED BY

LEO L. QUINTILLA Regional Director

CONFORMED BY

AMELYN P. CABRERA

OIC-ARD for Operations

CHECKED BY

RICHARD A. REAMICO Administrative Officer I, BGMS Head

PREPARED/DESIGNED BY

JIMMY M. MAYORES Architect I, BGMS

PROJECT/TA No:

SEPTEMBER 12, 2022 DATE SUBMITTED:

DRAWING STATUS

DATE	DESC	RIPTION	I/REMAI	RKS	BY
PLAN CATEO	ORY	SHEET	NUMBE	R	PAPER S



 \mathbf{E}

47281

PWD COMFORT ROOM

BALCONY

ROOF LINE

HALLWAY

13700

INFIRMARY

F

H

A HALLWAY

CONFERENCE ROOM

 \mathbf{G}

200 X 150 EXHAUST DUCT

4300

150 X 125 EXHAUST DUCT

30200

DSWD Field Office Cordillera Administrative Region, 40 North Drive, 2600 Baguio City, Philippines Email: focar@dswd.gov.ph Tel. Nos.: (6374) 446-5961/662-0430 | (6302) 396-6580 Mobile Nos.: (63917) 871-9893/872-0256 | (63919) 065-5365 to 68 Website: www.car.dswd.gov.ph

 \mathbf{B}

ADDITIONAL STORAGE

KITCHEN & BAR

4950

LINEN STORAGE ROOM

HALLWAY

4950

15300

SOCIAL HALL

2081

_1981

0

SUPPLY FAN

C

D

FEMALE COMFOR ROOM

BALCON

MUSIC ROOM

SUCIAL HALL EXTENSION (BALCONY)

5524

4500

MALE COMFORT ROOM

M-3 A3

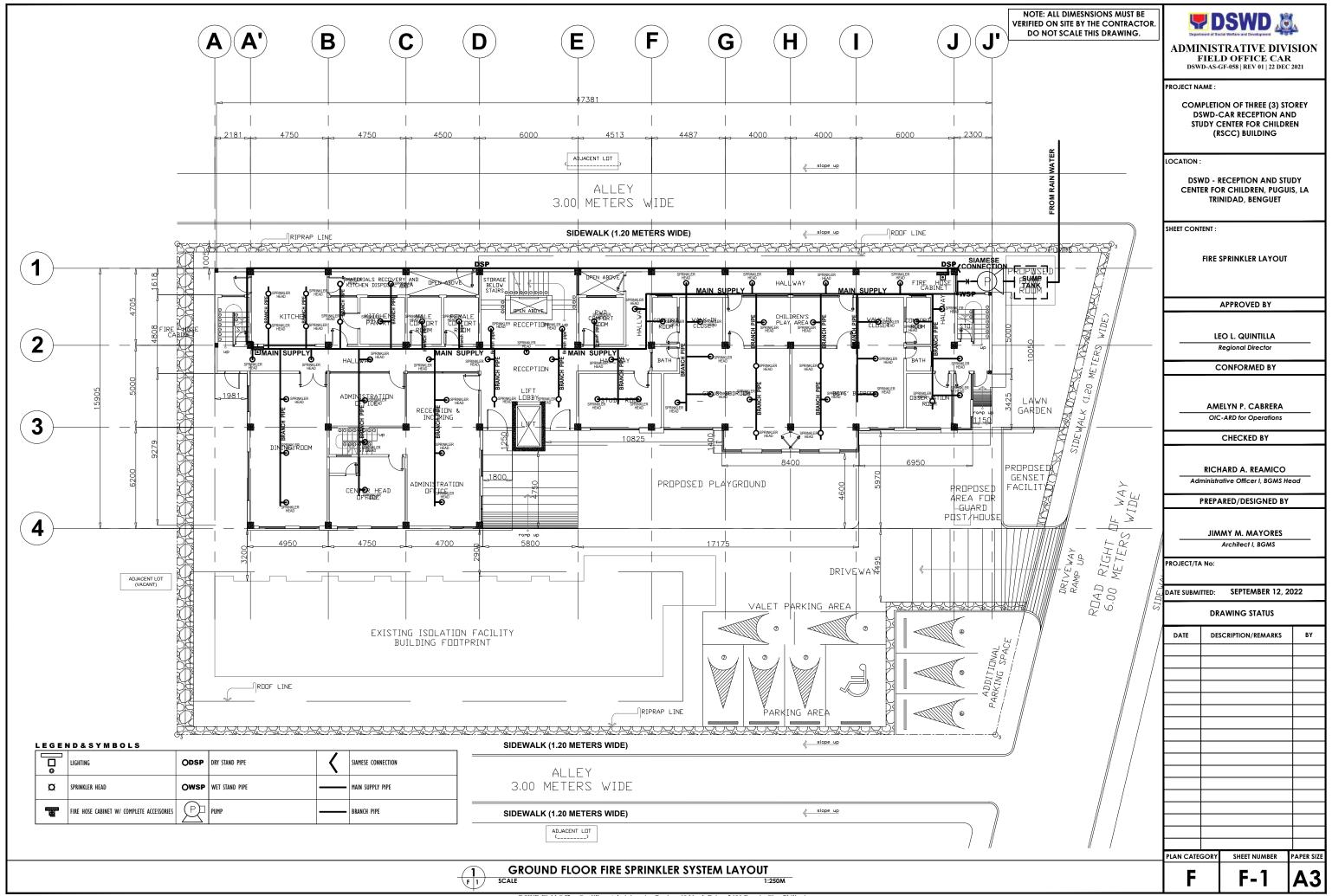
ROOF LINE

150 X 125 EXFAUST DUCFF

CONTROL

3187

LEGEND&SYMBOLS \boxtimes TOILET EXHAUST FAN G.I. SHEET METAL EXHAUST DUCTING EXHAUST AIR FLOW

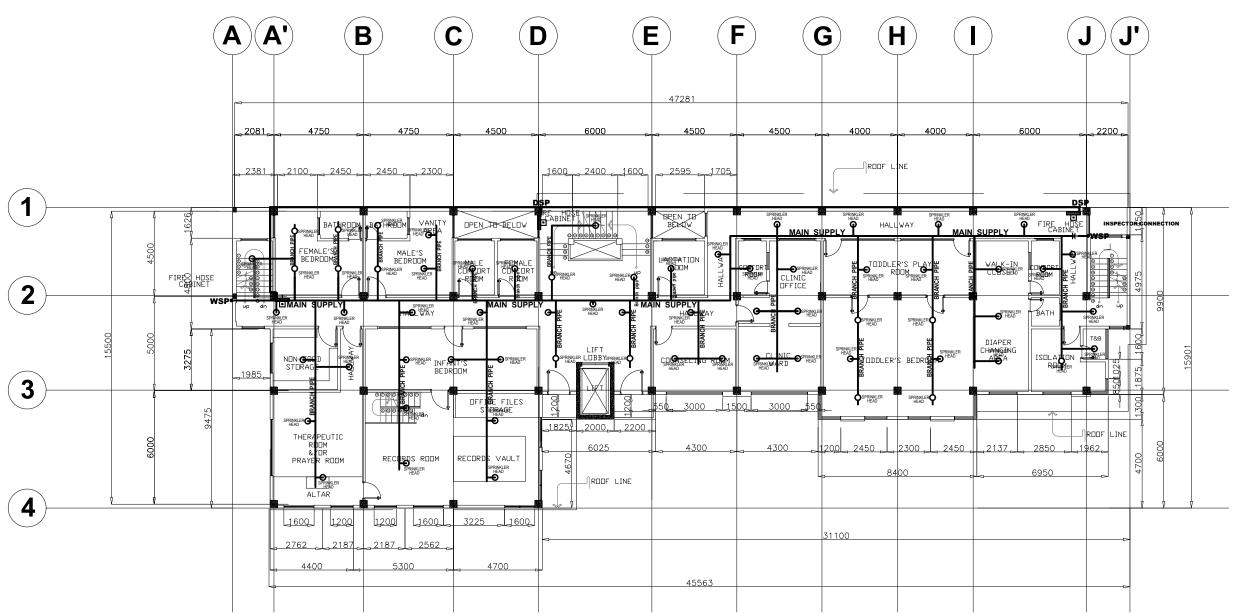


SWD 🕸 NOTE: ALL DIMESNSIONS MUST BE VERIFIED ON SITE BY THE CONTRACTOR. ADMINISTRATIVE DIVISION FIELD OFFICE CAR DSWD-AS-GF-058 | REV 01 | 22 DEC 2021 PROJECT NAME : COMPLETION OF THREE (3) STOREY DSWD-CAR RECEPTION AND STUDY CENTER FOR CHILDREN (RSCC) BUILDING LOCATION: DSWD - RECEPTION AND STUDY CENTER FOR CHILDREN, PUGUIS, LA TRINIDAD, BENGUET SHEET CONTENT: FIRE SPRINKLER LAYOUT APPROVED BY LEO L. QUINTILLA Regional Director CONFORMED BY AMELYN P. CABRERA OIC-ARD for Operations CHECKED BY RICHARD A. REAMICO Administrative Officer I, BGMS Head PREPARED/DESIGNED BY 6950 JIMMY M. MAYORES Architect I, BGMS PROJECT/TA No: SEPTEMBER 12, 2022 DATE SUBMITTED. DRAWING STATUS BY DATE DESCRIPTION/REMARKS

PLAN CATEGOR

F-2

A3



L	LEGEND&SYMBOLS								
		LIGHTING	ODSP	DRY STAND PIPE	\	SIAMESE CONNECTION			
	¤	SPRINKLER HEAD	OWSP	WET STAND PIPE		MAIN SUPPLY PIPE			
		FIRE HOSE CABINET W/ COMPLETE ACCESSORIES		PUMP		BRANCH PIPE			

SECOND FLOOR FIRE SPRINKLER SYSTEM LAYOUT
SCALE 1:250M

____ROOF LINE

2200

6000



PROJECT NAME :

COMPLETION OF THREE (3) STOREY DSWD-CAR RECEPTION AND STUDY CENTER FOR CHILDREN (RSCC) BUILDING

LOCATION:

DSWD - RECEPTION AND STUDY CENTER FOR CHILDREN, PUGUIS, LA TRINIDAD, BENGUET

SHEET CONTENT:

FIRE SPRINKLER LAYOUT

APPROVED BY

LEO L. QUINTILLA

Regional Director

CONFORMED BY

AMELYN P. CABRERA

OIC-ARD for Operations

CHECKED BY

RICHARD A. REAMICO

Administrative Officer I, BGMS Head

PREPARED/DESIGNED BY

JIMMY M. MAYORES

Architect I, BGMS

PROJECT/TA No:

DATE SUBMITTED: SEPTEMBER 12, 2022

DRAWING STATUS

	DATE	DE	SCRIPTION/REMARKS	BY
_	PLAN CATE	GORY	SHEET NUMBER	PAPER SIZE
	F		F-3	A3



E

6000

47281

4500

F

 (\mathbf{H})

4000

4000

G

4500

D

B

4750

2081

FIRE HOSE CABINET W/ COMPLETE ACCESSORIES

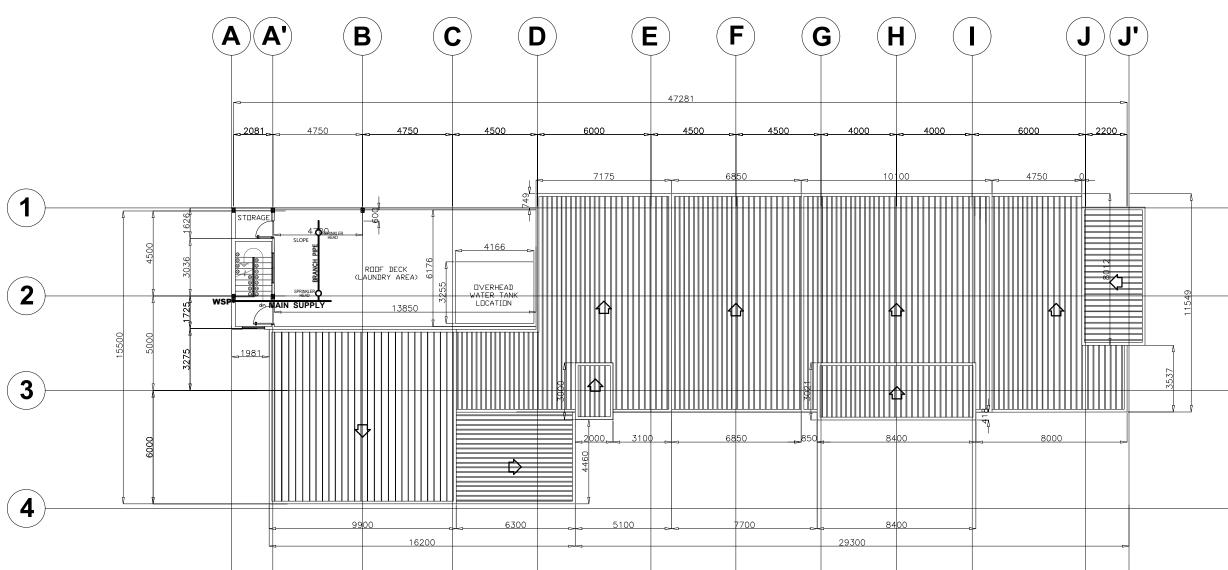
C

4500

4750

BRANCH PIPE

STATE OF THE PART NOTE: ALL DIMESNSIONS MUST BE VERIFIED ON SITE BY THE CONTRACTOR. ADMINISTRATIVE DIVISION FIELD OFFICE CAR DSWD-AS-GF-058 | REV 01 | 22 DEC 2021 PROJECT NAME : COMPLETION OF THREE (3) STOREY DSWD-CAR RECEPTION AND STUDY CENTER FOR CHILDREN (RSCC) BUILDING LOCATION : DSWD - RECEPTION AND STUDY CENTER FOR CHILDREN, PUGUIS, LA TRINIDAD, BENGUET SHEET CONTENT: 4750 FIRE SPRINKLER LAYOUT APPROVED BY LEO L. QUINTILLA Regional Director CONFORMED BY AMELYN P. CABRERA OIC-ARD for Operations CHECKED BY RICHARD A. REAMICO Administrative Officer I, BGMS Head PREPARED/DESIGNED BY JIMMY M. MAYORES Architect I, BGMS PROJECT/TA No: SEPTEMBER 12, 2022 DATE SUBMITTED: DRAWING STATUS DATE DESCRIPTION/REMARKS BY

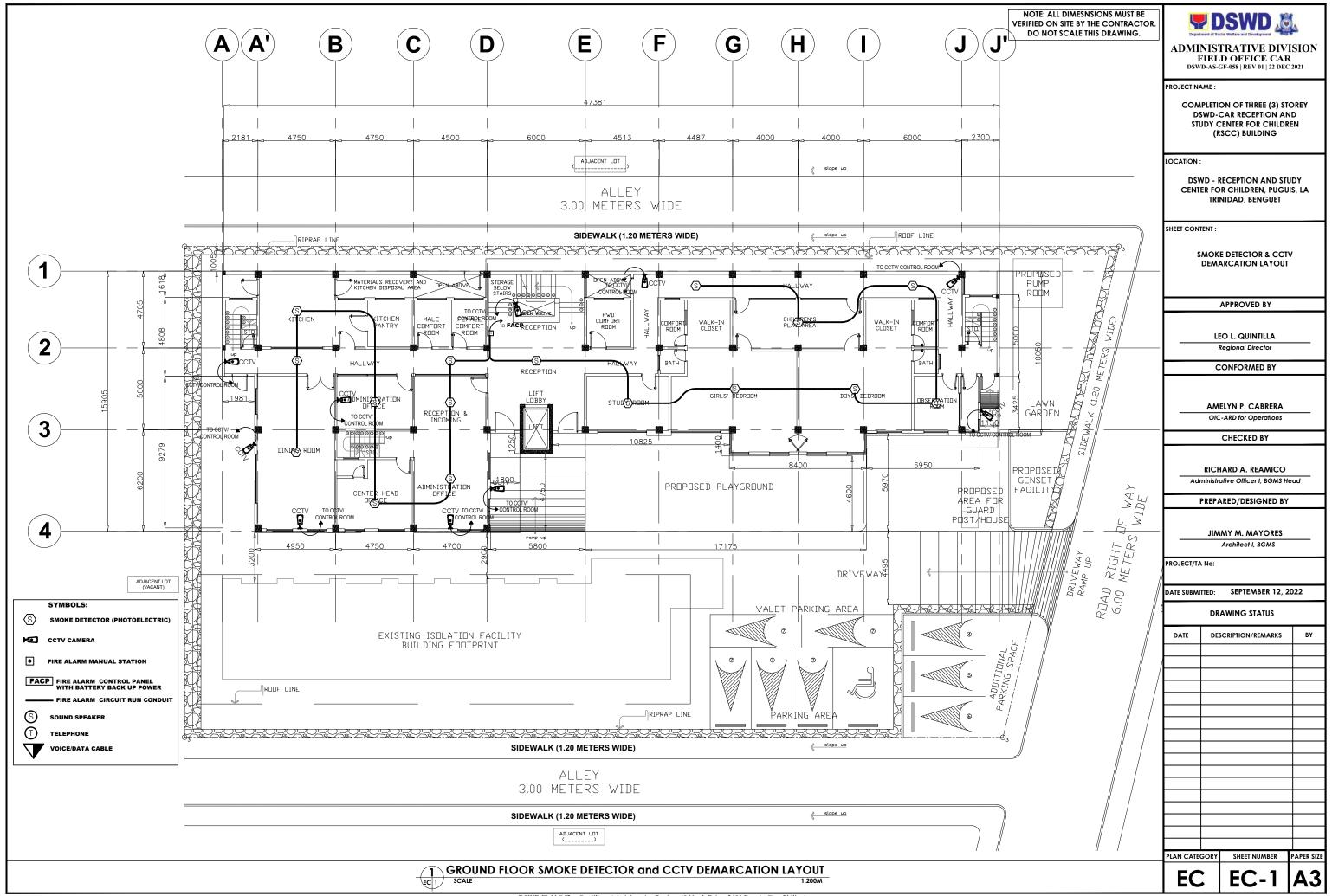


- 1								
		LIGHTING	ODSP	DRY STAND PIPE	<	SIAMESE CONNECTION		
	¤	SPRINKLER HEAD	OWSP	WET STAND PIPE		MAIN SUPPLY PIPE		
		FIRE HOSE CABINET W/ COMPLETE ACCESSORIES		PUMP		BRANCH PIPE		

A3

PLAN CATEGOR

1.250M





PROJECT NAME :

COMPLETION OF THREE (3) STOREY DSWD-CAR RECEPTION AND STUDY CENTER FOR CHILDREN (RSCC) BUILDING

LOCATION :

DSWD - RECEPTION AND STUDY CENTER FOR CHILDREN, PUGUIS, LA TRINIDAD, BENGUET

SHEET CONTENT:

SMOKE DETECTOR & CCTV DEMARCATION LAYOUT

APPROVED BY

LEO L. QUINTILLA

Regional Director

CONFORMED BY

AMELYN P. CABRERA

OIC-ARD for Operations

CHECKED BY

RICHARD A. REAMICO

Administrative Officer I, BGMS Head

PREPARED/DESIGNED BY

JIMMY M. MAYORES

Architect I, BGMS

PROJECT/TA No:

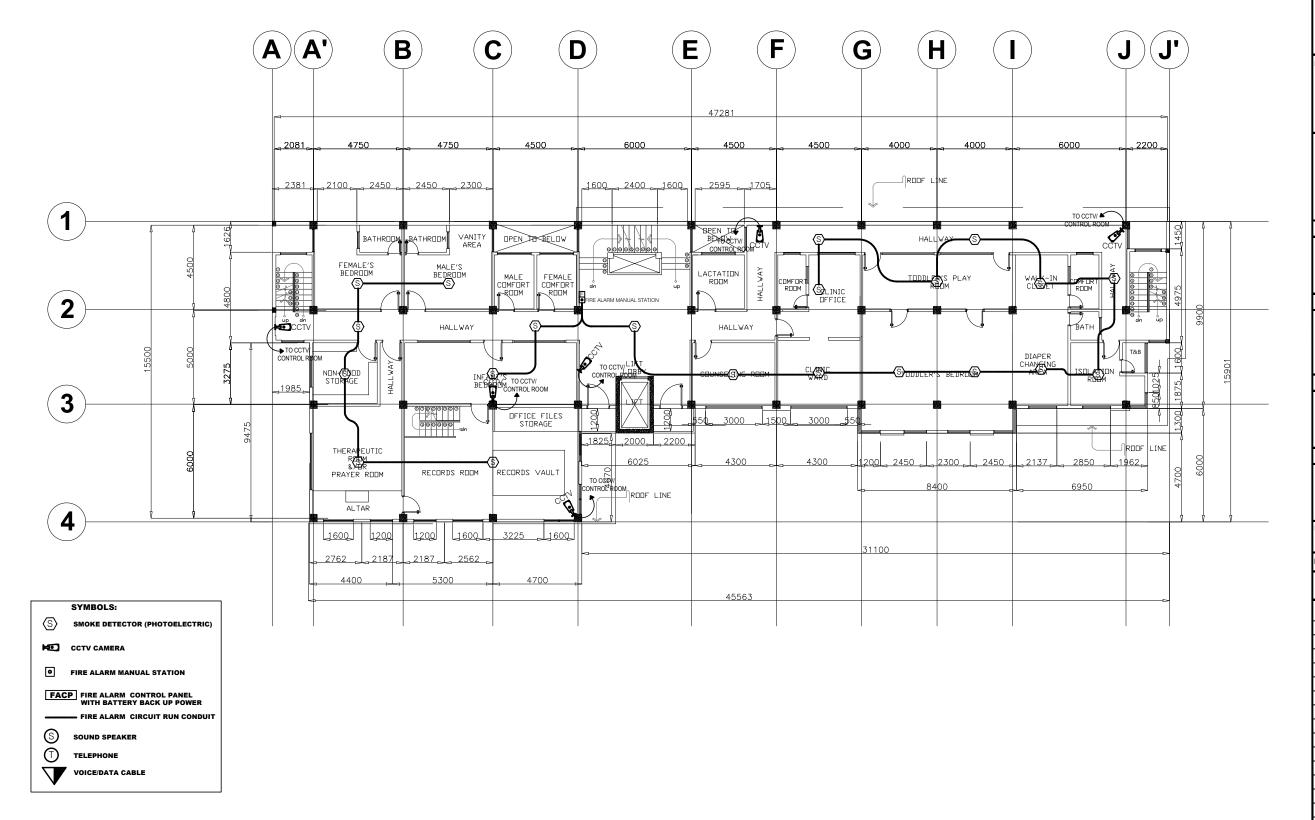
DATE SUBMITTED: SEPTEMBER 12, 2022

DRAWING STATUS

DATE DESCRIPTION/REMARKS BY

PLAN CATEGORY SHEET NUMBER PAPER SI

EC-2





PROJECT NAME :

COMPLETION OF THREE (3) STOREY DSWD-CAR RECEPTION AND STUDY CENTER FOR CHILDREN (RSCC) BUILDING

LOCATION:

DSWD - RECEPTION AND STUDY CENTER FOR CHILDREN, PUGUIS, LA TRINIDAD, BENGUET

SHEET CONTENT:

SMOKE DETECTOR & CCTV DEMARCATION LAYOUT

APPROVED BY

LEO L. QUINTILLA

Regional Director

CONFORMED BY

AMELYN P. CABRERA

OIC-ARD for Operations

CHECKED BY

RICHARD A. REAMICO

Administrative Officer I, BGMS Head

PREPARED/DESIGNED BY

JIMMY M. MAYORES

Architect I, BGMS

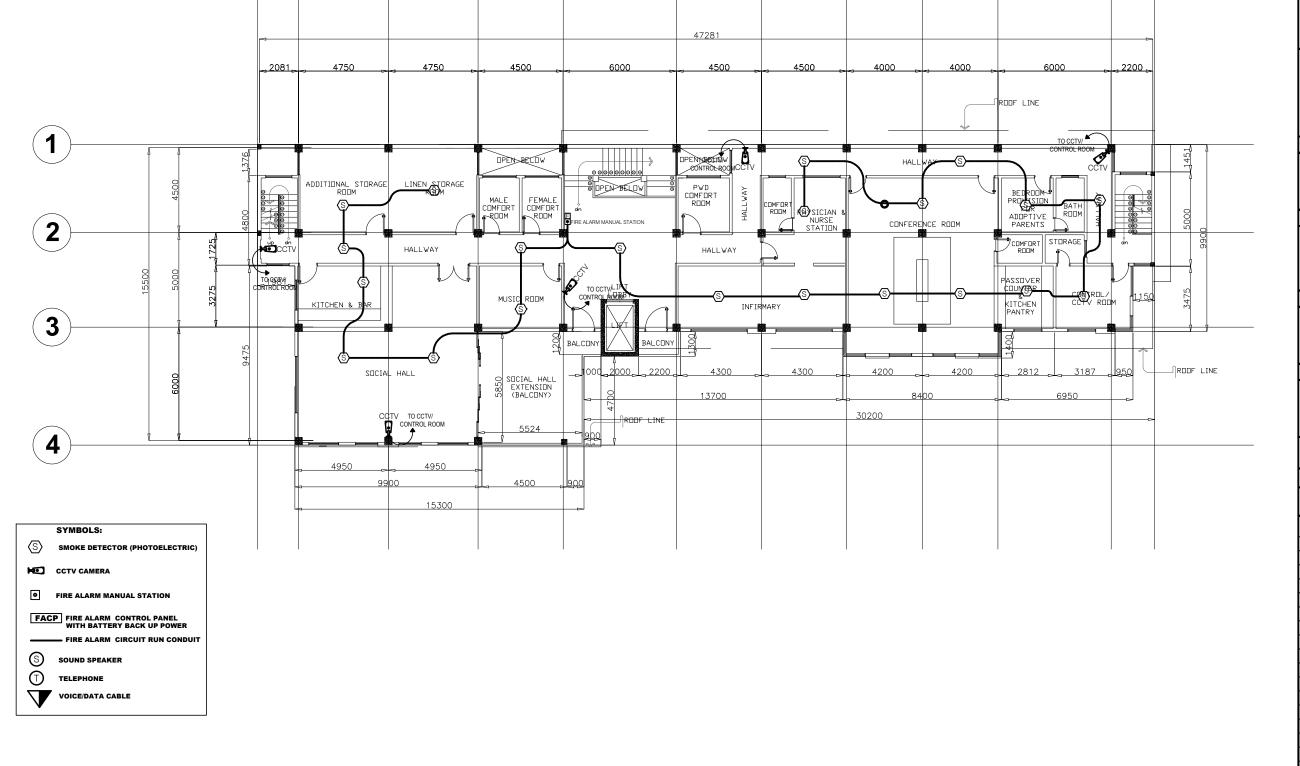
PROJECT/TA No:

DATE SUBMITTED: SEPTEMBER 12, 2022

DRAWING STATUS

PLAN CATEGORY SHEET NUMBER PAPER SIZE

EC EC-3 A3



E

F

 \mathbf{G}

 (\mathbf{H})

 (\mathbf{B})

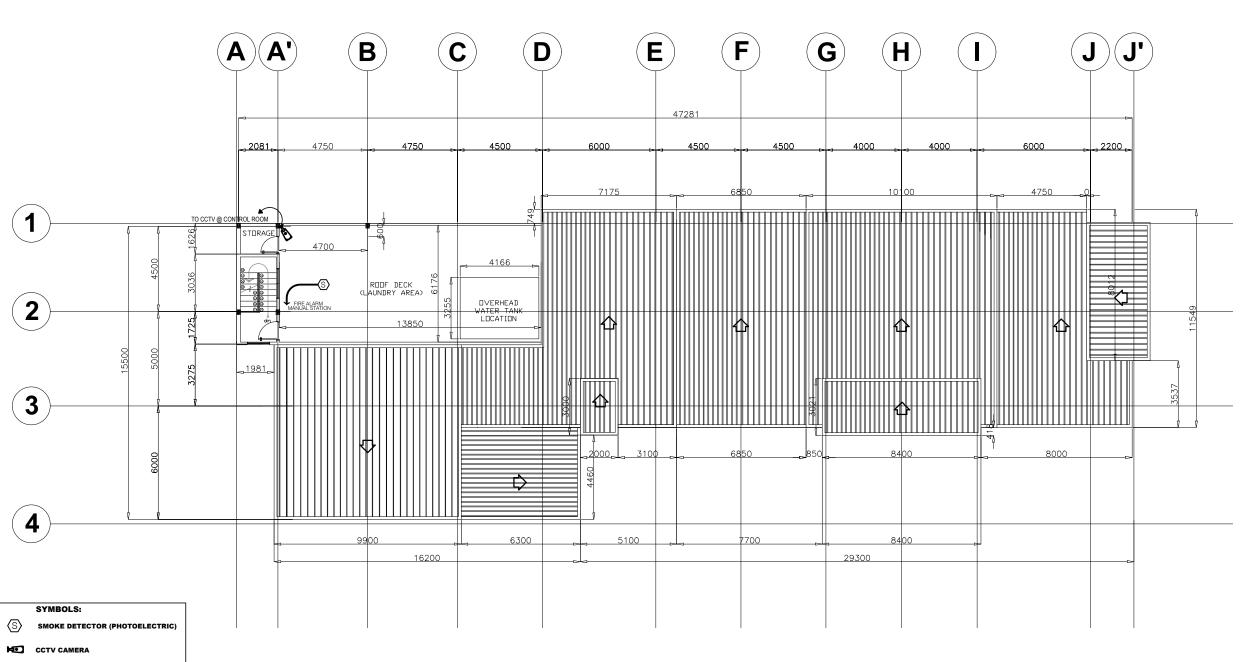
C

D

THIRD FLOOR SMOKE DETECTOR and CCTV DEMARCATION LAYOUT

NOTE: ALL DIMESNSIONS MUST BE SWD 🗸 VERIFIED ON SITE BY THE CONTRACTOR. DO NOT SCALE THIS DRAWING. ADMINISTRATIVE DIVISION FIELD OFFICE CAR DSWD-AS-GF-058 | REV 01 | 22 DEC 2021 PROJECT NAME : COMPLETION OF THREE (3) STOREY DSWD-CAR RECEPTION AND STUDY CENTER FOR CHILDREN (RSCC) BUILDING LOCATION : DSWD - RECEPTION AND STUDY CENTER FOR CHILDREN, PUGUIS, LA TRINIDAD, BENGUET SHEET CONTENT: 2200 SMOKE DETECTOR & CCTV **DEMARCATION LAYOUT** APPROVED BY LEO L. QUINTILLA Regional Director CONFORMED BY AMELYN P. CABRERA OIC-ARD for Operations CHECKED BY RICHARD A. REAMICO Administrative Officer I, BGMS Head PREPARED/DESIGNED BY 8000 JIMMY M. MAYORES Architect I, BGMS PROJECT/TA No: SEPTEMBER 12, 2022 DATE SUBMITTED. DRAWING STATUS DATE DESCRIPTION/REMARKS

EC-4



ROOF DECK SMOKE DETECTOR and CCTV DEMARCATION LAYOUT

• FIRE ALARM MANUAL STATION

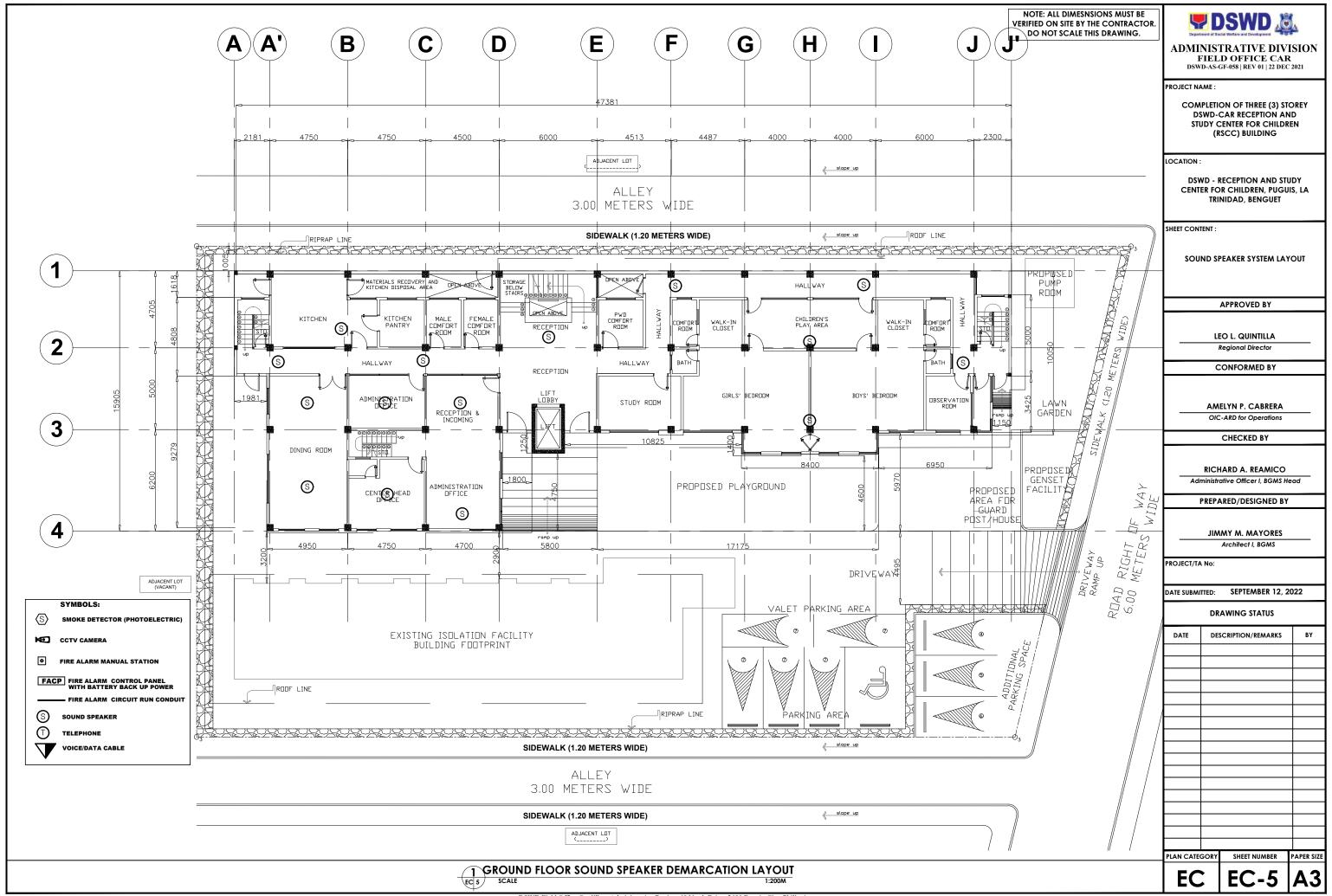
SOUND SPEAKER TELEPHONE VOICE/DATA CABLE

 \odot

FACP FIRE ALARM CONTROL PANEL WITH BATTERY BACK UP POWER

- FIRE ALARM CIRCUIT RUN CONDUIT

1.200M





PROJECT NAME :

COMPLETION OF THREE (3) STOREY DSWD-CAR RECEPTION AND STUDY CENTER FOR CHILDREN (RSCC) BUILDING

LOCATION:

DSWD - RECEPTION AND STUDY CENTER FOR CHILDREN, PUGUIS, LA TRINIDAD, BENGUET

SHEET CONTENT:

SOUND SPEAKER SYSTEM LAYOUT

APPROVED BY

LEO L. QUINTILLA

Regional Director

CONFORMED BY

AMELYN P. CABRERA

OIC-ARD for Operations

CHECKED BY

RICHARD A. REAMICO

Administrative Officer I, BGMS Head

PREPARED/DESIGNED BY

JIMMY M. MAYORES

Architect I, BGMS

PROJECT/TA No:

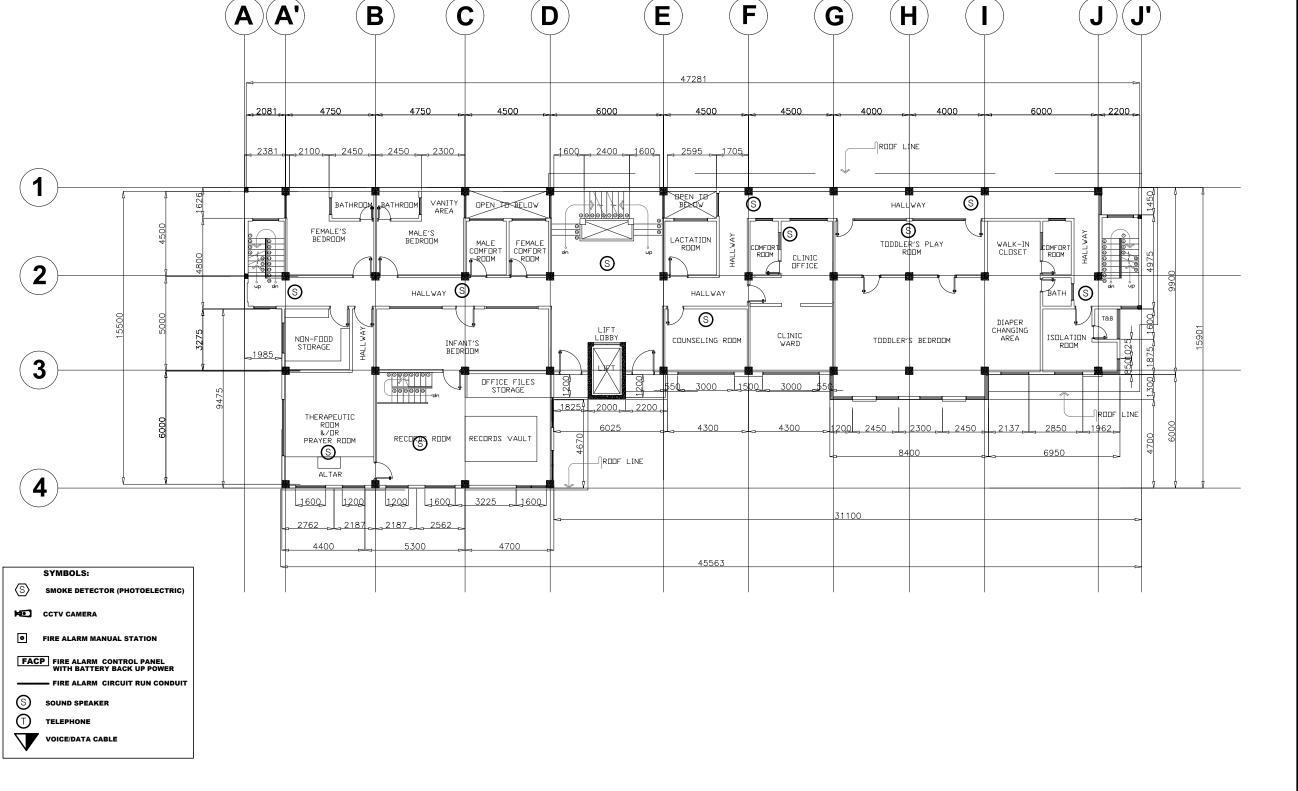
DATE SUBMITTED: SEPTEMBER 12, 2022

DRAWING STATUS

DATE DESCRIPTION/REMARKS BY

D

EC-6 A3



2200

6000

ROOF LINE

PROVISION FOR ADOPTIVE PARENTS

COMFORT ROOM

PASSOVER COUNTER ROOM

CONTROL/

3187

6950

____ROOF LINE

STORAGE



PROJECT NAME :

COMPLETION OF THREE (3) STOREY DSWD-CAR RECEPTION AND STUDY CENTER FOR CHILDREN (RSCC) BUILDING

LOCATION:

DSWD - RECEPTION AND STUDY CENTER FOR CHILDREN, PUGUIS, LA TRINIDAD, BENGUET

SHEET CONTENT:

SOUND SPEAKER SYSTEM LAYOUT

APPROVED BY

LEO L. QUINTILLA

Regional Director

CONFORMED BY

AMELYN P. CABRERA

OIC-ARD for Operations

CHECKED BY

RICHARD A. REAMICO

Administrative Officer I, BGMS Head

PREPARED/DESIGNED BY

JIMMY M. MAYORES

Architect I, BGMS

PROJECT/TA No:

DATE SUBMITTED: SEPTEMBER 12, 2022

DRAWING STATUS

DATE DESCRIPTION/REMARKS BY



F

(S)

INFIRMARY

OMFOR ROOM G

4500

9

NURSE STATION

30200

 \mathbf{H}

CONFERENCE ROOM

4000

(S)

 \odot

4000

E

6000

#IPEN BELOVI

(§)

47281

COMFORT ROOM

HALLWAY

13700

4500

B

4750

ADDITIONAL STORAGE

KITCHEN & BAR

S

(S)

3

SYMBOLS:

• FIRE ALARM MANUAL STATION

SOUND SPEAKER

TELEPHONE
VOICE/DATA CABLE

FACP FIRE ALARM CONTROL PANEL WITH BATTERY BACK UP POWER

CCTV CAMERA

(T)

SMOKE DETECTOR (PHOTOELECTRIC)

- FIRE ALARM CIRCUIT RUN CONDUIT

2081

C

4750

LINEN STORAGE ROOM

HALLWAY

SOCIAL HALL

D

4500

OPEN BELOV

MUSIC ROOM

4500

MALE COMFORT ROOM

 \bigcirc

(§)

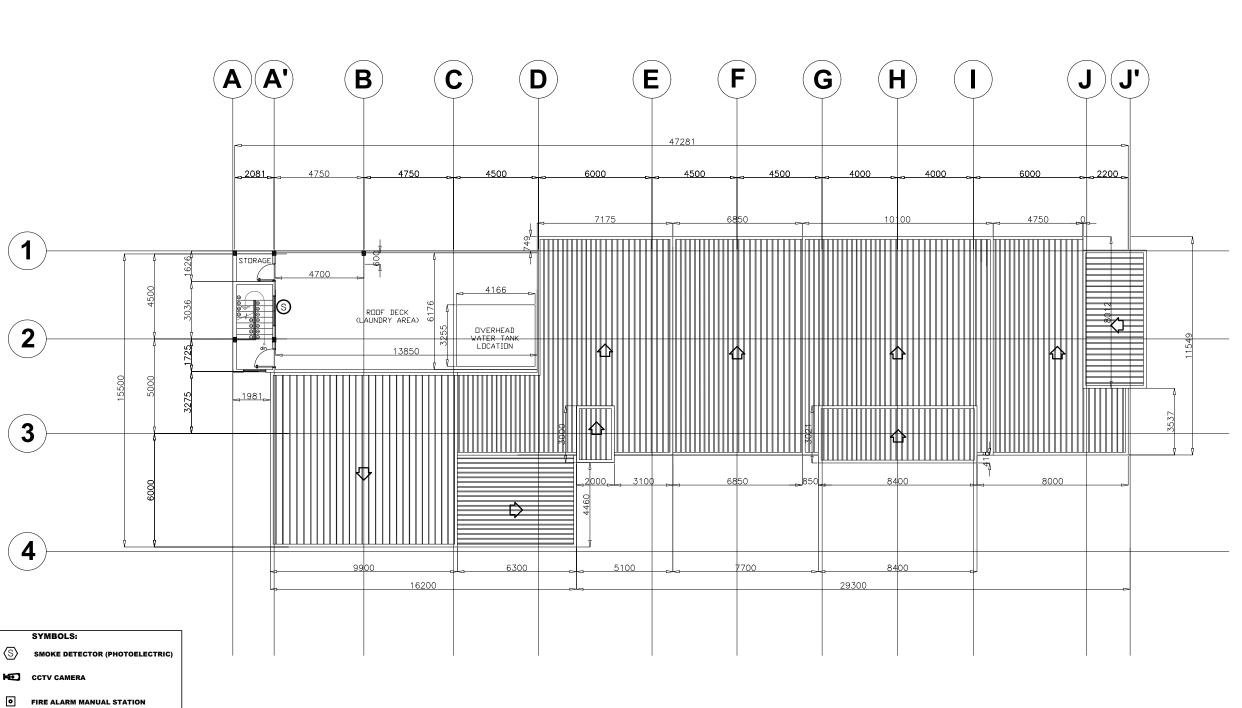
4950

15300

FEMALE COMFORT ROOM

NOTE: ALL DIMESNSIONS MUST BE SWD 🗸 VERIFIED ON SITE BY THE CONTRACTOR. DO NOT SCALE THIS DRAWING. ADMINISTRATIVE DIVISION FIELD OFFICE CAR DSWD-AS-GF-058 | REV 01 | 22 DEC 2021 PROJECT NAME : COMPLETION OF THREE (3) STOREY DSWD-CAR RECEPTION AND STUDY CENTER FOR CHILDREN (RSCC) BUILDING LOCATION: DSWD - RECEPTION AND STUDY CENTER FOR CHILDREN, PUGUIS, LA TRINIDAD, BENGUET SHEET CONTENT : SOUND SPEAKER SYSTEM LAYOUT APPROVED BY LEO L. QUINTILLA Regional Director CONFORMED BY AMELYN P. CABRERA OIC-ARD for Operations CHECKED BY RICHARD A. REAMICO Administrative Officer I, BGMS Head PREPARED/DESIGNED BY JIMMY M. MAYORES Architect I, BGMS PROJECT/TA No: SEPTEMBER 12, 2022 DATE SUBMITTED: DRAWING STATUS DESCRIPTION/REMARKS

EC-8 A3

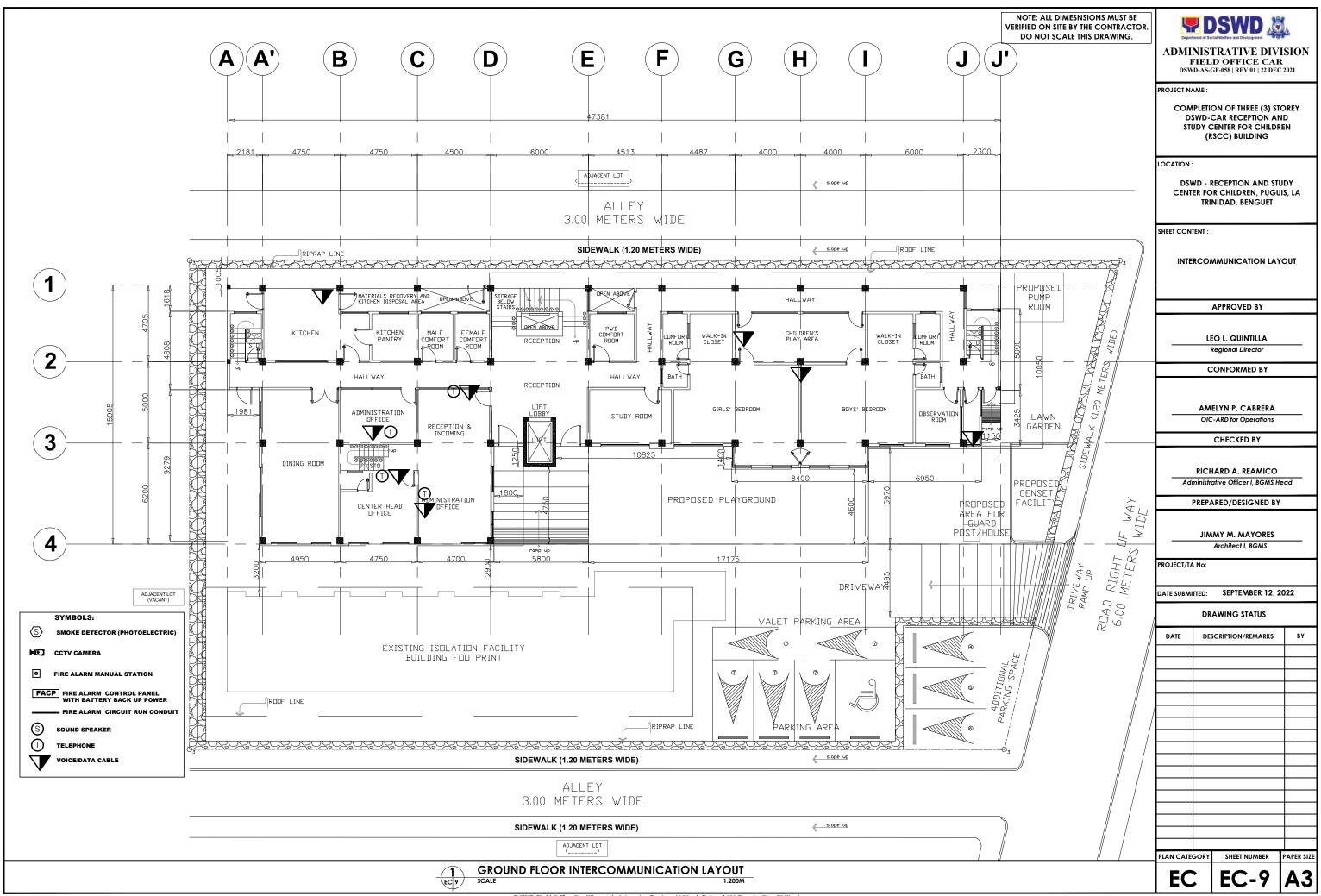


FACP FIRE ALARM CONTROL PANEL WITH BATTERY BACK UP POWER

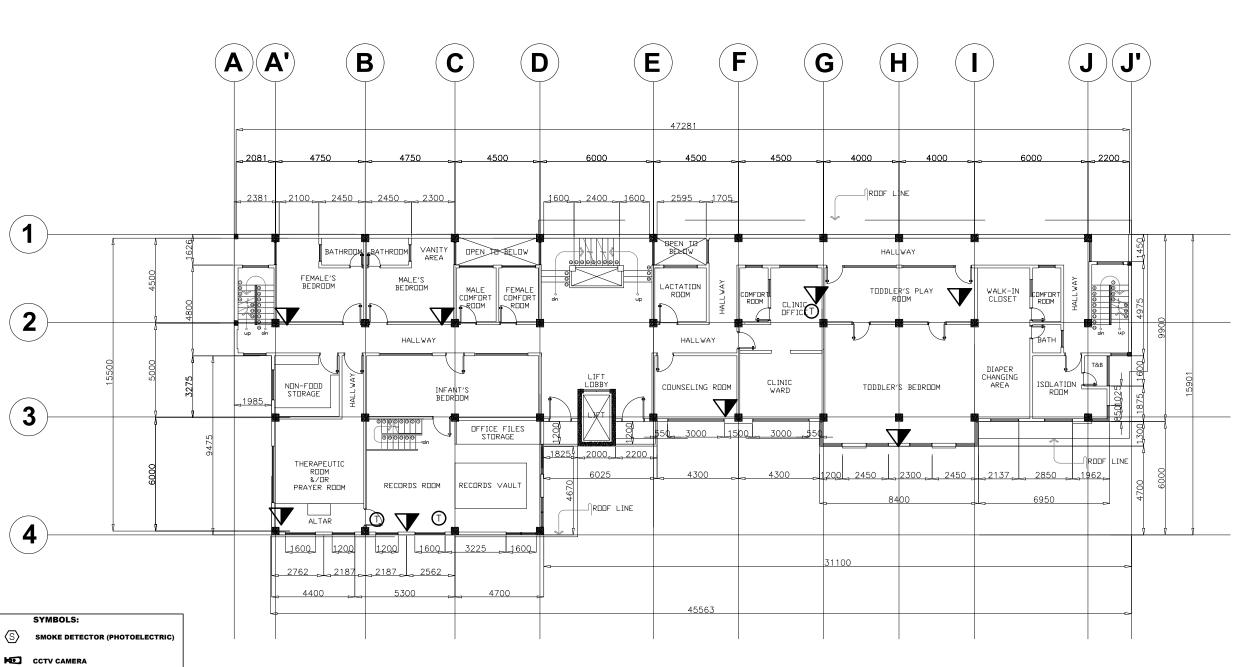
SOUND SPEAKER
TELEPHONE
VOICE/DATA CABLE

FIRE ALARM CIRCUIT RUN CONDU

ROUND FLOOR SOUND SYSTEM DEMARCATION LAYOUT
SCALE
1:200M



NOTE: ALL DIMESNSIONS MUST BE **PDSWD** VERIFIED ON SITE BY THE CONTRACTOR. ADMINISTRATIVE DIVISION FIELD OFFICE CAR DSWD-AS-GF-058 | REV 01 | 22 DEC 2021 PROJECT NAME : COMPLETION OF THREE (3) STOREY DSWD-CAR RECEPTION AND STUDY CENTER FOR CHILDREN (RSCC) BUILDING LOCATION : DSWD - RECEPTION AND STUDY CENTER FOR CHILDREN, PUGUIS, LA TRINIDAD, BENGUET SHEET CONTENT: 2200. INTERCOMMUNICATION LAYOUT APPROVED BY LEO L. QUINTILLA Regional Director COMFORT ROOM CONFORMED BY AMELYN P. CABRERA OIC-ARD for Operations ISOLATION ROOM CHECKED BY RICHARD A. REAMICO Administrative Officer I, BGMS Head ROOF LINE PREPARED/DESIGNED BY 2850 6950 JIMMY M. MAYORES Architect I, BGMS PROJECT/TA No: SEPTEMBER 12, 2022 DATE SUBMITTED. DRAWING STATUS BY DATE DESCRIPTION/REMARKS



FACP FIRE ALARM CONTROL PANEL WITH BATTERY BACK UP POWER

SOUND SPEAKER

TELEPHONE

VOICE/DATA CABLE

 \odot

(T)

- FIRE ALARM CIRCUIT RUN CONDUIT

SECOND FLOOR INTERCOMMUNICATION LAYOUT
SCALE 1:200M



PROJECT NAME :

COMPLETION OF THREE (3) STOREY DSWD-CAR RECEPTION AND STUDY CENTER FOR CHILDREN (RSCC) BUILDING

LOCATION :

DSWD - RECEPTION AND STUDY CENTER FOR CHILDREN, PUGUIS, LA TRINIDAD, BENGUET

SHEET CONTENT:

INTERCOMMUNICATION LAYOUT

APPROVED BY

LEO L. QUINTILLA

Regional Director

CONFORMED BY

AMELYN P. CABRERA

OIC-ARD for Operations

CHECKED BY

RICHARD A. REAMICO

Administrative Officer I, BGMS Head

PREPARED/DESIGNED BY

JIMMY M. MAYORES

Architect I, BGMS

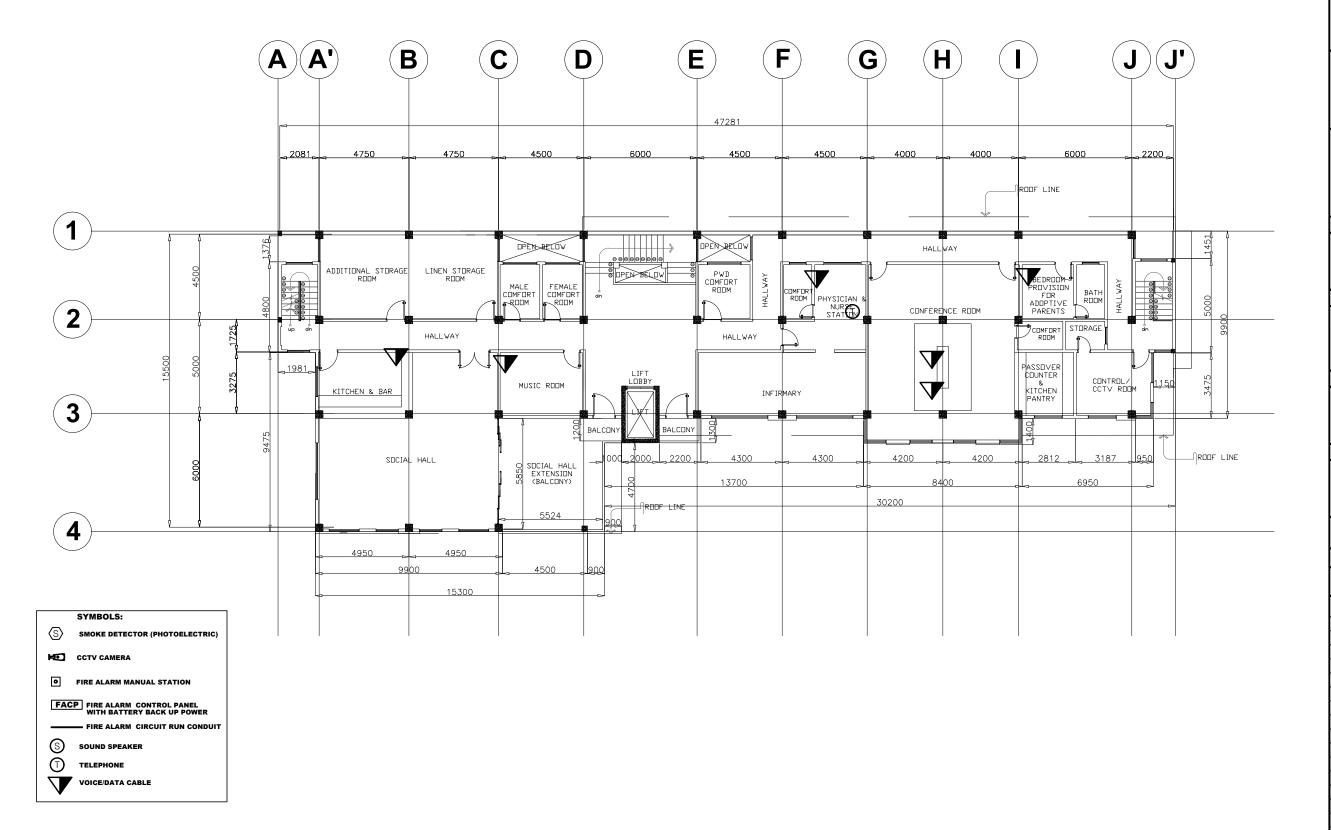
PROJECT/TA No:

DATE SUBMITTED: SEPTEMBER 12, 2022

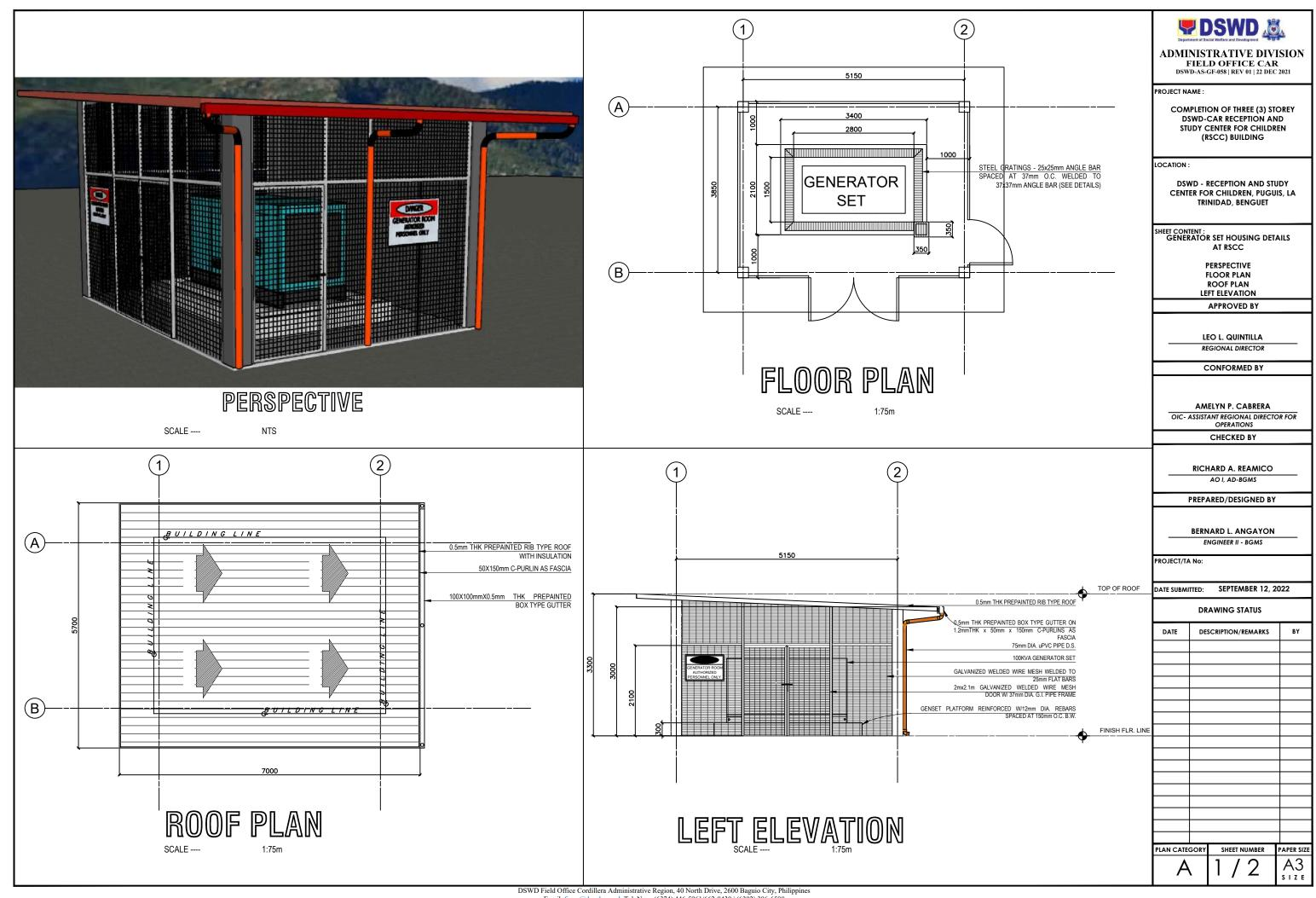
DRAWING STATUS

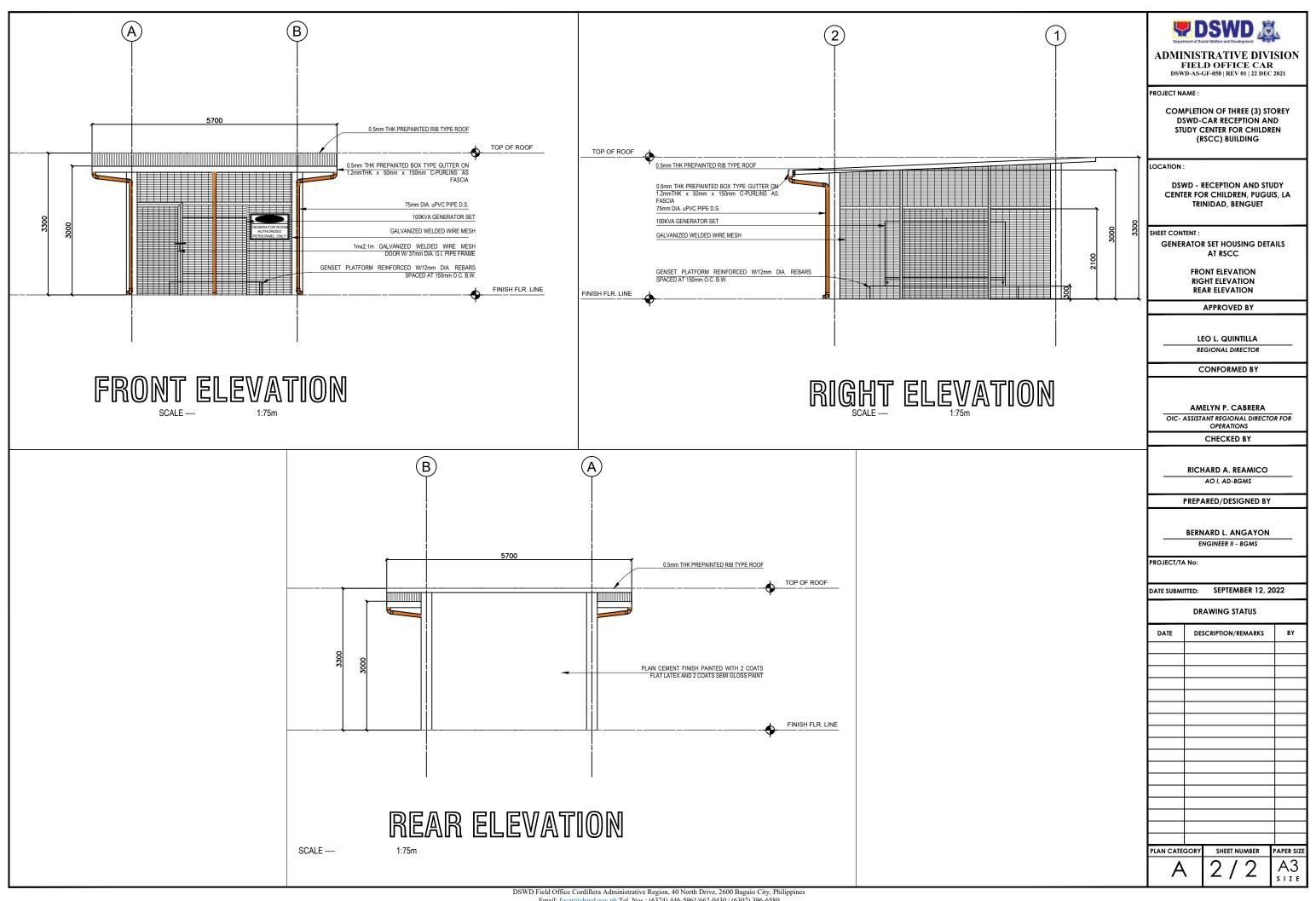
DATE DESCRIPTION/REMARKS BY

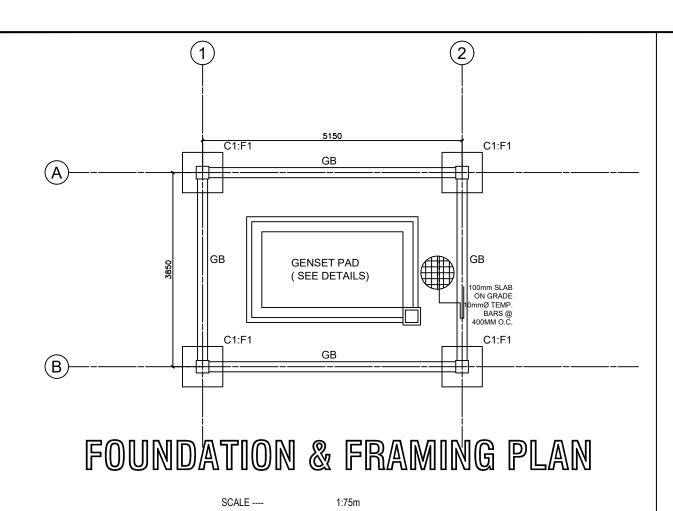
PLAN CATEGORY SHEET NUMBER PAPER SI.

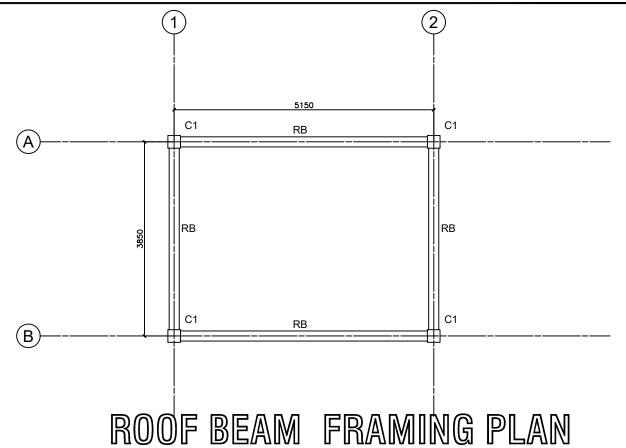


THIRD FLOOR INTERCOMMUNICATION LAYOUT
SCALE 1:200M









SCALE ----1:75m



PROJECT NAME .

COMPLETION OF THREE (3) STOREY DSWD-CAR RECEPTION AND STUDY CENTER FOR CHILDREN (RSCC) BUILDING

LOCATION :

DSWD - RECEPTION AND STUDY CENTER FOR CHILDREN, PUGUIS, LA TRINIDAD, BENGUET

HEET CONTENT:
GENERATOR SET HOUSING DETAILS

FOUNDATION & FRAMING PLAN ROOF BEAM FRAMING PLAN BEAM,FTG.-COL. SCHEDULE GENSET PAD ISO

APPROVED BY

LEO L. QUINTILLA REGIONAL DIRECTOR

CONFORMED BY

AMELYN P. CABRERA

OIC- ASSISTANT REGIONAL DIRECTOR FOR **OPERATIONS**

CHECKED BY

RICHARD A. REAMICO AO I, AD-BGMS

PREPARED/DESIGNED BY

BERNARD L. ANGAYON ENGINEER II - BGMS

PROJECT/TA No:

SEPTEMBER 12, 2022 DATE SUBMITTED:

DRAWING STATUS

DESCRIPTION/REMARKS	В١
	DESCRIPTION/REMARKS

PAPER SIZE

SCHEDULE OF BEAMS REINFORCEMENT SIZE (MM) SUPPORT MID-SPAN CANTILEVER 10ø STIRRUPS $(b \times d)$ TOP BOT TOP BOT TOP BOT 200 X 300 SEE BEAM DETAILS 2 @ 50, 2 @ 100, REST @ 200 200 X 300 SEE BEAM DETAILS

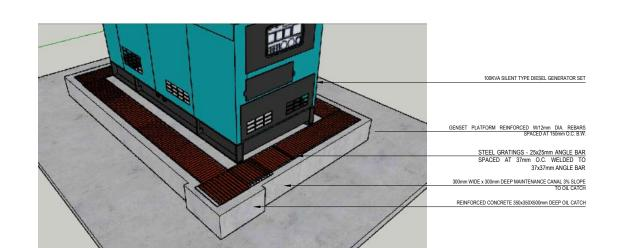
SCHEDULE OF COLUMN FOOTINGS

MADIC	SIZE (MM)	DEPTH (MM)	REINFOR	REINFORCEMENT	
MARK	(L × W × T)	(D)	TRANSVERSE	LONGITUDINAL	
F-1	800 X 800 X 300	1200 MIN.	6-16ø	6-16ø	

SCHEDULE OF COLUMNS

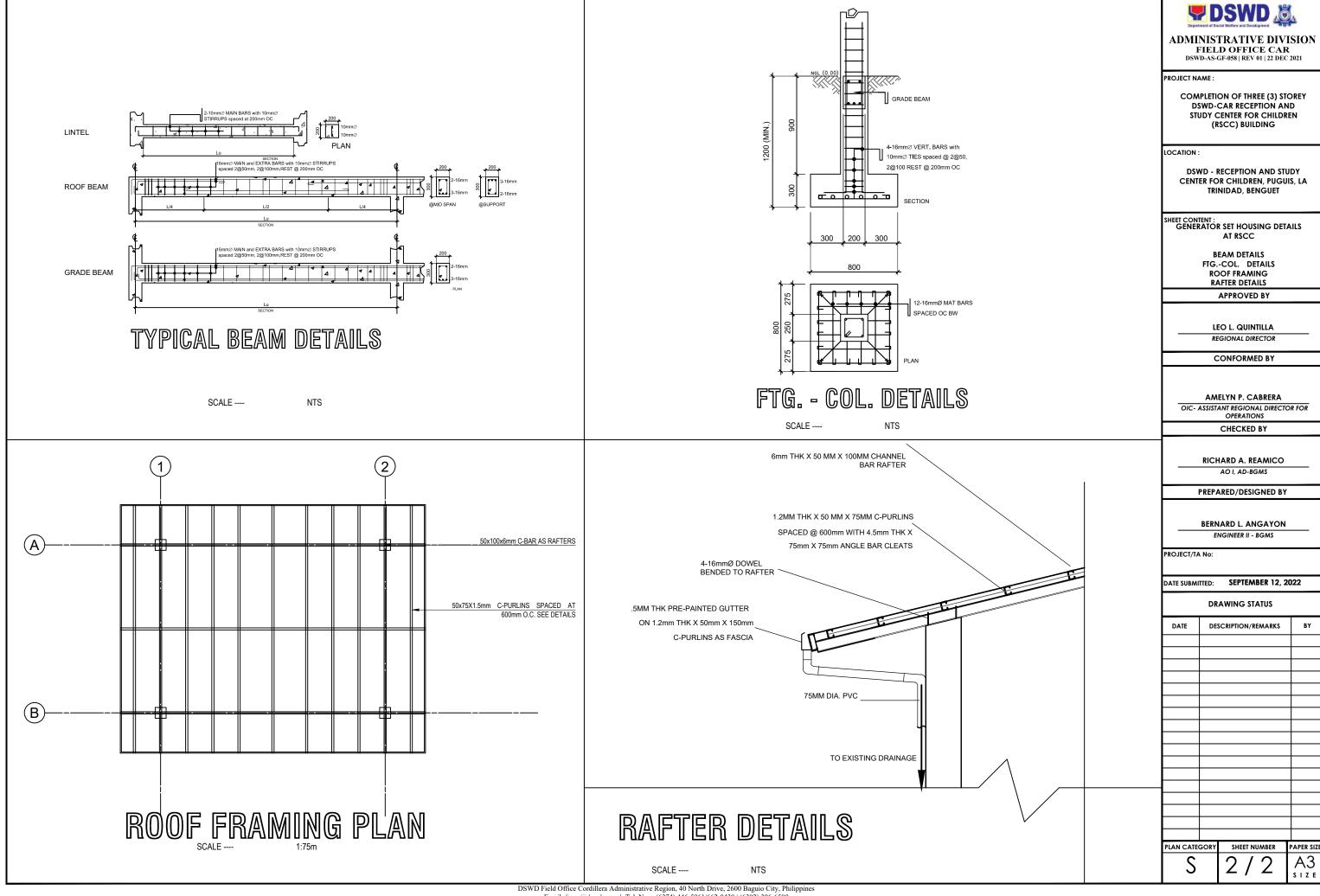
ובערו	MARK	SIZE (MM)	REINFORC	SECTION	
LEVEL		(B x H)	VERT BARS	10ø TIES	3 2 0 1 1 0 11
GROUND TO ROOF BEAM	C-1	250 X 250	4 – 16ø	Spaced at 2 @50; 2 @100 REST AT 200mm OC UP to Mid Height	H

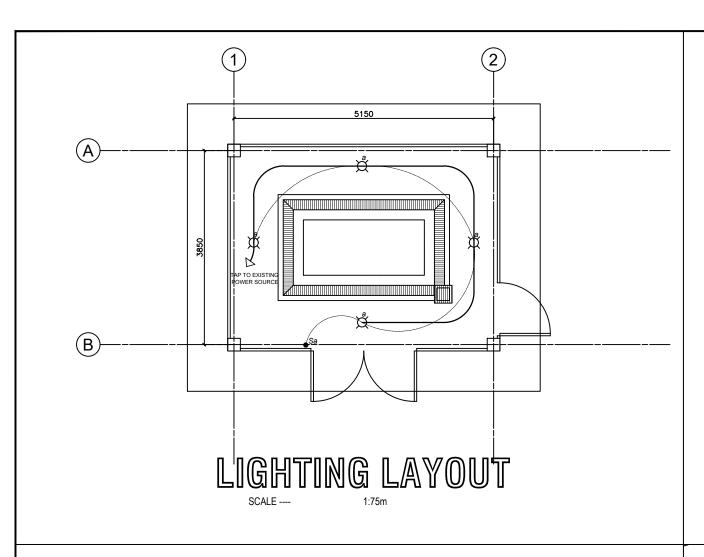
SCALE ----NTS

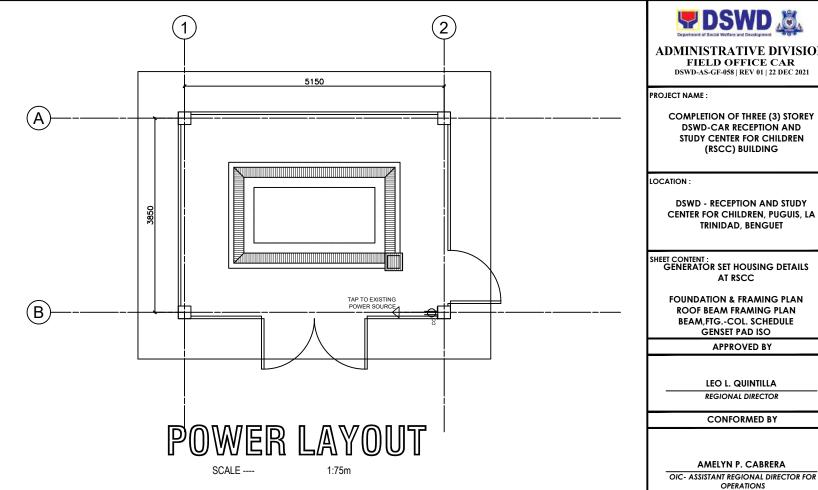


GENSET PAD DETAILS ISO

SCALE ----NTS







P DSWD 🙇

FIELD OFFICE CAR

DSWD-CAR RECEPTION AND STUDY CENTER FOR CHILDREN (RSCC) BUILDING

DSWD - RECEPTION AND STUDY

TRINIDAD, BENGUET

ROOF BEAM FRAMING PLAN BEAM,FTG.-COL. SCHEDULE GENSET PAD ISO APPROVED BY

> LEO L. QUINTILLA REGIONAL DIRECTOR CONFORMED BY

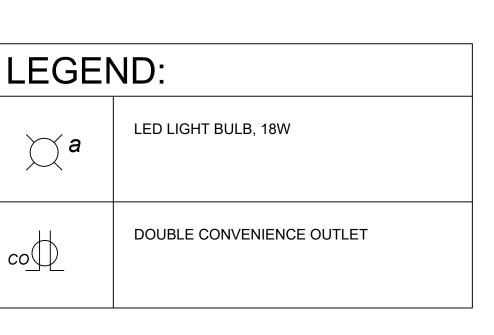
AMELYN P. CABRERA

CHECKED BY

AO I, AD-BGMS

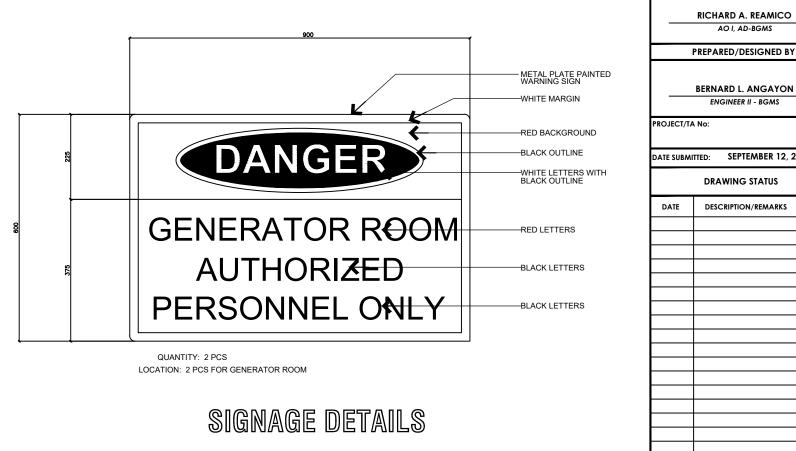
SEPTEMBER 12, 2022

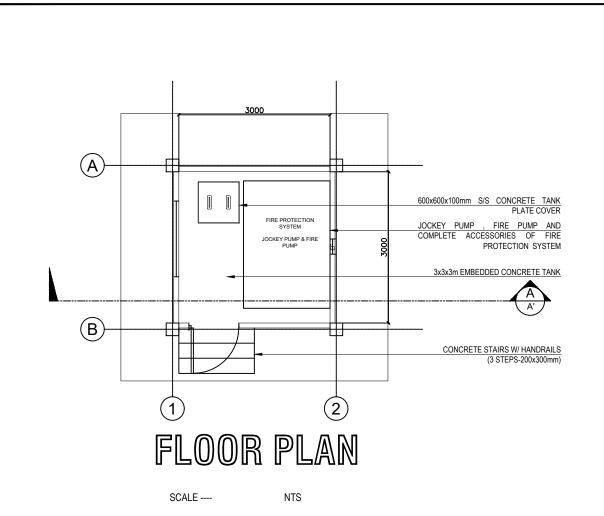
PAPER SIZE А3 SIZE

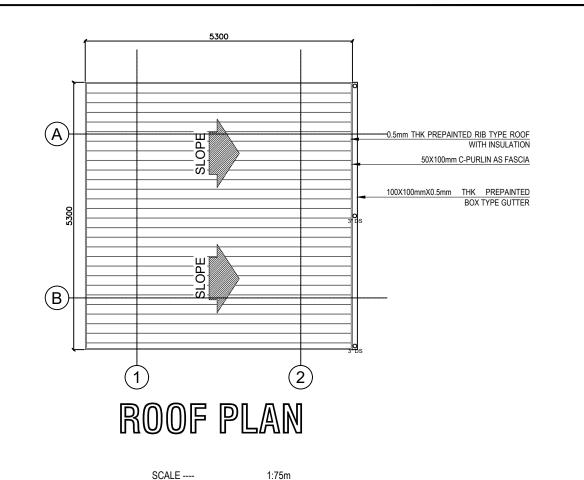


SCALE ----

NTS







PROJECT NAME:

COMPLETION OF THREE (3) STOREY DSWD-CAR RECEPTION AND

COMPLETION OF THREE (3) STORE'
DSWD-CAR RECEPTION AND
STUDY CENTER FOR CHILDREN
(RSCC) BUILDING

LOCATION:

DSWD - RECEPTION AND STUDY CENTER FOR CHILDREN, PUGUIS, LA TRINIDAD, BENGUET

SHEET CONTENT:
FIRE PUMP ROOM & CONCRETE

TANK DETAILS

FLOOR PLAN ROOF PLAN FRONT ELEVATION LEFT ELEVATION

APPROVED BY

LEO L. QUINTILLA
REGIONAL DIRECTOR

CONFORMED BY

AMELYN P. CABRERA

OIC- ASSISTANT REGIONAL DIRECTOR FOR OPERATIONS

CHECKED BY

RICHARD A. REAMICO

Administrative Officer I, BGMS Head

PREPARED/DESIGNED BY

BERNARD L. ANGAYON

Engineer II, BGMS

PROJECT/TA No:

DATE SUBMITTED: SEPTEMBER 12, 2022

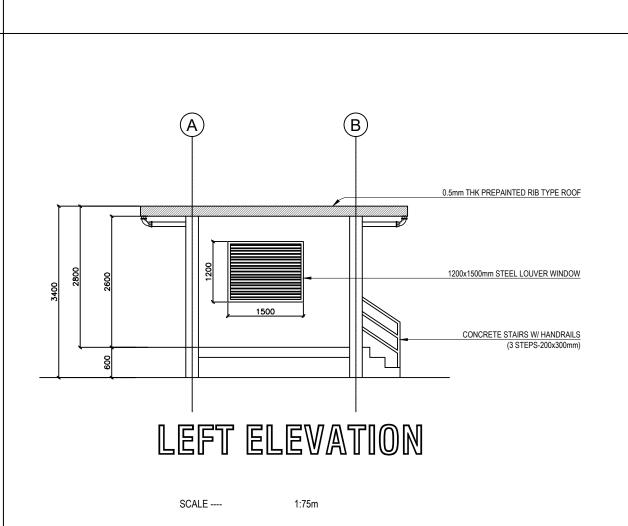
DRAWING STATUS

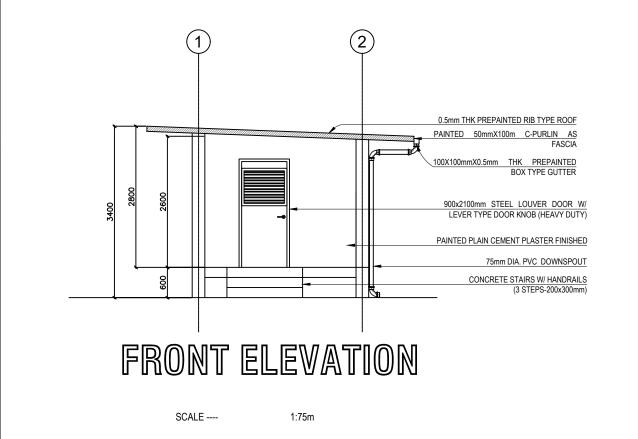
DATE DESCRIPTION/REMARKS BY

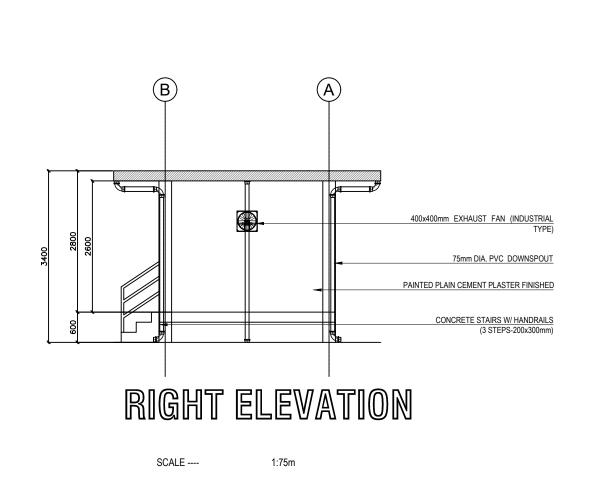
PLAN CATEGORY SHEET NUMBER PAPER SIZE

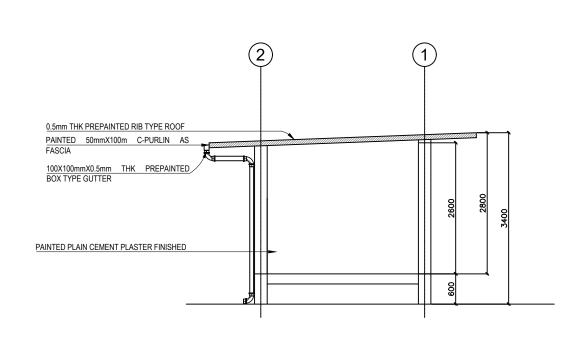
A 1 / 2 A3

SIZE





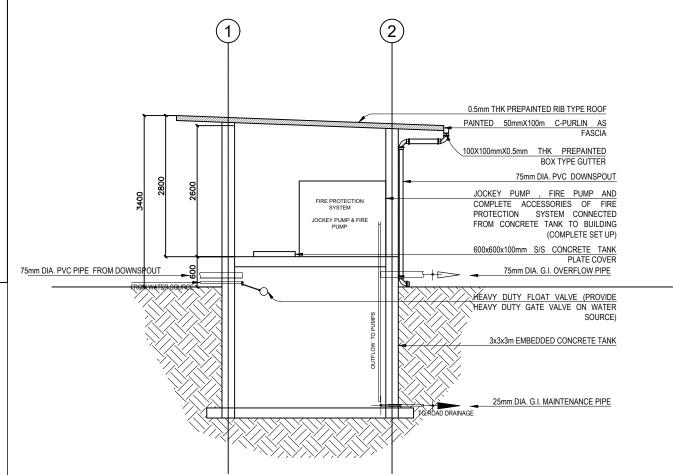




REAR ELEVATION

1:75m

SCALE ----



SECTION THRU A-A'

SCALE ---- 1:75m

Copartment of Social Wednes and Development

ADMINISTRATIVE DIVISION
FIELD OFFICE CAR
DSWD AS CF 858 JPEV 011 22 DPC 2021

PROJECT NAME :

COMPLETION OF THREE (3) STOREY DSWD-CAR RECEPTION AND STUDY CENTER FOR CHILDREN (RSCC) BUILDING

LOCATION:

DSWD - RECEPTION AND STUDY CENTER FOR CHILDREN, PUGUIS, LA TRINIDAD, BENGUET

SHEET CONTENT:

FIRE PUMP ROOM & CONCRETE TANK DETAILS

RIGHT ELEVATION REAR ELEVATION SECTION THRU A-A'

APPROVED BY

LEO L. QUINTILLA
REGIONAL DIRECTOR

CONFORMED BY

AMELYN P. CABRERA

OIC- ASSISTANT REGIONAL DIRECTOR FOR OPERATIONS

CHECKED BY

RICHARD A. REAMICO

Administrative Officer I, BGMS Head

PREPARED/DESIGNED BY

BERNARD L. ANGAYON

Engineer II, BGMS

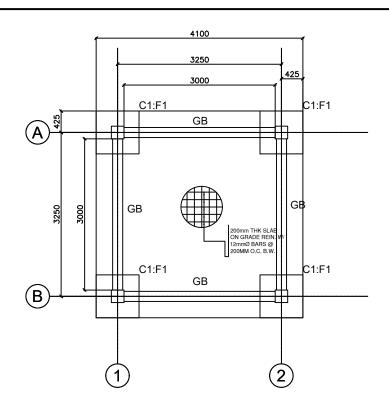
PROJECT/TA No:

DATE SUBMITTED: SEPTEMBER 12, 2022

DRAWING STATUS

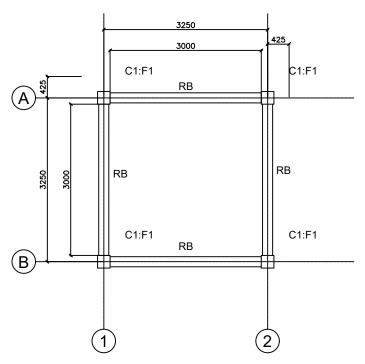
PLAN CATEGORY SHEET NUMBER PAPER SIZE

DSWD Field Office Cordillera Administrative Region, 40 North Drive, 2600 Baguio City, Philippines Email: focar@dswd.gov.ph Tel. Nos.: (6374) 446-5961/662-0430 | (6302) 396-6580 Mobile Nos.: (63917) 871-9893/872-0256 | (63919) 065-5365 to 68 Website: www.car.dswd.gov.ph

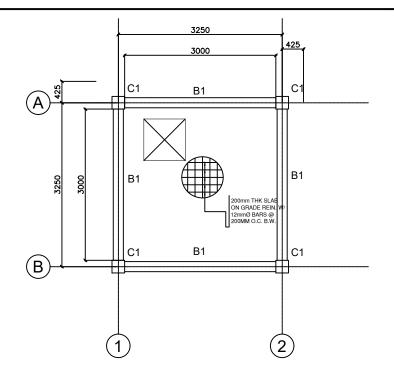


FOUNDATION PLAN

SCALE ---- 1:75m

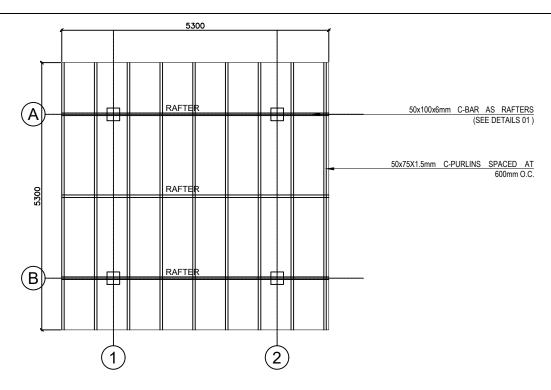


ROOF BEAM
FRAMING PLAN



GROUND FLOOR FRAMING PLAN

SCALE ---- 1:75m



ROOF FRAMING PLAN

DSWD Department of Social Weights and Development

ADMINISTRATIVE DIVISION
FIELD OFFICE CAR
DSWD-AS-GF-058 | REV 01 | 22 DEC 2021

PROJECT NAME :

COMPLETION OF THREE (3) STOREY DSWD-CAR RECEPTION AND STUDY CENTER FOR CHILDREN (RSCC) BUILDING

LOCATION :

DSWD - RECEPTION AND STUDY CENTER FOR CHILDREN, PUGUIS, LA TRINIDAD, BENGUET

SHEET CONTENT:
FIRE PUMP ROOM & CONCRETE
TANK DETAILS

FOUNDATION PLAN
GROUND FLOOR FRAMING PLAN
ROOF BEAM FRAMING PLAN
ROOF FRAMING PLAN

APPROVED BY

LEO L. QUINTILLA
REGIONAL DIRECTOR

CONFORMED BY

AMELYN P. CABRERA

OIC- ASSISTANT REGIONAL DIRECTOR FOR OPERATIONS

CHECKED BY

RICHARD A. REAMICO

Administrative Officer I, BGMS Head

PREPARED/DESIGNED BY

BERNARD L. ANGAYON

Engineer II, BGMS

PROJECT/TA No:

DATE SUBMITTED: SEPTEMBER 12, 2022

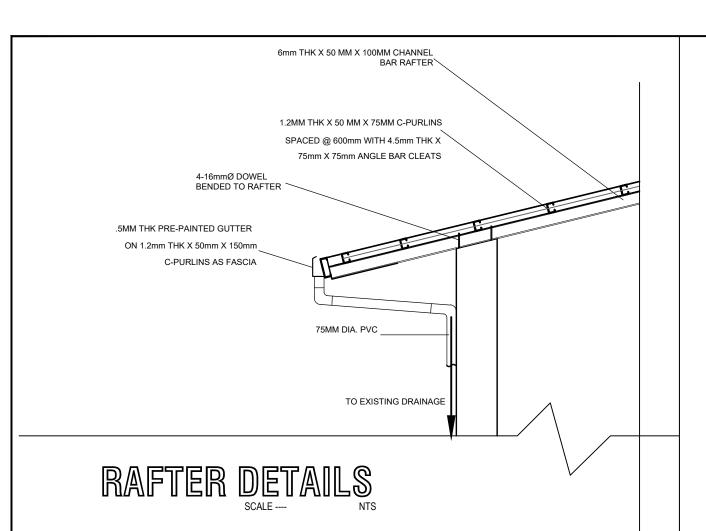
DRAWING STATUS

DATE DESCRIPTION/REMARKS BY

DATE DESCRIPTION/REMARKS BY

PLAN CATEGORY SHEET NUMBER PAPER SIZE

S 1 / 3 A3
S 1 Z E



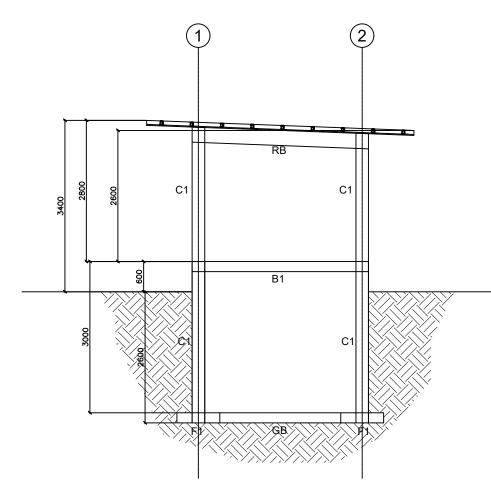
SCHEDULE OF BEAMS								
	C L 7 F (MA)		RE	NFOF	RCEM	E N T		
MARK	SIZE (MM)	SUPF	PORT	MID-S	SPAN	CANTILEVER		10ø STIRRUPS
	(b x d)	TOP	BOT	TOP	ВОТ	TOP	вот	
RB	200 X 300			2 @ 50, 2 @ 100,				
GB	200 X 300			REST @ 200				
GB	200 X 300							
SCH	EDULE OF	COL	JUMN	I FOO	TING	S		•

L						
	70	SIZE (MM)	DEPTH (MM)	REINFOR		
	MARK	(L×W×T)	(D)	TRANSVERSE	LONGITUDINAL	
	F-1	800 X 800 X 300	3000 MIN.	12-16ø	12-16ø	

SCHEDULE OF COLUMNS

	CONTEDUCE OF COLONIA					
	LEVEL	MARK	SIZE (MM)	REINFORCEMENT		SECTION
			(B x H)	VERT BARS	10ø TIES	JECTION
	FOUNDATION TO ROOF BEAM	C-1	250 X 250	6 – 16ø	Spaced at 2 © 50; 2 © 100 REST AT 200mm OC UP to Mid Height	T B

SCALE ----



SECTION THRU A-A'

SCALE ----NTS



FIELD OFFICE CAR DSWD-AS-GF-058 | REV 01 | 22 DEC 2021

PROJECT NAME :

COMPLETION OF THREE (3) STOREY DSWD-CAR RECEPTION AND STUDY CENTER FOR CHILDREN (RSCC) BUILDING

LOCATION:

DSWD - RECEPTION AND STUDY CENTER FOR CHILDREN, PUGUIS, LA TRINIDAD, BENGUET

SHEET CONTENT:

FIRE PUMP ROOM & CONCRETE TANK DETAILS

RAFTER DETAILS SCH. OF BEAMS, COL. & FTGS. SECTION THRU A-A'

APPROVED BY

ARNEE B. LGQ BONAL LOES OI

REGIONAL DIRECTOR

CONFORMED BY

AMELYN P. CABRERA

OIC- ASSISTANT REGIONAL DIRECTOR FOR OPERATIONS

CHECKED BY

RICHARD A. REAMICO

Administrative Officer I, BGMS Head

PREPARED/DESIGNED BY

BERNARD L. ANGAYON Engineer II, BGMS

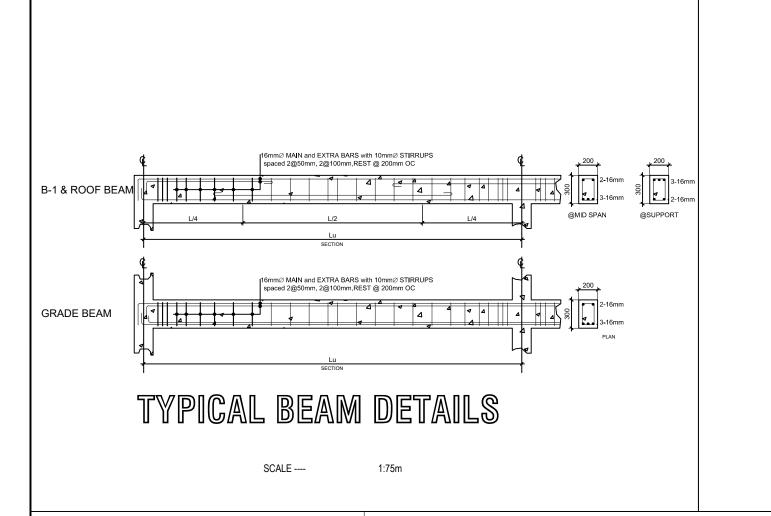
PROJECT/TA No:

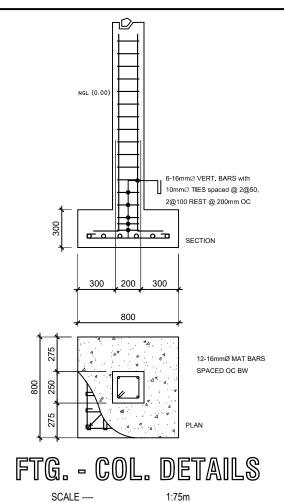
SEPTEMBER 12, 2022 DATE SUBMITTED:

DRAWING STATUS

DESCRIPTION/REMARKS A3

DSWD Field Office Cordillera Administrative Region, 40 North Drive, 2600 Baguio City, Philippines Email: focar@dswd.gov.ph Tel. Nos.: (6374) 446-5961/662-0430 | (6302) 396-6580 Mobile Nos.: (63917) 871-9893/872-0256 | (63919) 065-5365 to 68 Website: www.car.dswd.gov.ph





P DSWD 🗸 ADMINISTRATIVE DIVISION FIELD OFFICE CAR

PROJECT NAME .

COMPLETION OF THREE (3) STOREY DSWD-CAR RECEPTION AND STUDY CENTER FOR CHILDREN (RSCC) BUILDING

LOCATION:

DSWD - RECEPTION AND STUDY CENTER FOR CHILDREN, PUGUIS, LA TRINIDAD, BENGUET

SHEET CONTENT:

FIRE PUMP ROOM & CONCRETE TANK DETAILS

> TYPICAL BEAM DETAILS FTG.-COL DETAILS TANK SECTION DETAILS

> > APPROVED BY

LEO L. QUINTILLA REGIONAL DIRECTOR

CONFORMED BY

AMELYN P. CABRERA

OIC- ASSISTANT REGIONAL DIRECTOR FOR **OPERATIONS**

CHECKED BY

RICHARD A. REAMICO

Administrative Officer I, BGMS Head

PREPARED/DESIGNED BY

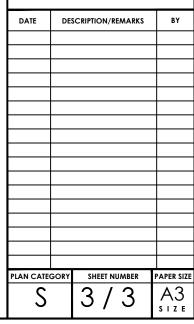
BERNARD L. ANGAYON

Engineer II, BGMS

PROJECT/TA No:

SEPTEMBER 12, 2022 DATE SUBMITTED:

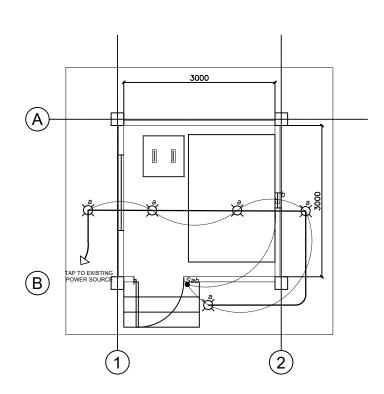
DRAWING STATUS



600x600x100mm S/S CONCRETE TANK PLATE COVER W/ RETRACTABLE HANDLES WATERPROOFED 150mm THK REINFORCED CONCRETE SLAB 12mm DIA. VERTICAL BARS SPACED @ 150mm O.C. W/ 10mm DIA. HORIZONTAL BARS SPACED @ 150mm O.C. 10mm DIA. HORIZONTAL BARS SPACED @ 150mm O.C. WATERPROOFED 150mm THK REINFORCED CONCRETE WALL WATERPROOFED 150mm THK REINFORCED CONCRETE SLAB

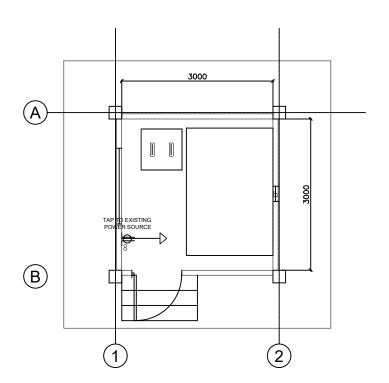
TANK SECTION DETAILS

SCALE ----1:75



LIGHTING LAYOUT

SCALE ---- 1:75m



POWER LAYOUT

ADMINISTRATIVE DIVISION
FIELD OFFICE CAR
DSWD-AS-GF-058 | REV 01 | 22 DEC 2021

PROJECT NAME :

COMPLETION OF THREE (3) STOREY DSWD-CAR RECEPTION AND STUDY CENTER FOR CHILDREN (RSCC) BUILDING

LOCATION:

DSWD - RECEPTION AND STUDY CENTER FOR CHILDREN, PUGUIS, LA TRINIDAD, BENGUET

SHEET CONTENT:
FIRE PUMP ROOM &
CONCRETE TANK DETAILS

LIGHTING LAYOUT POWER LAYOUT LEGEND

APPROVED BY

LEO L. QUINTILLA
REGIONAL DIRECTOR

CONFORMED BY

AMELYN P. CABRERA

OIC- ASSISTANT REGIONAL DIRECTOR FOR OPERATIONS

CHECKED BY

RICHARD A. REAMICO

Administrative Officer I, BGMS Head
PREPARED/DESIGNED BY

BERNARD L. ANGAYON

Engineer II, BGMS

PROJECT/TA No:

DATE SUBMITTED: SEPTEMBER 12, 2022

DRAWING STATUS

PLAN CATEGORY SHEET NUMBER PAPER SIZE

E 1 / 1 A3
S 1 Z E

LEGEND:

LED LIGHT BULB, 18W

DOUBLE CONVENIENCE OUTLET

400x400mm EXHAUST FAN (INDUSTRIAL TYPE)

SCALE ---- NTS

REPUBLIC OF THE PHILIPPINES CORDILLERA ADMINISTRATIVE REGION

Contract Reference Number:		

Name of Project: Completion of Three (3) Storey DSWD-CAR RSCC

Building

Location of the Project: RSCC, Puguis, La Trinidad Benguet

Standard Form Number SF-INFR-55

Revised on: August 11, 2004

BILL OF QUANTITIES

Columns 1, 2, 3, & 4 are to be filled up by the Procuring Entity			Columns 5 & 6 are to be filled by the bidders		
ITEM NO.	ITEM DESCRIPTION	UNIT	QTY.	UNIT PRICE (PESOS)	AMOUNT (PESOS)
HEIVI NO.	2	3	4	5	6
1	GENERAL REQUIREMENTS				
1.1	Permits and Clearances	1.00	lot		
1.2	Project Billboard / Signboard	2.00	pcs		
1.3	Mobilization / Demobilization	1.00	lot		
1.4	Temporary Board Up	1.00	lot		
2	SCAFFOLDINGS				
2.1	Installation and Removal	1.00	lot		
3	ARCHITECTURAL WORKS				
3.1	CARPENTRY & JOINERY	1.00	lot		
	Ground Floor				
	Second Floor				
	Third Floor				
	Roof Deck				
3.2	FLOOR FINISHES	1.00	lot		
	Ground Floor				
	Second Floor				
	Third Floor				
	Roof Deck				
3.3	WALL FINISHES	1.00	lot		
3.4	CEILING FINISHES	1.00	lot		
	Ground Floor				
	Second Floor				
	Third Floor				
3.5	PAINTING WORKS	1.00	lot		
3.6	STEEL WORKS	1.00	lot		
3.7	MASONRY WORKS	1.00	lot		
3.8	DOORS AND WINDOWS	1.00	lot		
	Doors				
	Windows				
3.9	EXTERIOR FINISHES	1.00	lot		
3.10	ROOFING WORKS	1.00	lot		

Columns 1, 2, 3, & 4 are to be filled up by the Procuring Entity				Columns 5 & 6 are to be filled by the bidders		
ITEM NO.	ITEM DESCRIPTION	UNIT	QTY.	UNIT PRICE (PESOS)	AMOUNT (PESOS)	
HEIVI NO.	2	3	4	5	6	
3.11	SPECIALIZED ITEMS					
	Fabrication, Supply and Installation of 2 sets					
	DSWD Logo signages	1.00	lot			
	2 Sets Flag poles (Includes Reinforced Concrete					
	Pedestal, Steel Pole, Pulley, Halyard, Cleat,	1.00	lot			
	Philippine Flag, complete accessories)	1.00	100			
4	MECHANICAL WORKS					
-						
	Design, Supply, Delivery, Installation and Commissioning of Fire Detection Alarm System					
	and Fire Protection System including Inspection,					
	Testing & Maintenance/ Preventive					
	Maintenance for 1 year					
	· ·					
	Fire Detection Alarm System and Fire Protection System/ Fire Hose Reel System					
4.1	Fire Detection And Alarm System (FDAS)	1.00	lot			
	Fire Protection System/Fire Hose Reel					
4.2	System	1.00	lot			
4.3	Testing & Maintenance/ Preventive	1.00	lot			
4.3	Maintenance for 1 year	1.00	101			
1 1	Design, Supply, Delivery, Installation of	1 00	lot			
4.4	Stainless steel overhead water tank	1.00	lot			
4.5	Elevator System	1.00	lot			
5	ELECTRICAL	2.00				
_	Wires and Cables	1.00	lot			
	Conduits	1.00	lot			
	Lighting Fixtures and Switches	1.00	lot			
	Device, Plates, and Utility	1.00				
			lot			
5.5	Panel Boards	1.00	lot			
	Generator Set (Backup power system), 175 KVA,					
5.6	3 Phase, 230 Volts, 60 Hz - Diesel operated with	1.00	lot			
	ATS and Accessories and Complete Electrical					
	Connections	1.00				
5.7	Auxilliary System	1.00	lot			
	Design, Supply, Delivery, Installation and					
	Commissioning of Telephone System					
5.8	Network Cabling System	1.00	lot			
	Supply, Delivery, Installation and Commissioning					
	of Data System Includes internet connections,					
	LAN connection to computers, Wi-Fi					
	connections, Routers, and complete accessories.					
ς ο	CCTV System	1.00	lot	+		
	Public Address System	1.00	lot	+		
	Three Phase Power Connection	1.00	lot	+		
	Others	1.00	lot	+		
5.12		1.00	ΙΟί	+		
	Rectifications of existing Electrical Works					
	including replacement of damaged electrical					
	wirings and materialsRectifications of					
	existing Electrical Works including					
	replacement of damaged electrical wirings					
	and materials, supply and installation of					
	exhaust fans w/ ducting					
6	SANITARY/PLUMBING WORKS					

Columns 1, 2, 3, & 4 are to be filled up by the Procuring Entity			Columns 5 & 6 are to be filled by the bidders		
ITENANIO	ITEM DESCRIPTION	UNIT	QTY.	UNIT PRICE (PESOS)	AMOUNT (PESOS)
ITEM NO.	2	3	4	5	6
6.1	Cold Water lines	1.00	lot		
6.2	Sewer, Waste and Vent Pipes	1.00	lot		
6.3	Fixtures	1.00	lot		
7	CHILDREN'S PLAYGROUND				
7.1	Playground Equipment	1.00	lot		
7.2	Sand Bedding	1.00	lot		
8	PUMP ROOM & CONCRETE TANK				
8.1	Civil Works	1.00	lot		
8.2	Architectural Works	1.00	lot		
8.3	Plumbing Works	1.00	lot		
8.4	Electrical Works	1.00	lot		
9	GENERATOR SET ROOM				
9.1	Civil Works	1.00	lot		
9.2	Steel Works	1.00	lot		
9.3	Tinsmithry	1.00	lot		
9.4	Architectural Works	1.00	lot		
10	CONSTRUCTION SAFETY & HEALTH	1.00	lot		
OTAL BID PR	RICE:				
)TAL AMT. I	N WORDS: (in words)				

ADMINISTRATIVE DIVISION FIELD OFFICE CAR

DSWD-AS-GF-062 | REV 01 | 22 DEC 2021

GENERAL SPECIFICATIONS

"COMPLETION OF THREE (3) STOREY RSCC BUILDING"

PROJECT TITLE

PUGUIS, LA TRINIDAD, BENGUET
PROJECT LOCATION

Written and Prepared by:

ARCH. JIMMY M. MAYORES, UAP ARCHITECT 1, AD/BGMS
PRC REG. NO.: 0049778



GENERAL SPECIFICATIONS

DIVISION 1 - "GENERAL PARAGRAPHS"

06 DECEMBER 2022	

JMM/REV. 02

Revision	Date	Description

PAGE 2 of 6



DIVISION 1 - GENERAL PARAGRAPHS

PART 1. GENERAL

1.1. DESCRIPTION

1.1.1. The work specified herein is the COMPLETION OF THREE (3) STOREY RSCC BUILDING, Puguis, La Trinidad, Benguet.

1.2. PROJECT INFORMATION

- 1.2.1. The work shall confirm the following contract drawings, details and maps, all of which form part of these specifications.
- 1.2.2. Omissions from the drawings or specifications or the misdescription of details of work which are manifestly necessary to carry out the intent of the drawings and specifications, or which are customary performed, shall not relieve the Contractor from performing as if fully and correctly set forth and described in the drawings and specifications.
- 1.2.3. The Contractor shall check all drawings and furnish it immediately upon receipt and shall promptly notify the Project Engineer/Architect of any discrepancies. Figures marked on drawings shall be followed in preference to scale measurements. Large scale drawings shall govern small scale drawings. The contractor shall compare all drawings and verify the figures before laying out the work and will be responsible for any errors which might have been avoided thereby.
- 1.2.4. All drawings issued for construction to General Contractor/s, Sub-contractor shall be furnished solely by the architect.
- 1.2.5. Physical Data: The physical conditions indicated on the drawings and in the specifications are the results of site investigations by survey and soil investigations conducted. However, it is expressly understood that the Architect/Designer will not be responsible for any interpretations or conclusions drawn therefrom.

1.3. EXISTING WORK

- 1.3.1. The disassembling, disconnecting, cutting, removal, or altering of existing work in any way shall be carried on in such a manner as to prevent damage on all portions of existing work, whether they are to remain in place, reused in the new work, or salvaged and stored.
- 1.3.2. All portions of existing work which have been cut, damaged or altered in any way during construction operations shall be repaired or replaced with a kind which matches the existing or adjoining work. All work of this nature shall, at the completion of all operations, be left in a condition which is as good as what existed before the new work started.

PART 2 SUBMITTALS

2.1. PROPOSED MATERIAL SUBMITTALS, CATALOGUE DATA AND SAMPLES

2.1.1. Proposed material submittals required of the Contractor shall be submitted within 30 calendar days after Notice to Proceed to allow sufficient time for processing, review, approval and procurement before the Contractor is ready to use the material. **No material shall be used prior to written approval.**



- 2.1.2. The Contractor shall furnish the name and address of the manufacturer of each item of material and equipment. Each submittal shall be accompanied by a cover letter signed by the Contractor.
- 2.1.3. The Contractor shall furnish three (3) copies for approval, giving full information, such as identifying description, catalogue numbers, catalogue cuts, and data sheets as may be required for all material and equipment designated in the technical sections of this specification. Clearly mark each item proposed to be the item number of the contract and identify in the submittals, with cross references to the item number of the Contract drawings and specifications so as to clearly identify the use for which it is intended. Data submitted in a bound volume in the same numerical sequence as specification section paragraphs.
- 2.1.4. The Contractor shall certify on all submittals that the material being proposed conforms to the contract requirements. In the event of any variance, the Contractor shall state specifically which portions vary, and request approval of a substitute. Incomplete submittals and submittals with inadequate data will be rejected.

2.2. SHOP DRAWINGS

- 2.2.1. Before starting the fabrication or installation of any of this work, the Contractor shall submit drawings as may be required and designated in the technical sections of this specification.
- 2.2.2. In addition to the drawings designated in the technical sections, the Contractor shall submit drawings as may be required and designated in the technical sections of this specification.
- 2.2.3. The Contractor shall prepare at his own expense and submit with such promptness as to cause no delay in his work or in that of any other Contractor doing work on the same building, three (3) blueprint copies in 30" x 20" or A1 size of all shop drawings, as well as schedules, required corrections, including all necessary corrections to artistic effect. The Contractor shall make any corrections required by the Architect, file with him two (2) corrected copies and furnish such other copies as may be needed.
- 2.2.4. Shop drawings are to be submitted within 30 calendar days after the issuance of Notice to Proceed.
- **2.3.** The Contractor shall not be relieved of responsibility for any deviation from the requirement of the Contract Documents by the Architect's approval of Shop Drawings, Product Data or samples unless the Contractor has specifically informed the Architect in writing such deviation at the time of submission and the Architect has given written approval to the specific deviation.
- **2.4.** The Contractor shall not be relieved from the responsibility for errors or omissions in the Shop Drawings, Product Data or samples by the Architect's approval thereof.
- **2.5.** No portion of work requiring submission of Shop Drawings, Product Data or sample shall be commenced until the submittal has been approved by the Architect. All such portions of the work shall be in accordance with approved submittals.
- **2.6. Manufacturer's Certificates of Conformance:** Before delivery, manufacturer's certifications shall be furnished by the Contractor as required by the technical specifications. The original of all manufacturers' certification shall name the appropriate item of equipment or material, specification, standard, or other documents specified as controlling the quality of that item and shall have attached thereto certified copies of test data upon which the certifications are based.
- **2.7. Laboratory Reports:** An independent testing agency will be selected to conduct specified test, inspection services and prepare laboratory reports. Reports shall cite the contract requirements, the test or analysis procedures used, the actual test results, and state that the item tested or analyzed conforms



to fails to conform to the specification requirement. All test reports shall be signed by a representative of the testing laboratory authorized to sign certified test reports. In case test results fail to meet specified requirements, additional tests shall be conducted until such requirement is achieved. Cost incurred by retesting shall be borne by the Contractor.

2.8. MOCK-UP:

- 2.8.1. *GENERAL*: As soon as practicable, provide a complete installation of mock-up test panels as required by the Contract Documents, Modifications deemed necessary shall be made in mock-up for evaluation, and re-tested until specified results are obtained.
- 2.8.2. Tests shall be conducted at Contractor's expense; Modifications for the mock-up as required from the result shall be obtained.
- 2.8.3. Coordinate mock-up test conditions and procedure with the Architect prior to the test.
- **2.9. Architect's Review of Submittals:** The Architect shall review Shop Drawings, Product Data, and Samples with reasonable promptness upon Architect's receipt and will apply Architect's stamp thereto. Notations by the Architect which would increase contract cost or time of completion shall be brought to the Architect's attention before proceeding with the Work. Each submittal will be stamped indicating appropriate action as follows:
 - 2.9.1. "A" Action: Means that fabrication, manufacture, or construction may proceed providing submittal which complies with the Architect's notations and Contract Documents. If, for any reason, the Contractor cannot comply with notations, Contractor shall make revisions and resubmit as described for submittals stamped "C" action.
 - 2.9.2. "B" Action: Means that fabrication, manufacture, or construction may proceed, provided with submittal which complies with the Architect's notations and Contract Documents. If, for any reason, Contractor cannot comply with notations, Contactor shall make revisions and resubmit as described for submittals stamped "C" action.
 - 2.9.3. "B" Action-resubmit: Means that fabrication, manufacture, construction may proceed; however, if the submittal did not fully demonstrate the full extent of all conditions, details, or coordination with other surrounding work, and, therefore, requires additional information and rework as noted. These shop drawings shall be submitted for final "A" and "B" action. Specific areas requiring additional information shall not be fabricated, manufactured or constructed prior to resubmission.
 - 2.9.4. "C" Action: Means that submittal does not comply with design intent of Contract Documents. Submittals stamped "C" Action are not to be used. Contractor shall make revisions and resubmit.
- 2.10. IMPLEMENTING AGENCY (DSWD) REQUIREMENTS FOR APPROVAL, TESTING AND COMMISSIONING OF THE FOLLOWING:

2.10.1. For Architectural Systems:

The contractor shall submit all required certifications pertaining to the relevant floor, walls and ceiling systems as part of the conformance of the Buildings and Ground Management Section's requisitions.



2.10.2. For Electrical System:

Conduct Electrical Insulation Resistance Test, balancing of load, current reading during lean & peak loads and voltage reading along with a submission of Certificate of Calibration for kW-Hr meter if required, and all Certificate of Commissioning for all electrical works.

2.10.3. For Plumbing/Sanitary System:

Conduct Water Pressure Testing, 24-hour flood testing of waterproofing prior to floor topping, hydrostatic leak test of piping works with a submission of Certificate of Flood Testing to the area waterproofed and all Certificate of Commissioning for all plumbing works along with a provision of water meter with a Certificate of Calibration from the pertinent local water district or such other water concessionaire.

2.10.4. For Ventilation System:

Ventilation Testing & Commissioning to conduct a light test of ductworks along with submission of Certificate of Commissioning for all ventilation works.

2.10.5. For Fire Sprinkler System

Conduct hydrostatic leak testing at 150psi for two (2) hours. Contractor shall submit Certificate of hydrostatic test for sprinkler pipe and all Certificate of commissioning for the fire sprinkler system.

*** END OF SECTION ***



DSWD-AS-GF-062 | REV 01 | 22 DEC 2021

MATERIALS SPECIFICATIONS

"COMPLETION OF THREE (3) STOREY RSCC BUILDING"

PROJECT TITLE

PUGUIS, LA TRINIDAD, BENGUET

PROJECT LOCATION

Written and Prepared by:

ARCH. JIMMY M. MAYORES, UAP ARCHITECT I, AD/BGMS PRC REG. NO.: 0049778

ENGR. BERNARD L. ANGAYON ENGR. II. AD/BGMS

ENGR. COLLIN JONES C. TUNGOL PROJECT DEVELOPMENT OFFICER II, AD/BGMS



MATERIALS SPECIFICATIONS

06 DECEMBER 2022		
JMM/BLA/CJCT REV. 02		

Revision	Date	Description



PROJECT REQUIREMENTS

ALL SCOPE OF WORKS INDICATED IN THESE DOCUMENTS ARE TO CONVEY DESIGN INTENT ONLY. THE CONTRACTOR IS TO DETAIL ALL SCOPE OF WORKS TO ACHIEVE THE DESIGN INTENT.

THE ITEMS BELOW SHALL BE INCLUDED IN THE DETAILED ESTIMATES OF THE CONTRACTOR BUT NOT LIMITED TO THE FOLLOWING:

1. GENERAL REQUIREMENTS

1.1. PERMITS AND CLEARANCES

-includes provision of signed and sealed plans by professionals, complete plans/design of structural, sanitary/plumbing, electrical, mechanical (fire protection system, elevator system, generator system, etc.), electronics (Auxiliary/Telephone/Intercommunication System, Network Cabling System, CCTV System, Public Address System) and other necessary plans, to include processing of necessary permits (Building permits, occupancy, etc.) and necessary clearances

1.2. PROJECT BILLBOARD / SIGNBOARD

-use standard billboard design and placement

1.2. MOBILIZATION / DEMOBILIZATION

- see general specifications for more details
- includes demolition works necessary for the execution of plans and specifications.

1.4. TEMPORARY BOARD UP

-standard temporary coverings shall be install along the perimeter of the building.

2. SCAFFOLDINGS

-includes Installation and Removal

3. ARCHITECTURAL WORKS

3.1 CARPENTRY & JOINERY

- includes all cabinetries works and accessories. The following spaces shall have the specified carpentry works (see general specifications for more details):

3.1.1. Ground Floor

- Kitchen Pantry Storage
- Walk-in Closets
- Study Room Cabinets
- Children's Play Area Storages

Second Floor

- Non-Food Storage
- Female's Bedroom
- Male's Bedroom
- Lactation Room
- Infant's Bedroom
- Prayer Room
- Walk-in Closet
- Isolation Room



Third Floor

- Storage Rooms
- Bedroom
- Kitchen & Pantry

Roof Deck

- Laundry Area
- Bedroom

3.2 FLOOR FINISHES

- includes all materials for floor finishes including tile works (see plans and/or general specifications for more details):

3.2.1. Ground Floor

- Natural Stone Finish Homogenous Non-skid Ceramic Tiles (600mm x 600mm)
- Light Gray Colored Office Carpet
- Gray Non-Skid Homogenous Ceramic Bathroom Tiles (600mm x 600mm)
- Rubberized Vinyl Tiles for Play Areas
- White Colored Homogenous Porcelain Tiles (600mmx600mm)
- Gray Colored Homogenous Porcelain Tiles (600mmx600mm)
- Wood Finish Homogenous Non-skid Porcelain Bedroom Tiles (200mmx1200mm)
- Polished Concrete Flooring
- Brown Stone Homogenous Non-skid Porcelain Tiles (600mmx600mm)
- White Stone Homogenous Non-skid Ceramic Stair Tiles (600mmx600mm)

Second Floor

- Natural Stone Finish Homogenous Non-skid Ceramic Tiles (600mm x 600mm)
- Light Gray Colored Office Carpet
- Gray Non-Skid Homogenous Ceramic Bathroom Tiles (600mm x 600mm)
- Rubberized Vinyl Tiles for Play Areas
- White Colored Homogenous Porcelain Tiles (600mmx600mm)
- Gray Colored Homogenous Porcelain Tiles (600mmx600mm)
- Wood Finish Homogenous Non-skid Porcelain Bedroom Tiles (200mmx1200mm)
- Brown Stone Homogenous Non-skid Porcelain Tiles (600mmx600mm)
- White Stone Homogenous Non-skid Ceramic Stair Tiles (600mmx600mm)

Third Floor

- Natural Stone Finish Homogenous Non-skid Ceramic Tiles (600mm x 600mm)
- Light Gray Colored Office Carpet
- Gray Non-Skid Homogenous Ceramic Bathroom Tiles (600mm x 600mm)
- -White Colored Homogenous Porcelain Tiles (600mmx600mm)
- Gray Colored Homogenous Porcelain Tiles (600mmx600mm)
- Wood Finish Homogenous Non-skid Porcelain Bedroom Tiles (200mmx1200mm)
- Polished Concrete Flooring
- Brown Stone Homogenous Porcelain Tiles (600mmx600mm) Non-Skid Type
- White Stone Homogenous Non-skid Ceramic Stair Tiles (600mmx600mm)

Roof Deck

- White Stone Homogenous Non-skid Ceramic Stair Tiles (600mmx600mm)
- Polished Concrete Flooring
- Natural Stone Finish Homogenous Non-skid Ceramic Tiles (600mm x 600mm)



3.3 WALL FINISHES

- includes all other materials for all wall finishes (see plans and/or general specifications for more details):

3.3.1. Tile Works

Wall Cladding

Glass Wall Installation

Padded Walls

Acoustic-Treated Walls

Gypsum Board Drywall

3.4 CEILING FINISHES

- includes all other materials for all ceiling finishes (see plans and/or general specifications for more details):

3.4.1. Ground Floor

- Fire-Rated Gypsum Board Ceiling
- Suspended Office Acoustic Ceiling Tiles
- Painting Works

Second Floor

- Fire-Rated Gypsum Board Ceiling
- Suspended Office Acoustic Ceiling Tiles
- Painting Works

Third Floor

- Fire-Rated Gypsum Board Ceiling
- Suspended Office Acoustic Ceiling Tiles
- Floating Screen Ceiling
- Wood Planks Decorative Ceiling
- Painting Works

3.5 PAINTING WORKS

- includes all other materials for painting works (see plans and/or general specifications for more details):

3.5.1. Ground Floor Interior

Second Floor Interior Third Floor Interior

Roof Deck Walls

3.6 STEEL WORKS

- includes all other materials for steel works (see plans and/or general specifications for more details):
 - 3.6.1. Stair Railings (Tubular Steel, Flat bar Railing and Wooden Top rails)
 Fire Exit Railings (Tubular Steel, Flat bar Railing and Tubular Top rails)

3.7 MASONRY WORKS

- includes all other materials for masonry works (see plans and/or general specifications for more details):

3.7.1. Second Floor Interior



Third Floor Interior Rectification of existing walls

3.8 DOORS AND WINDOWS

- includes all other materials for doors and windows with complete accessories (see plans and general specifications for more details):

3.8.1. DOORS:

WINDOWS:

D1A, Main Door A W01. Fixed Glass Window D1B. Main Door B W02, Sliding Glass Window D2, Dining Glass Door W03, Sliding Glass Window D3, Kitchen Half Lite Door W04, Sliding Glass Window D4A, Half Lite Door, LH Swing W05, Awning w/ Fixed Glass Window D4B, Half Lite Door, RH Swing W06, Awning Glass Window D5A, Observation Door W07, Sliding and Awning Glass Window D5B. Observation Door W08, Fixed Corner Glass Window D5C. Bedroom Door, RH Swing W09, Awning w/ Fixed Glass Window D5D, Bedroom Door, LH Swing W10, Fixed Corner Glass Window D6, PWD Bathroom Door W11, Fixed Corner Glass Window D7A, Bathroom Door W12, Awning Glass Window D7B, Bathroom Door, LH Swing W13, Sliding Glass Window D7C, Bathroom Door, RH Swing W14, Awning Glass Window D8. Kitchen Pantry Door W15, Sliding Glass Window D9A, Fire Exit Door, RH Swing W16. Fixed Glass Window D9B. Fire Exit Door, LH Swing W17, Sliding w/ Fixed Glass Window D10A, Office Glass Door, RH Swing W18, Awning w/ Fixed Glass Window D10B, Office Glass Door, LH Swing W19, Sliding Glass Window D11A, Panel Door W20, Awning Glass Window D11B. Panel Door W21,Wooden Window Frame(Open D12, Padded Door Through) D13A, Storage Door, RH Swing W22, Awning Glass Window D13B, Storage Door, LH Swing W23, Fixed Glass Window D14, Sliding Door W24, Fixed Glass Window D15A, Conference Room Door, LH Swing W25, Fixed Glass Window

3.9 EXTERIOR FINISHES

D16, Access Door, RH Swing

- includes all other materials for exterior finishes (see plans and/or general specifications for more details):

3.9.1.

Horizontal Exterior Wood Cladding Decorative Stone Panel Cladding Vertical Exterior Wood Cladding **Light Gray Paint**

D15B, Conference Room Door, RH Swing

Dark Gray Paint

White Paint

Window

Black Paint for Exterior Window Framing

W26, Fixed One Way Acrylic Observation

Brown Paint

Wood Finish Exterior Ceiling Soffit



3.10 ROOFING WORKS

- includes all other materials for roofing works (see plans and/or general specifications for more details):
 - **3.10.1.** Installation of Parapet Walls

 Replacement, Addition and Improvement of Roofing

3.11 SPECIALIZED ITEMS

- includes all other materials for Fabrication, Supply and Installation of DSWD Logo signages and flagpole with flag (see plans and/or general specifications for more details):
 - 3.11.1. Fabrication, Supply and Installation of 2 sets DSWD Logo signages
 - 2 Sets Flag poles (Includes Reinforced Concrete Pedestal, Steel Pole, Pulley, Halyard, Cleat, Philippine Flag, complete accessories)
 - Flagpole Length (exposed height): 25'
 - Flag size: 4'x6'
 - Diameter: Base=6", Top=3.5"

4. MECHANICAL WORKS

Fire Detection Alarm System and Fire Protection System/ Fire Hose Reel System

- includes the Design, Supply, Delivery, Installation and Commissioning of Fire Detection Alarm System and Fire Protection System including Inspection, Testing & Maintenance/ Preventive Maintenance for 1 year) (see general specifications for more details):

4.1. Fire Detection and Alarm System (FDAS):

- FDAS components
- FDAS Conduits and Pipes
- Fire Alarm Control Panel
- Optical Smoke Detector
- Heat Detector
- Detector Bases
- Manual Pull Station/Call Point
- Fire Alarm Bell
- FDAS Cables and Wires
- Complete electrical connections

4.2. Fire Protection System/Fire Hose Reel System:

- Firehose Cabinets
- Complete Pipings
- Fire Pump and Jockey Pump
- Fire Extinguishers
- Sprinkler Heads

4.3. Testing & Maintenance/ Preventive Maintenance for 1 year

4.4. Design, Supply, Delivery, Installation of Stainless steel overhead water tank

4.5. Elevator System

- see plans and/or general specifications for more details. Includes the Supply, Installation, Testing and Commissioning of Passenger Elevator with complete electrical



connections. Passenger elevator w/ 400kgs minimum. Capacity, 3 stops includes Testing & Maintenance/ Preventive Maintenance for 1 year.

5. ELECTRICAL WORKS

- includes Design, Supply, Delivery, Installation and Testing & Maintenance of electrical system of the building and shall be three phase power.

5.1 Wires and Cables

5.2 Conduits

5.3 Lighting Fixtures and Switches

- 30 sets High Quality Emergency Lights
 - Automatic switched on when power outage. Overcharge and over-discharge protection circuit
 - Battery -packed lighting device
 - Can Rotate UP or DOWN, Twin Head
 - Commercial Use
- 14 sets Luminous Exit Signs
 - Automatic switched on when power outage. Battery -packed lighting device
 - Dimension: 355 x 25 x 145mm min.
- One Gang Switches
- Two Gang Switches
- Three Gang Switches
- 76 sets Troffer Lights
 - 2 x 20W / 2 x 18W Recessed / Flush Type Aluminum Reflector 60cm x 60cm / 24 x 24 inches / 600 mm x 600 mm
 - Daylight
- 56 sets Drop Lights (decorative)
 - -Warm lighting
- 32 sets Valance Lights (decorative)
 - Bar Counter Drop Light, Long Strip Pendant Lamp
 - Warm Light
- 281 sets Pin Lights (6W)
 - Round
 - White
- 95 sets Pin Lights (18W)
 - Round
 - White
- 23 sets Surface Mounted Downlights
 - 9" Beehive Housing, Recessed, IP40, with 18watts LED Bulb
 - Black Housing
 - -Warm Light
- 82 sets Directional Downlights
 - Die-cast Aluminum
 - With 6W LED Light
 - Black Housing
- 4 sets Track Lights
- Exhaust Fans



5.4 Device, Plates, and Utility

- Convenience Outlets
- Utility Boxes
- Junction Boxes
- Pull Boxes
- Service Poles

5.5 Panel Boards

- At least NEMA 1 Class
- Provide proper name-tagging in Dymo Tape
- Circuit Breakers should be bolt-on type, 3-phase

5.6 Generator Set (Backup power system)

- Supply, Delivery, Installation and Commissioning of Generator Set including Inspection, Testing & Maintenance/ Preventive Maintenance for 1 year
 - 175 KVA, 3 Phase, 230 Volts, 60 Hz Diesel operated with ATS and Accessories and Complete Electrical Connections
 - Main Distribution Panel with breakers
 - Automatic Transfer Switch

5.7 Auxiliary System

- Design, Supply, Delivery, Installation and Commissioning of Telephone System
- 8 sets high quality Telephones with complete system
- -Telephone System
- -Public Address: The voice alarm system shall be the integrated solution for BGM (Background Music) and EVAC (Emergency Voice Alarm). The voice alarm system shall be designed for public address and emergency evacuation. Communication System shall provide clear announcements during public addressing and one-way voice communication during and emergency and can provide BGM where required. Consider using approved brand, with Integrated Security. The system shall be capable of fulfilling the following requirements:
 - i. Clear, un-distorted announcements to selected areas during public addressing;
 - ii. Clear, un-distorted paging to all zones; either individually or collectively. Selection of groups of zones shall be programmable from time to time; and
 - iii. Background music to selected areas when the other functions are not selected.

5.8 Network Cabling System

- Supply, Delivery, Installation and Commissioning of Data System Includes internet connections, LAN connection to computers, Wi-Fi connections, Routers, and complete accessories.
- Structured Cabling System with Integrated Data Cabinet
- The bidder must conduct ocular site inspection for proper measurement and deployment of proposed equipment
- The project is to establish a 40 nodes Structured Cabling System with Integrated Data Cabinet



5.9 CCTV System

- Includes high quality CCTV cameras (30 units), Network Video Recorder, Hard Drives, Grounding System, Cabinets, Cables, Wiring Accessories, Smart Android TVs (4 units 50" min.), and complete accessories (Supply, Delivery, Installation and Commissioning)
- Supply, Installation, Integration, Testing and Commissioning of CCTV Camera (Security) System
 - 2units 4 TB Western Digital AV
 - 2units power adapter: 18 CH (30 ampere) PSU
 - Camera Features (2 units):
 - 3.0 MP
 - IR distance 20m
 - true day/night
 - OSD menu, DNR, smart IR
 - EXIR technology
 - IP66 weather proof
 - TVR Features (2 units):
 - 8CH-MP up to 5MP
 - H.264+ & Dual-stream video compression
 - 4 in 1 support HD-TV/analog/AHD/IP camera
 - full channel @ 5MP resolution non real-time recording- EXIR technology
 - HDMI output at up to 4K while VGA output at up to 1920x1080P resolution
 - long transmission distance over coax cab
 - Support up to 8ch synchronous playback
 - two-way Audio: 1-ch, RCA (2.0 Vp-p, 1K) (using audio input)
 - Interface Type: 1 SATA
 - Capacity: Up to 8 TB capacity for each disk
 - Dimensions: 315 x 242 x 45 mm
 - 12.4 x 9.5 x 1.8 inch
 - weight: \leq 1.5 kg (3.3lb)

5.10 Public Address System

- Includes Supply, Delivery and Installation of high quality Built-in speakers (100 units) including complete wiring connections and control system including amplifier

PA System Processor

- -May be a single or multiple equipment
- With Ethernet port for transmission of audio and control signals.
- Rack-Mounted

PA System Network Switch

- Rack Mounted

Power Amplifier (the number of amplifiers, channels, power rating, etc. shall be determined based on the "Amplifier Load Schedule Section designed by the contractor).

- Network Amplifier Type
- Rack Mounted
- With Uninterruptible Power Supply that is able to provide back-up power for at least five (5) minutes (back-up time shall be tested prior to project acceptance; it is the responsibility of the CONTRACTOR to provide additional units in case the required back-up time is not met).
- All amplifiers shall belong to the same brand and model line

Paging Microphone

- Push to Talk Button



- The paging microphone shall belong to the same brand and shall be compatible with the offered PA System processor

Wall/Ceiling Mounted Speaker

- Rated Power: 10 Watts (minimum)
- Minimum Woofer Diameter: 4 inches (minimum)
- Selectable wattage with minimum of 3 tapping points
- Speaker Type: Two (2) Way or Full-Range
- Color: Depends on the location

Conduits, wires, fittings and connectors (these shall be checked during project implementation, Contractor shall submit actual samples for approval prior to installation)

- Junction Boxes, Locknut, Bushing, Coupling, Full Threaded Rod, Conduit Clamp, Riser, Hangers and Accessories shall be of approved type.
- Equipment Rack
- With enough number of power outlets to supply all the equipment inside the rack.
- Rack height shall depend on the number of equipment to be installed.
- With service light installed at the back of the rack.
- Flexibility The system shall be configurable to changes deemed necessary

5.11 Three Phase Power Connection

- Includes Supply, Delivery, Installation and Commissioning of Three-Phase Power Supply Connection with complete accessories
- -includes processing of three phase power supply in coordination with the Benguet Electric Cooperative (BENECO)
 - 3 pcs. Transformers
 - Protective Devices
 - Lightning Arresters
 - Fuse Cut-Outs
 - Fuse Links
 - Line Hardware
 - Connector Stirrups
 - Conductor Bare Wires
 - Clamp Hot Lines
 - Metering Requirements
 - Connector Compressions
 - CT
 - CT Box
 - Electrical Tapes
 - Meter Box, 3 Phase kwhm
 - RSC Pipes
 - Rubber Tapes
 - Straight Connectors
 - Test Blocks
 - Assorted Wires
 - KWH Meter
 - Multi function electronic KWHM
 - Supply, Delivery, Installation of Power Cables complete with accessories and connections
 - Design and construction of Transformer Pad
 - Rectifications of existing Electrical Works including replacement of damaged electrical wirings and materials

5.12 Others

- Rectifications of existing Electrical Works including replacement of damaged electrical wirings and materials



6. SANITARY/PLUMBING WORKS

- includes Design, Supply, Delivery, Installation and Testing (Testing and adjustments, Hydrostatic Pressure Test) of Sanitary/Plumbing works

6.1 Cold Water lines

- 25mm PPR Pipe
- 20mm PPR Pipe
- 50mm PPR Pipe
- Fittings, elbows, tees, couplings adapter, unions, reducers, flanges
- 25mm Brass Gate Valve
- 20mm Brass Hose Bib
- Pipe Hangers, Support and Sway Braces
- Testing and adjustments, Hydrostatic Pressure Test
- Stainless Steel Gooseneck Faucet with lever type handle
- Stainless Steel Overhead Cold Water Tank, 15 drums
- 1"x1" Water Pump, 2 HP

6.2 Sewer, Waste and Vent Pipes

- 50mm PVC Pipe
- 100mm PVC Pipe
- 150mm PVC Pipe
- Fittings, elbows, tees, couplings adapter, unions, reducers, flanges
- Stainless Floor Drain
- 50mm Floor/Ground PVC Cleanouts
- 100mm Floor/Ground PVC Cleanout
- 150mm Floor/Ground PVC Cleanout
- Pipe Hangers, Support and Sway Braces
- Testing and adjustments, Hydrostatic Pressure Test

6.3 Fixtures

- Water Closet w/ complete accessories
- Under Counter Lavatory
- Stainless steel shower set (head, valve, & faucet)
- Water Heater
- Stainless steel grease trap
- Stainless Steel Kitchen Sink w/ stainless steel bottle trap
- Ceramic Urinal
- Tissue Holder
- Ceramic Soap Holder
- Stainless Steel Bidet
- Valves, flexible hose, and fittings
- Stainless Steel Grab Bars
- Hand Dryer



7. CHILDREN'S PLAYGROUND

- includes Supply, Delivery and Installation of Playground Equipment

7.1 Playground Equipment

- Kids Seesaw, outdoor
 - Resistant to sunlight and temperature changes
 - Min. dimensions: 55.75 x 19.5 x 20.75 inches
 - durable weather-resistant metal with rubber-padded rockers, comfy seats and sturdy handlebars
 - Can carry up to 200kgs
 - Suitable for children from 3 years old
 - Ergonomically shaped seats with non-slip handles
- Kids Slide, outdoor
 - Min. Dimensions LxWxH 137 x 46 x 91.5 Centimeters
 - Made of durable and non-toxic PE material
 - Suitable for children from 3 years old
- Kids Monkey Bar, outdoor
 - Steel Tube Material, durable
 - 3124mm*1162mm*2285mm min. dimensions
- Kids Double Swing, outdoor
 - Complete swing 280x140x179 cm made of stainless steel and resistant PVC or equivalent
 - Seesaw min. dimensions 280x140x179 cm for 2 children
 - Suitable for children from 3 years old

6.2 Sand Bedding

- 6" Thick Sand Bedding, Play Sand
- Concrete Enclosure for Sand Bedding w/ paddings

8. PUMP ROOM & CONCRETE TANK

- construction of pump room and concrete tank for fire protection system (see plans and/or general specifications for more details):
- 8.1 Civil Works
- 8.2 Architectural Works
- 8.3 Plumbing Works
- 8.4 Electrical Works

9. GENERATOR SET ROOM

- construction of generator set room (see plans and/or general specifications for more details):
- 8.1 Civil Works
- 8.2 Steel Works
- 8.3 Tinsmithry
- 8.4 Architectural Works



10. CONSTRUCTION SAFETY & HEALTH

- includes acquisition of DOLE approved CSHP
- see general specifications for more details
- provide at least 5 sets approved hard hats, safety shoes and reflectorized vests for the DSWD representatives